

seating

chairs, stools, sofas, tables and storage

SPECIFICATION GUIDE - MAR 2023

Portfolio Overview

Executive Seating



Enna - **15**

Task and Meeting Seating



i-sit - 17



i-sit Lite - 20



Mix - 22



Match - 26



Loop - **28**



Vida - **30**

Operator and Meeting Seating



Eden - **32**



Team Plus Mesh - 34



Team Plus Grande - 36



Team Plus - 38

Agile Seating



Breeze - 40



Tempo - 43



Infinity - 46



Ace - 48



Leola - 50



Salto - **53**

Portfolio Overview

Meeting Chairs



i-sit - **58**



Moda - **60**



Infinity - 62

Multi-Purpose Seating



Ace - **65**



Leola - 68



Zen - **73**



Multiply - 75



Vice Versa - 79



Focus - 82



Salto - **84**



Hampton - 93



Pablo - 95



Norden - 97



Form - 99



Bill - **101**



Ben - 103



Aura - 105



Latte - 107



Explorer - 109

Portfolio Overview

Stools



Ace - 111



Escape - **113**



Zen - 115



Multiply - 117



Vice Versa - 121



Focus - 124



Pablo - **126**



Vegas - 128



Ritz - **130**



Bill - **132**



Bob - **134**



Aura - 136



Perch - 138



Halo - **140**

Visitor and Lounge Seating



Elipsa - **142**



Cascara - 145



Myla - **150**



Luma - 153



Lusso - **155**



Escape - **157**

Portfolio Overview

Pods and Booths



Host One - 160



Host Two - 162



Retreat - 164



Georgia - 168

Soft Seating



Evo Plus High Back - 173



Evo Plus Medium Back - 179



Evo Plus - **185**



Ella - **191**



Hektor - **194**



Kouch - 196



Sofia - **198**



Nero - 200



Cushions - 202

Modular Seating



Pill - **204**



Segment - 206



Adaptiv - 208



Luca - 211

Portfolio Overview

	Page		Page
Elite Office Furniture	6	Stools	
Standards and Accreditations		Ace	
Services	8	Escape	113
Ergonomics	9	Zen ————————————————————————————————————	
The Designers		Multiply	
Finishes	11	• •	121
		Vice Versa	
Fabric Bandings	13	Focus	124
		Pablo	126
Executive Seating		Vegas	128
Enna ———————————————————————————————————	15	Ritz ————————————————————————————————————	130
		Bill ———————————————————————————————————	132
Task and Meeting Seating		Bob	134
i-sit	17	Aura —————	136
i-sit lite	20	Perch ————————————————————————————————————	138
Mix -	22	Halo —	140
Match ————————————————————————————————————		T Idio	1 10
	28	Visitor and Lounge Seating	
Loop			140
Vida	30	Elipsa	142
		Cascara	145
Operator and Meeting Seating		Myla	150
Eden ————————————————————————————————————	32	Luma	153
Team Plus Mesh	34	Lusso	155
Team Plus Grande	36	Escape	157
Team Plus	38		
		Pods and Booths	
Agile Seating		Host One	160
Breeze	40	Host Two	162
Tempo	43	Retreat	164
•			
Infinity	46	Georgia	168
Ace	48		
Leola	50	Soft Seating	
Salto	53	Evo Plus High Back	173
		Evo Plus Medium Back	179
Castor Options	56	Evo Plus	185
		Ella	191
Meeting Chairs		Hektor	194
i-sit	58	Kouch	196
Moda	60	Sofia	198
Infinity ————————————————————————————————————	62	Nero	200
" III IICy	02	Cushions	202
Multi Durnaga Saating		Custilions	202
Multi-Purpose Seating	6E	Mandadan Onations	
Ace ————————————————————————————————————	65	Modular Seating	00.4
Leola	68	Pill	204
Zen	73	Segment	206
Multiply	75	Adaptiv	208
Vice Versa	79	Luca	211
Focus	82		
Salto	84	Conference / Meeting Tables	213
Hampton ————————————————————————————————————	93	Benches	226
Pablo	95	Accessories	239
Norden	97	Cubeform	
Form —	99	Floor Standing Screens	266
Bill Ban	101	Modular Tables	273
Ben -	103	Meeting	282
Aura	105	Bar ————————————————————————————————————	286
Latte	107	Coffee	288
Explorer	109		
		Technical Information	298
		Technical Information	290
		Terms and Conditions	323

Elite Office Furniture

Contact Information and Our Introduction



Head Office, Showroom and Factory

Elite Road Goole East Yorkshire DN14 8BF

t: +44 (0)1405 746000

email: sales@elite-furniture.co.uk www.elite-furniture.co.uk



London Office and Showroom

81-87 St John Street Clerkenwell London EC1M 4NQ

t: +44 (0)20 7490 4909

email: londonshowroom@elite-furniture.co.uk

Proudly Manufactured in Great Britain



Our History

In 1986, Elite Office Furniture began production in Howden, East Yorkshire. Two years later production moved to larger premises in Goole, East Yorkshire with a workforce of 12.

The business has seen progressive growth over the last 37 years, now standing as a multi-million-pound business, occupying 244,254 sq ft of manufacturing space and employing 150 people.

Our people are at the heart of everything we do, with the current workforce still bearing the original staff and factory operatives that started with the company all them years ago.

Our Future

Strategic decisions being made now are pathing the way for further success at Elite.

Our new manufacturing facility sustains future production and allows us to develop within the industry, not only as a major competitor, but one with strong credentials to minimising the effect of manufacturing on the environment.

Because of our investment, we believe the future at Elite going to be exciting, a journey we want you to be a part of.

Standards

Furniture, Acoustic Screen, Dividing Screen and Seating Accreditations























Furniture Accreditations

BS EN 527-1:2011

Office furniture desking dimensions.

BS EN 527-2:2002

Office furniture desking mechanical safety requirements.

BS EN 527-3:2003

Office furniture desking strength and stability.

BS EN ISO 9241-5:1999

Ergonomics of VDU/TFT screen usage within offices.

BS 4875-7:2006

Strength and stability of shelving. Test level 4 (shelves only).

BS 6396:2008 + A1:2015

Office furniture desking electrical systems.

BS EN 13722:2004

Gloss/reflective level testing on furniture surfaces.

BS EN 14073-2:2004

Strength and rigidity testing of storage furniture part 2.

BS EN 14073-3:2004

Strength and rigidity testing of storage furniture part 3.

BS EN 14074:2004

Endurance and stability testing of storage furniture.

BS FN 15372:2008 level 2

Standard and folding tables structurally suitable and stable for general contract use.

BS EN 14323:2004

Dual Board resistance to scratching, cracking and staining.

Acoustic Screen Accreditations

BS EN ISO 354:2003

Measurement of sound absorption in a reverberation room.

ISO 11654:1997

Sound absorbers for use in buildings - Rating of sound absorption.

ISO 9613-2:1996

Attenuation of sound during propagation outdoors.

ISO 9613-1:1993

Calculation of the absorption of sound by the atmosphere.

BS EN 12667:2001

Thermal Conductivity / Resistance Performance.

BS EN 13501-1:2007 +A1:2009

Fire Classification Of Construction Products Building Elements.

BS EN 13823:2010 + A1:2014

Reaction to Fire Tests. Thermal attack by single burning item.

BS EN ISO 11925-2:2010

Reaction to Fire Tests. Ignitability of building products subjected to direct impregnation of flame - part 2 Single-flame source test.

Dividing Screen Accreditations

BS 476-7:1987

Flammability test for Screens (Class 2).

BS EN 1023-1:1997

Office furniture screens, dimensions.

BS EN 1023-2:2000

Office furniture screens, mechanical safety requirements.

BS EN 1023-3:2000

Office furniture screens, test methods.

Seating Accreditations

BS EN 1022:2005

Seating, determination of stability.

BS EN 1335-1 + BS EN 1335-2 + BS EN 1335-3 Office work chairs safety test methods.

BS EN 1728:2012 + AC:2013

Seat and Back Static Load Test and Durability. Front and Back Fatigue Test and Impact Test.

BS EN 5459-2: 2000+A2:2008

Office seating for use by person weighing up to 150kg and for use up-to 24 hours a day.

BS EN 13761:2002

Visitor Chairs - Dimensions and Safety Requirements.

BS EN 15373:2007 level 2

Seating strength, durability and safety. Requirements for non-domestic seating.

BS EN 16139:2013

4 Legged and cantilever seating, strength, durability and safety requirements.

BS EN 10025:1993

Specification for hot rolled products of non-alloy structural steels and their technical delivery conditions.

Applicable to all chrome plated parts.

ANSI/BIFMA X5.1-2011

International testing certificate for office chairs. Sections:05,11.3,13,14 and 15.

TUV Eco-Circle 2008

Tested for recyclable content, harmful substances, energy saving and ergonomic design.

NEOCON

Silver Award Winner 2013 Chicago, USA.

Services

Design Services and Chair in a Box


Design Services

At the heart of Elite lies our design and marketing department that over twenty years has grown from one to seven members. The workplace is continuously evolving, with new concepts and studies shaping the way we design the environment. Our most effective way of maintaining focus on current workplace trends is through attendance at trade shows and exhibitions where we have the opportunity to meet designers and industry influencers who are selected as key-speakers, often covering pressing industry topics.

The design team delivers a breadth of varied services from 2D spacial planning to realistic 3D computer generated visuals. Whether space permits large volumes of staffing or space is an issue, the team will offer successful and practical solutions that take advantage of the available space.

Each project is carefully analysed to achieve the very best layout and conformability to your requirements, complying to current health and safety laws and guidelines. 3D design is now a well-established practice in office design and provides the best method of illustrating office layout designs. We are working to industry standard BIM level 2, that involves developing building information in a collaborative 3D environment with data attached.

For your convenience, all available CAD and Revit Blocks, Product Thumbnails and Assembly Instructions are available at: https://www.elite-furniture.co.uk/project/downloads/











Chair in a Box

Elite offer two different 'boxed' seating delivery options. Delivery cost is dependant on the option you choose, please see below the two options that are available including the code required for when placing your order. For compatibility, please refer to the bottom of each product page.

Option 1: Elite Delivery

Chairs boxed at the factory and delivered using the standard Elite transport method to your nominated address.

Delivery based on weekday multi drop vehicles / untimed delivery.

When ordering please suffix the chair code with /BOX1.

Option 2: Courier Delivery

Chairs boxed and shipped using a courier service to your requested UK mainland address. In these instances where speed and convenience is of the essence, chairs can be dispatched within 24 hours post manufacture. No guarantee can be made regarding the exact time of delivery. 9am - 5pm is standard.

Chairs delivered by courier are dispatched in a box 1000mm high (maximum). Please expect some models to be delivered in KD format in order to comply with the couriers tolerance height for shipping. In these instances it may be the case that minimal assembly is required on arrival.

Delivery time is 24-48 hours upon collection by the courier.

When ordering please suffix the chair code with /BOX2.





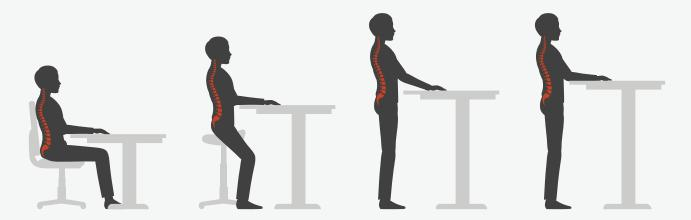
Ergonomics

Overview and Guidelines

Ergonomics Overview

Ergonomics is an applied science that aims to understand people physically and psychologically, in order to design and arrange products, environments and processes for human interaction in the most safe and efficient ways.

Sitting with the correct posture is crucial for maintaining good health, allowing bones and joints to align, decreasing the abnormal wearing of joints that could cause joint pain or even degenerative arthritis. It also reduces stress on the ligaments holding spinal joints together, minimizing the likelihood of injury. There are increasing reports of musculoskeletal disorders caused by poor workstation set ups, poor posture, repetitive movements, intensive work and infrequent breaks.



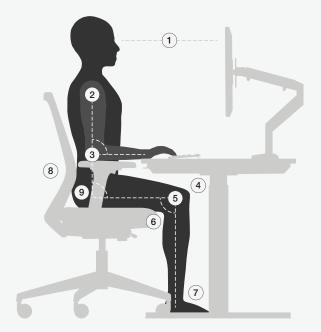
A good posture allows muscles to work more efficiently, allowing the body to use less energy and therefore, preventing muscle fatigue. It helps prevent muscle strain, overuse disorders and even back and muscular pain. Taking care of your posture will maximise comfort, safety and performance, allowing you to focus on what's important.

Chairs that have given consideration for ergonomics have a multitude of advantages. As well as correctly supporting the users posture, they provide supreme comfort with headrests, preventing neck problems and the inclusion of a cushioned seat pad as opposed to a hard seat reduces the pressure on the hips.

The diagram below illustrates the recommended natural posture, demonstrating less stress on the body, reducing the chances of harm and injury to the individual. The ergonomic chair ensures appropriate alignment of the body including the eyes, head, neck, shoulders, arms, back, knees and feet all in relation to the desk and computer screen.

Posture Guidelines

- Maintain a distance between eyes and screen of 500mm to 700mm.
- (2) Keep your shoulders relaxed and not raised.
- (3) Keep your forearms horizontal and elbows bent at an angle slightly in excess of 90°.
- 4 Maintain a distance between knees and desk of 80 to 100mm.
- 5 Avoid pressure to the area behind the knees.
- (6) Keep your legs bent at an angle of between 90° to 120°.
- (7) Keep your feet resting on the floor.
- (8) Let the backrest support your back.
- 9 Sit firmly against the back with a small gap between the front of the seat pad and the back of your knees.





Zoran Jedrejčić Ritz



Ralf Umland i-sit



Claudio Bellini Loop and Ace



Norbert Geelen Breeze




Massimo Costaglia and Giulio Mazzanti Tempo



Alberto Basaglia and Natalia Rota Nodari Vice Versa



Jeremiah Ferrarese and Paolo Scagnellato Salto



Paolo Lucidi and Luca Pevere Zen

Standard Dual Board MFC Finishes

- The 10 finishes below are our standard 25mm and 18mm MFC finishes.
- An MFC finish needs to be specified when ordering an MFC product.



Autumn Cherry

















Grey Nebraska Oak Laurentii Wenge

Standard Nanotech Finishes

- The finish below is our Nanotech finish and is subject to a 3 week lead time.
- Undercut edging detail option available.
- Contact Customer Services for specification, prices and lead time.



Black Matt MDF

Standard Contrasting Edging Options for White Dual Board MFC and Nanotech Finishes

- The 3 finishes below are standard edging options for 25mm White Dual Board MFC and Nanotech finishes only.
- Colourmatched edging will be applied if an edging finish has not been specified when ordering an MFC or Nanotech product.
- On White Dual Board MFC products, Add surcharge retail per top for Black or Laurentii Wenge edging and add surcharge retail per top for Plywood Effect edging.



Black with White Add surcharge per top



Laurentii Wenge with White Add surcharge per top



Plywood Effect with White Add surcharge per top

Standard Veneer Finishes

- The 2 finishes below are our standard 25mm and 18mm Veneer finishes.
- Elite cannot guarantee continuity in the appearance of veneer panels.
- Elite process pre-veneered boards that cannot be book or colour matched.





Walnut

Solid Wood Finishes

- The finish below is a non-standard 32mm Solid Wood finish that can be specified on Alto, Harmony and Loco Benches only.
- Finish supplied with square edging only.



 This material is natural and it's appearance will vary including grain patterns and burring / knots in the surface. • Subject to a 3 week lead time, see individual product

Oak (32mm)

Wooden Frame Finishes

- One of the 2 finishes (top) below are available as standard on ranges where wooden frames are specified, see individual product pages for specification and pricing.
- The 5 finishes (bottom) below are available on ranges where wooden frames are specified, see individual product pages for specification and pricing.
- Due to the staining process and the use of natural materials, no guarantee can be given to the final appearance and continuity when staining timber products.
- · See individual product pages for specification and pricing.





Beech









Stained Walnut

Standard Metalwork Finishes

• The 3 finishes below are our standard Metalwork finishes.







Elite Silver RAL 9006

Black Graphite RAL 9004

White **RAL 9003**

Item Specific Metalwork Finishes

- The 9 finishes below are non-standard Metalwork finishes which can be specified where indicated.
 Add specified price or add 15% to retail price for Chrome Effect finish and 5% to retail price for Raw and Black finish.
- Add specified price or add 12% to retail price for Blue, Coral, Green, Light Grey, Teal and Yellow finishes and is subject to a two week lead time.
- · See individual product pages for further specification and pricing.



Chrome Effect Add surcharge on non-Seating Products



Raw Add surcharge on non-Seating Products



Black RAL 9005 Add surcharge



RAL 5001 Add surcharge on non-Seating Products



RAL 2001 Add surcharge on non-Seating Products



Green RAL 6016 Add surcharge on non-Seating Products



Light Grey **RAL** 7038 Add surcharge on non-Seating Products



RAL 5018 Add surcharge on non-Seating Products



Yellow RAL 1021 Add surcharge on non-Seating Products

Finishes

Fabric Bandings Groups 1-4

Group 1

Abbotsford Classic 💭 (£+) (Plain & Herringbone) Agua Chea (£+) Agua Task (£+) Camira Advantage 💭 Camira Citadel Camira Era Camira Gravity Camira Manhattan Camira Phoenix Camira Rivet Camira Xtreme Gabriel Chilli Gabriel Fighter Gabriel Noma Gabriel Tonal Inloom Alba Inloom Bondai Inloom Radio Panaz Alba (£+) Panaz Highland 💭 🖭 Panaz Marna (£+) Panaz Noble (£+) Chieftain Just Colour (Vinyl) (£+) Chieftain Just Patterns (Vinyl) (£+) Chieftain Trimcell Classic (Vinyl) 2 (£+) Panaz Cadet (All) (Vinyl) (£+) Spradling Mardi Gras (Vinyl) 2+

Yarwood Dollaro (Vinyl) 2+

Group 2

Agua Buro 💭 (£+) Agua Eden (£+) Agua Lavoro (£+) Agua Libra 💭 (£+) Agua Linetta (£+) Camira Aspect Camira Chateau Camira Main Line Plus 💭 Camira Quest Camira Replay 🦃 Camira Sprint Camira Urban 💭 Camira X2 Gabriel Atlantic Gabriel Blend Gabriel Cura Gabriel Cyber 🦃 Gabriel Go Check 💂 Gabriel Go Couture Gabriel Go Uni Gabriel Medley 🦕 Gabriel Repetto Gabriel Step Gabriel Step Melange Inloom King Flex Inloom One Inloom Time Panaz Eve 📿 £+ Panaz Harvard (£+) Panaz Highland Stretch (Matte) Panaz Microvelle (£+) Panaz Montagu 💭 £+ Panaz Riva (£+)

Agua Entwine (Vinyl) (£+)

Agua Lunar (Vinyl) (£+)

Camira Manila (Vinyl)

Panaz Aston (Vinyl) \bigcirc $\textcircled{\pounds+}$ Panaz Brookland (Vinyl) \bigcirc $\textcircled{\pounds+}$

Panaz Vintage (Vinyl) (£+)

Spradling Tannery (Vinyl) (£+)

Spradling Valencia C5 (Vinyl) (£+)

Yarwood Churchill (Vinyl) (£+)

Panaz Morgan Pro (Vinyl) (£+)
Panaz Soft Touch Pro (Vinyl) (£+)

Camira Vita (Vinyl)

Agua Paint Pot (Vinyl) 💭 🖭

Chieftain Trimcell Legend (Vinyl) (£+)

Agua Fleck (Vinyl) (£+)

Group 3

Abbotsford Classic Melton (£+) Agua Kontor (£+) Agua Primeira 📿 🖭 Camira Halcyon (Cedar) Camira Main Line Flax 🗼 Camira Main Line Twist 💭 Camira Oceanic 💭 Camira Sumi 🦃 Camira Synergy 🥋 Gabriel Athlon Gabriel Connect Gabriel Contour Gabriel Felicity Gabriel Flex Gabriel Focus Gabriel Focus Melange Gabriel Grain 💭 Gabriel Just Gabriel Mica Gabriel Swing 💭 Inloom Jeans 💭 Inloom Jet Inloom Riva Inloom Roccia Panaz Allure (£+) Panaz Altair (£+) Panaz Coco (£+) Panaz Kilda (£+) Panaz Linear 💭 (£+) Panaz Luxe Performance Velvet (£+) Svensson Ally Svensson Easy Svensson Hello Svensson Macro Svensson Semi

Group 4

Agua Boucle (£+) Agua VerdEco (£+) Camira 24/7+ Camira 24/7 Flax Camira Aquarius Camira Blazer 💭 Camira Halcyon (Aspen and Blossom) Camira Hemp Camira Hi-Tech Camira Intervene (Plain and Texture) Camira Kyoto Camira Silk 🦃 Camira Track Chieftain Carousel (£+) Chieftain Ravel (£+) Gabriel Bond Gabriel Capture Gabriel Crisp 📡 Gabriel Europost 2 Gabriel Fame and Fame Hybrid Gabriel Breeze Fusion 💭 Gabriel Gaja Classic 🕋 Gabriel Harmony Gabriel Mood Gabriel Rondo S Gabriel Select Gabriel Tempt Inloom Milano Inloom Nautilus 💭 Inloom Sealife Agua Oregon Hyde (Vinyl) 2+ Chieftain Lionella (Vinyl) 2+

Chieftain Multistretch (Vinyl) (£+)

Yarwood Vintage (Vinyl) (£+)

Svensson Tone

Agua Taurus (Vinyl) & £+)
Chieftain Pasha (Vinyl) & £+)

Panaz Vyflex Plus (Vinyl) (£+)

Spradling Chronos (Vinyl) & £+

Spradling Silvertex C5 (Vinyl) & £+

Yarwood Colorado (Vinyl) 2 (£+)

Group 5 Group 6 Group 7 Leather Agua Cord 📿 🖭 Camira Craggan Flax Bute Elgin 📿 (£+) Crest Shelly (£+) Agua Pearl 📿 £+ Bute Identity: Kin and Clan (£+) Yarwood Style 🗼 (£+) Svensson Be On 🦃 Camira Regent Velvet Svensson Cody Bute Magic \$\infty\$\mathbb{\mathbb{E}+}\$ Bute Mercury 💭 🖭 Camira Yoredale Svensson Harper Chieftain Earthly (£+) Bute Strata: Mason and Mineral (£+) Svensson Heritage Gabriel CrissCross 🦠 Svensson Step Camira Revolution Gabriel Focus Royal Vescom Acton (£+) Camira Synergy Quilt (Channel, Chevron, Hourglass) Gabriel Luna 2 Vescom Harding \$\times \mathbb{L}+\$ Gabriel Comfort + Gabriel Passion Chieftain Protect 7 (Vinyl) (£+) Inloom Nabucco Gabriel Morph Kvadrat Clara 2 🔀 🖭 Inloom Corte Kvadrat Field 2 💭 🖭 Inloom Spazio Kvadrat Floyd \$\infty\$ (£+) Panaz Shelby (£+) Svensson Khaki Kvadrat Relate (£+) Svensson Node Kvadrat Remix 3 💭 🖭 Vescom Cres (£+) Kvadrat Steelcut Trio 3 📿 (£+) Vescom Samar 📿 (£+) Svensson Accessoire Camira Deca (Vinyl) Svensson Balance Svensson Club Svensson Debut Svensson Ink Svensson Kent Svensson Mingel Svensson Poppy

Vescom Bowen (£+) Vescom Burton (£+) Vescom Lindau (£+)

Recommended for our soft seating ranges



Surcharge Applicable (£+)

When multiple fabric band selections are specified, the unit price will reflect the highest band fabric requested.

^{*} Please note, when ordering less than 10 units in any Abbotsford, Agua, Bute, Chieftain, Spradling, Panaz or Yarwood fabric, the order will be subject to a surcharge.

^{*} Please note, when ordering less than 10 units in any Crest fabric, the order will be subject to a surcharge.

^{*} Please note, when ordering less than 15 units in any Kvadrat fabric, the order will be subject to a surcharge.

^{*} Please note, when ordering less than 15 units in any Vescom fabric, the order will be subject to a surcharge.

Enna

Executive Seating



Enna embodies a discreetly elegant and classical combination, that is suited to stylish and sophisticated environments. Refined and mature, Enna offers the perfect union of ribbed soft black leather and chrome. The range provides comfort and style in a high or medium back, with the option to select a cantilever base.



Enna

Task and Meeting Chairs

Task: Ribbed soft black leather upholstery - High or Medium Back - Chrome fixed height arms - Knee tilt mechanism - Body weight tension adjustment Seat height adjustment - 660mm polished aluminium five-star base - **50mm twin hard wheeled black castor with chrome hood as standard**

Cantilever: Ribbed soft black leather upholstery - Medium back - Chrome fixed height arms - Chrome cantilever frame - Protective glides



Five-Star Executive High Back Task Chair 660w x 665d x 1130h x 505sh

ENNHB



Five-Star Executive Medium Back Task Chair 660w x 660d x 945h x 505sh

ENN



Executive Medium Back Cantilever Chair 560w x 620d x 915h x 490sh

ENNC

Enna Options

Base Options for Executive Task Chairs

Glides, suffix .../G, add surcharge

Base Options



.../G

Accompanying Pages

i-sit

Task and Meeting Seating



The complete i-sit family is based on a modular principle that focuses on the use of a universal frame, avoiding the need for multiple components. The modular concept allows the entire product range to follow a clear design line offering users the ability to select a harmonious configuration to suit their needs. i-sit uniquely combines design and innovation in an affordable package making it perfect for all markets and organisations.





95.5% Recyclability

i-sit

Task Seating

Task: Designed by Ralf Umland - 24-hour chair - Upholstered or mesh back - Height adjustable back (8 positions) - Rapid back tension adjustment Lockable back angle (3 positions) - Depth adjustable lumbar support - Forward dynamic tilt (3° or 6° setting) - Ergonomic synchronous mechanism Seat height and 60mm sliding seat depth adjustment - CMHR moulded foam - 710mm black nylon five-star base as standard 60mm load controlled black castors as standard

Certifications: BS EN 5459-2:2000+A2:2008 - BS EN 16139:2013 - BS EN 1335-3:2009 - BS EN 15373:2007 Level 2 - BS EN 1022:2005



Five-Star Task Chair with Upholstered Seat and Back 710w x 710d x 1230h x 605sh



Five-Star Task Chair with Upholstered Seat and Mesh Back 710w x 710d x 1230h x 605sh







Upholstered Task Chair: Groups 1-7 and Leather	Group 1-7 and Leather
Mesh Back Task Chair: Groups 1-7 and Leather	Group 1-7 and Leather

i-sit Finishes

Task Base Finishes

Black Nylon (Standard) - Add surcharge for Polished Aluminium, suffix .../PB



i-sit Options

Headrest Options

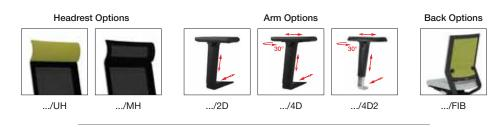
Upholstered Headrest, suffix .../UH, add surcharge Mesh Headrest, suffix .../MH, add surcharge

Arm Options

2D Arms (Height and Width), suffix .../2D, add £117
4D Arms (Height, Width, Pad Depth and 30° Rotation), suffix .../4D, add surcharge
4D2 Arms (Height, Width, Pad Depth and 30° Rotation), suffix .../4D2, add surcharge

Fabric Insert Back Options for Task Chair with Upholstered Back

For Group 1, suffix .../FIB1, add surcharge - For Group 2, suffix .../FIB2, add surcharge - For Group 3, suffix .../FIB3, add surcharge - For Group 4, suffix .../FIB4, add surcharge - For Group 7, suffix .../FIB7, add surcharge - For Group 7, suffix ..



Accompanying Pages

i-sit

Meeting Chairs

Meeting: Designed by Ralf Umland - All plastic components supplied in black - Upholstered or mesh back - CMHR moulded foam 22mm tubular black frame as standard - Protective feet - Stackable up to 5 chairs high

Certifications: BS EN 5459-2:2000+A2:2008 - BS EN 16139:2013 - BS EN 1335-3:2009 - BS EN 15373:2007 Level 2 - BS EN 1022:2005



Cantilever Chair with **Upholstered Seat and Back** 530w x 595d x 865h x 480sh







Four-Legged Chair with **Upholstered Seat and Back** 510w x 580d x 855h x 470sh

ISITL



Four-Legged Chair with Upholstered Seat and Mesh Back 510w x 580d x 855h x 470sh



ISITLM

ISITC



Group 1-7 and Leather

ISITCM

Mesh Back Meeting Chair: Groups 1-7 and Leather

Group 1-7 and Leather

i-sit Finishes

Cantilever Frame Finishes

For Black (Standard), Silver, suffix .../SCF, Black Graphite, suffix .../BGCF - Add surcharge for Chrome, suffix .../CCF

.../SCF





Four-Legged Frame Finishes

For Black (Standard), Silver, suffix .../SLF, Black Graphite, suffix .../BGLF - Add surcharge for Chrome, suffix .../CLF

.../SLF



.../CLF

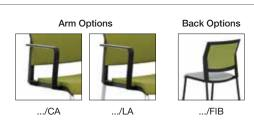
i-sit Options

Arm Options

Cantilever Fixed Arms, suffix .../CA, add surcharge Four-Legged Fixed Arms, suffix .../LA, add surcharge

Fabric Insert Back Options for Cantilever and Four-Legged Chairs with Upholstered Backs

For Group 1, suffix .../FIB1, add surcharge - For Group 2, suffix .../FIB2, add surcharge - For Group 3, suffix .../FIB3, add surcharge - For Group 4, suffix .../FIB4, add surcharge For Group 5, suffix .../FIB5, add surcharge - For Group 6, suffix .../FIB6, add surcharge - For Group 7, suffix .../FIB7, add surcharge - For Leather, suffix .../FIBL, add surcharge



Accompanying Pages

i-sit lite

Task Seating



As an extension of the i-sit family, i-sit lite shares many of the same innovative attributes. It maintains the modular concept and clean lines as well as the advanced mechanism, providing the ergonomic benefits of i-sit with a particular focus on functionality ensuring the core design principles of the range are not lost. Uniquely combining design, innovation and affordability this is a perfect choice for an array of markets and organisations.





95.5% Recyclability

i-sit lite

Task Seating

Task: 24-hour chair - Upholstered or mesh back - Ergonomic synchronous mechanism - Rapid back tension adjustment - Lockable back angle (3 positions) Seat height and 60mm sliding seat depth adjustment - CMHR moulded foam - **Black nylon five-star base as standard** - 60mm twin hard wheeled black castors

Certifications: BS EN 5459-2:2000+A2:2008 - BS EN 16139:2013 - BS EN 1335-3:2000 - BS EN 15373:2007 Level 2 - BS EN 1022:2005



Five-Star Task Chair with Upholstered Seat and Back 700w x 700d x 1160h x 590sh



Five-Star Task Chair with Upholstered Seat and Mesh Back 700w x 700d x 1160h x 590sh





ISITML

Upholstered Task Chair: Groups 1-7 and Leather	Group 1-7 and Leather
Mesh Back Task Chair: Groups 1-7 and Leather	Group 1-7 and Leather

i-sit lite Finishes

Task Base Finishes

Black Nylon (Standard) - Add surcharge for Polished Aluminium, suffix .../PBL



i-sit lite Options

Headrest Options

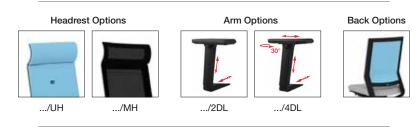
Upholstered Headrest, suffix .../UH, add surcharge Mesh Headrest, suffix .../MH, add surcharge

Arm Options

2DL Arms (Height and Width), suffix .../2DL, add surcharge 4DL Arms (Height, Width, Pad Depth and 30° Rotation), suffix .../4DL, add surcharge

Fabric Insert Back Options for Task Chair with Upholstered Back

For Group 1, suffix .../FIBL1, add surcharge - For Group 2, suffix .../FIBL2, add surcharge - For Group 3, suffix .../FIBL3, add surcharge - For Group 4, suffix .../FIBL4, add surcharge - For Group 7, suffix .../FIBL5, add surcharge - For Group 7, suffix .../F



Accompanying Pages

Mix

Task and Meeting Seating



The Mix task chair offers clean lines and simple aesthetics at the very heart of its design. A height adjustable, breathable mesh back and lumbar support delivers supreme comfort whilst the synchronised, self-weighing mechanism responds to the user's bodyweight and automatically adjusts the tension of the back tilt. All of this ensures optimal balance and posture for the user. With the choice of a white or black frame and a choice of 27 mesh finishes, it offers maximum personalisation. In summary, Mix is a superior, versatile and ergonomic task chair at an affordable price.



Task and Meeting Seating

Task and Draughtsman: Height adjustable mesh back and lumbar support - Black or White mesh finishes as standard - Anti-shock locking system (5 positions) Weight responsive self-adjusting synchronised mechanism - Seat height and sliding seat depth adjustment - CMHR moulded foam 710mm black nylon five-star base as standard - 60mm twin hard wheeled black castors on task chair - Chrome footring and black nylon glides on draughtsman chair

Cantilever: Height adjustable mesh back and lumbar support - CMHR moulded foam - 25mm black tubular cantilever frame as standard - Protective glides

Certifications: EN 1335-1:2000 AC:2002 - EN 1335-2:2009, clause 4.1 - EN 1335-3:2009 AC:2009



Five-Star Task Chair with Upholstered Seat, Mesh Back and **Black Plastic Shell**

710w x 710d x 1265h x 620sh



MIX/BM



MIX/WM



Five-Star Draughtsman Chair with Upholstered Seat, Mesh Back and **Black Plastic Shell**

740w x 740d x 1540h x 920sh



MIXD/BM Black Mesh





Cantilever Chair with Upholstered Seat, Mesh Back and **Black Plastic Shell**

720w x 680d x 1105h x 485sh



MIXC/BM



MIXC/WM



Mesh Back Chair: Groups 1-7 and Leather Group 1-7 and Leather

Mix Finishes

Mesh Finishes

Black, White - For alternative mesh colours see page 25 (minimum order of 25 chairs on a 6-8 week lead time)



White

Task and Draughtsman Base Finishes

Black Nylon (Standard) Add surcharge for Polished Aluminium, suffix .../PB



Cantilever Frame Finishes

For Black (Standard), Silver, suffix .../SF, Black Graphite, suffix .../BGF Add surcharge for Chrome, suffix .../CF







Mix Options

Headrest Options for Task and Draughtsman Chairs

Upholstered Headrest (Height and Angle Adjustment), suffix .../UH, add surcharge

Arm Options

2D Arms (Height and Width), suffix .../2D, add surcharge 4D Arms (Height, Width, Pad Depth and 30° Rotation), suffix .../4D, add surcharge

Contrasting Seat Side Panel Options

For Group 1, suffix .../CSP1, add surcharge - For Group 2, suffix .../CSP2, add surcharge - For Group 3, suffix .../CSP3, add surcharge - For Group 4, suffix .../CSP4, add surcharge For Group 5, suffix .../CSP5, add surcharge - For Group 6, suffix .../CSP6, add surcharge - For Group 7, suffix .../CSP7, add surcharge

Headrest Options



.../UH



.../2D

Arm Options



Fabric Selection Reference



When multiple fabric bands are specified, the unit price will reflect the highest fabric band requested

Accompanying Pages

Mix White

Task and Meeting Seating

Task and Draughtsman: Height adjustable mesh back and lumbar support - Black or White mesh finishes as standard - Anti-shock locking system (5 positions) Weight responsive self-adjusting synchronised mechanism - Seat height and sliding seat depth adjustment - CMHR moulded foam 710mm white nylon five-star base as standard - 60mm twin hard wheeled black castors on task chair - Chrome footring and black nylon glides on draughtsman chair

Cantilever: Height adjustable mesh back and lumbar support - CMHR moulded foam seat - 25mm white tubular cantilever frame as standard - Protective glides

Certifications: EN 1335-1:2000 AC:2002 - EN 1335-2:2009, clause 4.1 - EN 1335-3:2009 AC:2009



Five-Star Task Chair with Upholstered Seat, Mesh Back and White Plastic Shell 710w x 710d x 1265h x 620sh

MIXW/BM Black Mesh

MIXW/WM



Five-Star Draughtsman Chair with Upholstered Seat, Mesh Back and White Plastic Shell

740w x 740d x 1540h x 920sh



MIXDW/BM Black Mesh





Cantilever Chair with Upholstered Seat, Mesh Back and White Plastic Shell

720w x 680d x 1105h x 485sh



MIXCW/BM



MIXCW/WM



Mesh Back Chair: Groups 1-7 and Leather Group 1-7 and Leather

Mix White Finishes

Mesh Finishes

Black, White - For alternative mesh colours see page 25 (minimum order of 25 chairs on a 6-8 week lead time)



White

Task and Draughtsman Base Finishes

White Nylon (Standard) - Add surcharge for Polished Aluminium, suffix .../PB

Cantilever Frame Finishes

White (Standard), Silver, suffix .../SF - Add surcharge for Chrome, suffix .../CF



Mix White Options

Headrest Options for Task and Draughtsman Chairs

Upholstered Headrest (Height and Angle Adjustment), suffix .../UHW, add surcharge

Arm Options

2DW Arms (Height and Width), suffix .../2DW, add surcharge 4DW Arms (Height, Width, Pad Depth and 30° Rotation), suffix .../4DW, add surcharge

Contrasting Seat Side Panel Options

For Group 1, suffix .../CSP1, add surcharge - For Group 2, suffix .../CSP2, add surcharge - For Group 3, suffix .../CSP3, add surcharge - For Group 4, suffix .../CSP4, add surcharge For Group 5, suffix .../CSP5, add surcharge - For Group 6, suffix .../CSP6, add surcharge - For Group 7, suffix .../CSP7, add surcharge

Headrest Options



.../UHW



.../2DW



.../4DW

Fabric Selection Reference



When multiple fabric bands are specified, the unit price will reflect the highest fabric band requested.

Accompanying Pages

Mix

Task and Meeting Seating Mesh Finishes

Mix Mesh Colours Available on a 6 Week Lead Time

The finishes below are for Mix Task, Draughtsman and Meeting chairs with a minimum order of 25 chairs, and are available on a 6-8 week lead time.

When ordering an alternative mesh colour option, remove .../BM or .../WM and replace with selected mesh reference code (e.g. MIX/5011/2D).

Please contact customer services for pricing.



Match

Task and Meeting Seating



Match provides a refined task chair at an affordable price. Designed with functionality in mind, Match uses an intuitive self-weighing mechanism to control the seat inclination to maintain a balanced posture for the user. This mechanism reacts to the user's bodyweight and automatically adjusts the tension of the back tilt. Working in perfect harmony with this breakthrough technology is a fully upholstered, height adjustable back with optional headrest that provides the user with excellent comfort and support. The Match family comprises of upholstered task, draughtsman and cantilever meeting chairs, providing a comprehensive range.



Match

Task and Meeting Seating

Task and Draughtsman: Height adjustable back - Weight responsive self-adjusting synchronised mechanism - Anti-shock locking system (5 positions) Seat height and sliding seat depth adjustment - CMHR moulded foam - **710mm black nylon five-star base as standard** 60mm twin hard wheeled black castors on task chair - Chrome footring and black nylon glides on draughtsman chair

Cantilever: Height adjustable back - CMHR moulded foam - 25mm black tubular cantilever frame as standard - Protective glides



Five-Star Task Chair with Upholstered Seat and Back 710w x 710d x 1205h x 585sh





Five-Star Draughtsman Chair with Upholstered Seat and Back 740w x 740d x 1535h x 915sh





Cantilever Chair with Upholstered Seat and Back 540w x 680d x 1105h x 485sh



MATC



Group 1-7 and Leather

Match Finishes

Task and Draughtsman Base Finishes

Black Nylon (Standard) - Add surcharge for Polished Aluminium, suffix .../PB



Cantilever Frame Finishes

For Black (Standard), Silver, suffix .../SF, Black Graphite, suffix .../BGF - Add surcharge for Chrome, suffix .../CF

.../SF

.../BGF

.../CF

Match Options

Headrest Options for Task and Draughtsman Chairs

Upholstered Headrest (Height and Angle Adjustment), suffix \dots /UH, add surcharge

Arm Options

2D Arms (Height and Width), suffix .../2D, add surcharge 4D Arms (Height, Width, Pad Depth and 30° Rotation), suffix .../4D, add surcharge

Contrasting Seat Side Panel Options

For Group 1, suffix .../CSP1, add surcharge - For Group 2, suffix .../CSP2, add surcharge - For Group 3, suffix .../CSP3, add surcharge - For Group 4, suffix .../CSP4, add surcharge - For Group 5, suffix .../CSP5, add surcharge - For Group 6, suffix .../CSP6, add surcharge - For Group 7, suffix .../CSP7, add surcharge

Contrasting Back Side Panel Options

For Group 1, suffix .../CBP1, add surcharge - For Group 2, suffix .../CBP2, add surcharge - For Group 5, suffix .../CBP5, add surcharge - For Group 6, suffix .../CBP6, add surcharge - For Group 7, suffix .../CBP7, add surcharge - For Group 7, suffix ..

Headrest Options



.../UH



.../2D



.../4D

Fabric Selection Reference

A: Seat Side Panel
B: Seat
C: Back Side Panel
D: Back

When multiple fabric bands are specified, the unit price will reflect the highest fabric band requested

Accompanying Pages

Loop

Task and Meeting Seating



The Loop chair is characterised by sharp, clean lines, well-balance proportions and functionality. The main concept is a combination of breathable mesh backrest and a soft upholstered lumbar pad presented in a new and innovative way. This combination not only creates an ergonomically pleasing and extremely comfortable seating experience, but also expounds the uniquely modern styling design of the chair. Refined lines, soft curves and an elegant silhouette all make 'Loop' a perfect addition to any modern environment.



Loop

Task and Meeting Seating

Task and Draughtsman: Breathable mesh back - Donati weight activated synchronised mechanism - 18° backrest - 6° seat tilting angle - 3 locking positions Soft upholstered lumbar support - Seat height adjustment - 690mm black nylon five-star base as standard

Cantilever: Mesh back - Soft upholstered lumbar support - Black tubular cantilever frame as standard



Five-Star Task Chair with Upholstered Seat and Mesh Back 690w x 690d x 1090h x 570sh

□ L

L00...



Five-Star Draughtsman Chair with Upholstered Seat and Mesh Back 690w x 690d x 1310h x 790sh



LOOD...



Cantilever Chair with Upholstered Seat and Mesh Back

515w x 570d x 1010h x 480sh



LOOC...



Group 1-7 and Leather

Loop Finishes

Mesh and Lumbar Finishes

For Black, suffix .../BM, Grey, suffix .../GM



.../GM

Task and Draughtsman Base Finishes

Black Nylon (Standard) - Add surcharge for White, suffix .../WH Add surcharge for Polished Aluminium, suffix .../PB

.../WH



Cantilever Frame Finishes

Black (Standard) - Add surcharge for Silver, suffix .../SF, Black Graphite, suffix .../BGF, White, suffix .../WF

.../SF

.../BGF

.../WF

Loop Options

Headrest Options

Upholstered Headrest (Height Adjustment), suffix .../UH, add surcharge

Arm Options

1D Arms (Height), suffix .../1D, add £79
3D Arms (Height, Pad Width and Depth), suffix .../3D, add surcharge
3D White Arms (Height, Pad Width and Depth), suffix .../3DW, add surcharge
3D Polished Arms (Height, Pad Width and Depth), suffix .../3DP, add surcharge

Additional Options for Task and Draughtsman Chairs

Sliding Seat, suffix .../SS, add surcharge

Headrest Options Arm Options Additional Options .../UH .../1D .../3D .../3DW .../3DP .../SS

Accompanying Pages

Vida

Task and Meeting Seating



The outline of Vida reflects its combination of aesthetic and technical modern design, making it a perfect choice for areas that require emphasis on making an impression. Its striking curves, advanced componentry and elegant mesh back provide the user with convenience, style and comfort. The synchronous mechanism at the heart of the chair has been designed to be simple and intuitive, yet still achieve total comfort and all-round support.



Task and Meeting Seating

Task and Draughtsman: Mesh back - Height adjustable lumbar support - Weight responsive self-adjusting synchronised mechanism Anti-shock locking system (4 positions) - CMHR moulded foam - Seat height and 50mm sliding seat depth adjustment 690mm black nylon five-star base as standard - 60mm twin hard wheeled black castors on task chair - Chrome footring and black nylon glides on draughtsman chair

Cantilever: Mesh back - Height adjustable lumbar support - CMHR moulded foam - 25mm black tubular cantilever frame as standard - Protective glides

Certifications: ANSI/BIFMA X5.1-2011 - EN 1335-1:2000/AC:2002 (Type C) - EN1335-2:2009 - EN1335-3:2009/AC:2009



Five-Star Task Chair with Upholstered Seat and Mesh Back 690w x 690d x 1100h x 600sh





Five-Star Draughtsman Chair with Upholstered Seat and Mesh Back 720w x 720d x 1410h x 910sh





Cantilever Chair with Upholstered Seat and Mesh Back

510w x 560d x 980h x 480sh



VIDC

Mesh Back Chair: Groups 1-7 and Leather Group 1-7 and Leather

Vida Finishes

Task and Draughtsman Base Finishes

For Black Nylon (Standard) - Add surcharge for Polished Aluminium, suffix .../PB

./PB

Cantilever Frame Finishes

For Black (Standard) - Add surcharge for Chrome, suffix .../CF

.../CF

Vida Options

Arm Options for Task and Draughtsman Chairs

1D Arms (Height), suffix .../1D, add surcharge 3D Arms (Height, Pad Depth and 30° Rotation), suffix .../3D, add surcharge

Arm Options for Cantilever Chairs

1D Arms (Height), suffix .../1D, add surcharge

Contrasting Seat Side Panel Options

For Group 1, suffix .../CP1, add surcharge - For Group 2, suffix .../CP2, add surcharge - For Group 3, suffix .../CP3, add surcharge - For Group 4, suffix .../CP4, add surcharge -For Group 5, suffix .../CP5, add surcharge - For Group 6, suffix .../CP6, add surcharge - For Group 7, suffix .../CP7, add surcharge

Arm Options




Fabric Selection Reference



Accompanying Pages

Eden

Operator Seating



Eden offers a fresh stylish approach to classic operator seating with its smooth curved lines and sculptured back elevating its appeal to new levels. The comfortable ergonomically shaped seat and backrest are complemented by clever design features including a hidden button incorporated into the seat shroud to operate the chairs height adjustment on the standard PCB model. Eden offers integrated 'step by step' backrest height adjustment as standard across the entire range, thus, allowing all users to find the setting most comfortable for them. Within the complement of options are a pump-up lumbar support, integrated seat slide, polished base, four different arms and a fully synchronised mechanism upgrade offering increased comfort and a higher level of ergonomic control. The Eden chair can be specified in either a classic black shell or a stunning crisp modern white finish.



Operator Seating

Operator and Draughtsman: Upholstered seat and back - Black or White plastic shell - Injection moulded foam - PCB mechanism - Seat height adjustment 690mm black nylon five-star base as standard - Chrome footring and black nylon glides on the draughtsman chair



Five-Star Operator Chair with Upholstered Seat and Back and Black Plastic Shell

690w x 690d x 1200h x 625sh



EDE



Five-Star Draughtsman Chair with Upholstered Seat and Back and **Black Plastic Shell** 690w x 690d x 1445h x 880sh



EDED



Five-Star Operator Chair with Upholstered Seat and Back and White Plastic Shell

690w x 690d x 1200h x 625sh



EDEW



Five-Star Draughtsman Chair with Upholstered Seat and Back and White Plastic Shell

690w x 690d x 1445h x 880sh



EDEWD



Upholstered Chair: Groups 1-7 and Leather Group 1-7 and Leather

Eden Finishes

Operator and Draughtsman Base Finishes

For Black Nylon (Standard) - Add surcharge for Polished Aluminium, suffix .../PB



Eden Options

Arm Options

Black 2D Arms (Height and Pad Depth), suffix .../2D, add surcharge Black and White 1D Arms (Height), suffix .../1D, add surcharge 1D Foldaway Arms (Height), suffix .../1DFA, add surcharge Black Fixed Arms, suffix .../FA, add surcharge

Additional Options

Pump-up Lumbar Support, suffix .../PL, add surcharge Synchronised Mechanism, suffix .../SM, add surcharge Synchronised Mechanism with Seat Slide, suffix .../SMSS, add surcharge

Arm Options





.../1D



.../1DFA



.../FA





.../PL .../SM



.../SMSS

Accompanying Pages

Team Plus Mesh

Operator and Meeting Seating



Designed for simplicity and ease of use, Team Plus Mesh represents a modern interpretation of a traditional operator chair. The naturally flexible and breathable mesh back can be adjusted to the perfect height and the simple, yet robust, 2-lever mechanism controls the adjustment of the seat height and back tilt angle. Distinctive styling, pure functionality and competitive pricing make this a sensible choice for any office or workplace environment.



Team Plus Mesh

Operator and Meeting Seating

Operator and Draughtsman: Height adjustable black mesh back - PCB mechanism - Seat height adjustment - Injection moulded foam 690mm black nylon five-star base as standard - 60mm twin hard wheeled black castors on operator chair Chrome footring and black nylon glides on draughtsman chair

Cantilever: Black mesh back - Injection moulded foam - Black tubular cantilever frame as standard - Protective glides



Five-Star Operator Chair with Upholstered Seat and Mesh Back 690w x 690d x 1110h x 645sh



TPM



Five-Star Draughtsman Chair with Upholstered Seat and Mesh Back 690w x 690d x 1370h x 895sh



TPMD



Cantilever Chair with Upholstered Seat and Mesh Back

490w x 575d x 990h x 490sh



TPMC



Group 1-7 and Leather

Team Plus Mesh Finishes

Operator and Draughtsman Base Finishes

For Black Nylon (Standard) - Add surcharge for Polished Aluminium, suffix .../PB



Cantilever Frame Finishes

For Black (Standard), Silver, suffix .../SF, Black Graphite, suffix .../BGF

.../SF

.../BGF

Team Plus Mesh Options

Arm Options

1D Arms (Height), suffix .../1D, add surcharge
1D Foldaway Arms (Height), suffix .../1DFA, add surcharge
Fixed Arms, suffix .../FA, add surcharge

Additional Options for Task and Draughtsman Chairs

Sliding Seat (50mm), suffix .../SS, add surcharge (Please note, the addition of a sliding seat increases the chairs height by 25mm)



Accompanying Pages

Team Plus Grande

Operator and Meeting Seating



An extension of the Team Plus family, Team Plus Grande incorporates a larger form for the comfort of all users. A robust 2-lever mechanism is supplied as standard with the functionality to adjust the height of the seat and the angle of the backrest. The angle of the seat can be adjusted when specifying one of the two, optional, 3-lever mechanisms available, with the heavy-duty version delivering a compliant solution for use up to 24 hours a day. Further options that can be specified to enhance the chairs ergonomic performance are height adjustable, foldaway and fixed height arms, pump-up lumbar and a seat slide.



Team Plus Grande

Operator and Meeting Seating

Operator and Draughtsman: Upholstered seat and back - Height adjustable back - PCB mechanism - Seat height adjustment Injection moulded foam - 690mm black nylon five-star base as standard - 60mm twin hard wheeled black castors on operator chair Chrome footring and black nylon glides on draughtsman chair

Cantilever: Upholstered seat and back - Injection moulded foam - Black tubular cantilever frame as standard - Protective glides



Five-Star Operator Chair with **Upholstered Seat and Back** 690w x 690d x 1260h x 600sh





Five-Star Draughtsman Chair with **Upholstered Seat and Back** 690w x 690d x 1440h x 880sh





Cantilever Chair with **Upholstered Seat and Back** 505w x 640d x 1025h x 490sh



TPGC



Group 1-7 and Leather

Team Plus Grande Finishes

Operator and Draughtsman Base Finishes

For Black Nylon (Standard) - Add surcharge for Polished Aluminium, suffix .../PB



Cantilever Frame Finishes

For Black (Standard), Silver, suffix /SF, Black Graphite, suffix .../BGF

.../SF

../BGF

Team Plus Grande Options

Arm Options

1D Arms (Height), suffix .../1D, add surcharge 1D Foldaway Arms (Height), suffix .../1DFA, add surcharge Fixed Arms, suffix .../FA, add surcharge

Additional Options

Pump-up Lumbar Support, suffix .../PL, add surcharge

Additional Options for Task and Draughtsman Chairs

Standard Duty 3 Lever Mechanism, suffix .../SDM, add surcharge 24/7 Heavy Duty 3 Lever Mechanism, suffix .../HDM, add surcharge Sliding Seat (50mm), suffix .../SS, add surcharge (Please note, the addition of a sliding seat increases the chairs height by 25mm)

Arm Options



.../1DFA







.../HDM





Accompanying Pages

Team Plus

Operator and Meeting Seating



Team Plus is a classic product, with a distinct focus on operability. Its understated style disguises the fundamental strength and flexibility of the chair. The contoured seat and backrest incorporate an injected polyurethane foam, for ultimate comfort. A robust 2-lever mechanism is supplied as standard with the functionality to adjust the height of the seat and the angle of the backrest. The angle of the seat can be adjusted when specifying one of the two, optional, 3-lever mechanisms available, with the heavy-duty version delivering a compliant solution for use up to 24 hours a day. Further options include a pump-up lumbar support, seat slide, polished base and a variety of armrests. A versatile seating range which can be tailored to meet your exact requirements.



Team Plus

Operator and Meeting Seating

Operator and Draughtsman: Upholstered seat and back - Height adjustable back - PCB mechanism - Seat height adjustment Injection moulded foam - 690mm black nylon five-star base as standard - 60mm twin hard wheeled black castors on operator chair Chrome footring and black nylon glides on draughtsman chair

Cantilever: Upholstered seat and back - Injection moulded foam - Black tubular cantilever frame as standard - Protective glides



Five-Star Operator Chair with **Upholstered Seat and Back** 690w x 690d x 1165h x 605sh





Five-Star Draughtsman Chair with **Upholstered Seat and Back** 690w x 690d x 1420h x 920sh




TEPD



Cantilever Chair with **Upholstered Seat and Back** $495w \times 600d \times 950h \times 500sh$



TEPC



Group 1-7 and Leather

Team Plus Finishes

Operator and Draughtsman Base Finishes

For Black Nylon (Standard) - Add surcharge for Polished Aluminium, suffix .../PB



Cantilever Frame Finishes

For Black (Standard), Silver, suffix .../SF, Black Graphite, suffix .../BGF

.../SF

../BGF

Team Plus Options

Arm Options

1D Arms (Height), suffix .../1D, add surcharge 1D Foldaway Arms (Height), suffix .../1DFA, add surcharge Fixed Arms, suffix .../FA, add surcharge

Additional Options

Pump-up Lumbar Support, suffix .../PL, add surcharge

Additional Options for Task and Draughtsman Chairs

Standard Duty 3 Lever Mechanism, suffix .../SDM, add surcharge 24/7 Heavy Duty 3 Lever Mechanism, suffix .../HDM, add surcharge Sliding Seat (50mm), suffix .../SS, add surcharge

(Please note, the addition of a sliding seat increases the chairs height by 25mm)

Arm Options



.../1DFA









.../PL



Accompanying Pages

Breeze

Agile Seating



Adapting the modern office to be an agile work environment has become a must for many businesses. Increased overheads, more diverse staff requirements and the need for flexible shared space are major drivers of this trend. Breeze has been designed in response to these demands, where flexibility and agility are essential elements of furniture design. The back frame's smooth contours provide a comfortable and supportive posture with generous proportions. Breeze features a central balance point that adjusts through the users natural movement. A highly engineered, breathable mesh is an integral component offering an enhanced vertical and lateral lumbar support moulding to each users body shape. The breeze chair offers operational simplicity and functionality making it suitable for multiple applications and is ideal as a work or conference chair, or as a chair for meeting rooms, touch down points and collaborative environments.



Agile Seating

Agile: Designed by Norbert Geelen - Breathable black mesh back as standard - Black or grey plastic shell finishes - Generous seat pad Central balance point with 12° backward tilt and 5° forward tilt - Integrated height adjustment - Black nylon or grey nylon five-star base as standard

Certifications: BS EN 1335-1:2000/AC:2002 (Type C) - BS EN 1335-2:2009 - BS EN 1335-3:2009/AC:2009



Black Five-Star Agile Chair with Upholstered Seat, Mesh Back and Black Plastic Shell 700w x 700d x 1075h x 610sh





Grey Five-Star Agile Chair with Upholstered Seat, Mesh Back and Grey Plastic Shell 700w x 700d x 1075h x 610sh



BREG/BM



Group 1-7 and Leather

Breeze Finishes

Mesh Finishes

For Black (Standard)

Alternative Mesh Finishes

For alternative mesh finishes, any colour from Gabriel's Runner range can be specified with a minimum order of 4 chairs on a 4-6 week lead time, see page 42 for mesh colours. Please contact customer services for pricing. When ordering an alternative mesh colour option, remove .../BM and replace with selected mesh reference code (e.g. BRE/63034).

Breeze Options

Base Options

Polished Aluminium 5 Star Base, suffix .../PB, add surcharge Black 4 Star Base, suffix .../B4S, add surcharge Polished Aluminium 4 Star Base, suffix .../P4S, add surcharge

Arm Options for Black Plastic Chairs

Black Arms, suffix .../BA, add surcharge Polished Aluminium Arms, suffix .../PA, add surcharge

Arm Options for Grey Plastic Chairs

Grey Arms, suffix .../GA, add surcharge Polished Aluminium Arms, suffix .../PA, add surcharge

Castor Options

Glides, suffix .../G, add surcharge



Accompanying Pages

Breeze

Agile Seating Mesh Finishes

Breeze Mesh Colours Available on an 4-6 Week Lead Time

The finishes below are for Breeze with a minimum order of 4 chairs, and are available on an 4-6 week lead time.

When ordering an alternative mesh colour option, remove .../BM and replace with selected mesh reference code (e.g. BRE/63034).

Please contact customer services for pricing.



Tempo

Agile Seating



Agile working environments are the culmination of collaborative spaces where employees function with greater efficiency. Our seating range offers a collection of solutions that support this emerging trend. Designed with the intention of being different, Tempo combines sophistication and comfort to deliver an elegant chair with a refined profile. The sculpted body is teamed with a mesh back and tilt mechanism for the highest levels of comfort. The integrated PU structure which is cleverly incorporated into the lead edge of the waterfall seat and the subtly integrated mechanism incorporated in the underbody of the chair, offers users complete comfort and the adjustability necessary to achieve the correct posture when seated.



Tempo

Agile Seating

Agile: Designed by Massimo Costaglia and Giulio Mazzanti - Black or white tensile seat mesh - Black or white plastic shell - Fixed supporting armrests Integrated mechanism - 9° backrest tilt lockable in the upright working position Height adjustment - Black nylon or polished aluminium five-star base

Certifications: BS EN 1335-1:2000 - BS EN 1335-2:2018 - BS EN 1728:2012+AC:2013 - ANSI/BIFMA X5. 1-2017



Black Five-Star Swivel Chair with Black Mesh and Shell 710w x 710d x 1090h x 580sh

TEM/BM



Black Five-Star Swivel Chair with White Mesh and Black Shell 710w x 710d x 1090h x 580sh

TEM/WM



Black Five-Star Swivel Chair with Black Mesh and White Shell 710w x 710d x 1090h x 580sh

TEMW/BM



Black Five-Star Swivel Chair with White Mesh and Shell 710w x 710d x 1090h x 580sh

TEMW/WM



Polished Five-Star Swivel Chair with Black Mesh and Shell 710w x 710d x 1090h x 580sh

TEM/BM/PB



Polished Five-Star Swivel Chair with White Mesh and Black Shell 710w x 710d x 1090h x 580sh

TEM/WM/PB



Polished Five-Star Swivel Chair with Black Mesh and White Shell 710w x 710d x 1090h x 580sh

TEMW/BM/PB



Polished Five-Star Swivel Chair with White Mesh and Shell 710w x 710d x 1090h x 580sh

TEMW/WM/PB

Tempo Options

Castor Options

Glides, suffix .../G, add surcharge

Castor Options



.../G

Accompanying Pages

Tempo

Agile Seating

Agile: Designed by Massimo Costaglia and Giulio Mazzanti - Black or white tensile seat mesh - Black or white plastic shell - Fixed supporting armrests Integrated mechanism - 9° backrest tilt lockable in the upright working position - Height adjustment - Black or polished aluminium four-star base with glides

Certifications: BS EN 1335-1:2000 - BS EN 1335-2:2018 - BS EN 1728:2012+AC:2013 - ANSI/BIFMA X5. 1-2017



Polished Four-Star Swivel Chair with Black Mesh and Shell 640w x 640d x 1080h x 570sh

TEM4S/BM/PB



Polished Four-Star Swivel Chair with White Mesh and Black Shell 640w x 640d x 1080h x 570sh

TEM4S/WM/PB



Polished Four-Star Swivel Chair with Black Mesh and White Shell 640w x 640d x 1080h x 570sh

TEMW4S/BM/PB



Polished Four-Star Swivel Chair with White Mesh and Shell 640w x 640d x 1080h x 570sh

TEMW4S/WM/PB



Black Four-Star Swivel Chair with Black Mesh and Shell 640w x 640d x 1080h x 570sh

TEM4S/BM



Black Four-Star Swivel Chair with White Mesh and Black Shell 640w x 640d x 1080h x 570sh

TEM4S/WM



Black Four-Star Swivel Chair with Black Mesh and White Shell 640w x 640d x 1080h x 570sh

TEMW4S/BM




Black Four-Star Swivel Chair with White Mesh and Shell 640w x 640d x 1080h x 570sh

TEMW4S/WM

Accompanying Pages

Infinity

Agile Seating



Infinity is a comprehensive range offering multi-purpose seating with three base options making it a suitable solution for agile environments, meeting rooms, breakout spaces, classrooms and waiting areas. The polypropylene shell, available in black or white with integrated support arms, can be finished with an upholstered seat back and pad or mesh back with upholstered seat pad. To complement the polypropylene surround, metalwork is supplied in black graphite or white as standard or an enhanced aesthetic can be achieved with the introduction of colour, using one of our 11 epoxy-powder coating colour options.



Agile Seating

Agile: Upholstered or mesh back - Black or white polypropylene shell - Fixed support arms - Injection moulded foam - Three different base options Black Graphite or White metal frame finishes as standard - Four-legged and cantilever frame stackable up to five chairs high



Black Five-Star Swivel Chair with Upholstered Seat and Back and Black Plastic Shell 650w x 650d x 1015h x 595sh

INFB5SUSUB



Black Five-Star Swivel Chair with Upholstered Seat, Mesh **Back and Black Plastic Shell** 650w x 650d x 1015h x 595sh

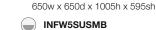




White Five-Star Swivel Chair with Upholstered Seat and Back and White Plastic Shell

650w x 650d x 1005h x 595sh

INFW5SUSUB



INFW5SUSMB

White Five-Star Swivel Chair

with Upholstered Seat, Mesh

Back and White Plastic Shell



Black Four-Star Swivel Chair with Upholstered Seat and Back and Black Plastic Shell 640w x 640d x 1060h x 635sh

INFB4SUSUB



Black Four-Star Swivel Chair with Upholstered Seat, Mesh Back and Black Plastic Shell 640w x 640d x 1060h x 635sh

INFB4SUSMB



Polished Four-Star Swivel Chair with **Upholstered Seat and Back and** White Plastic Shell

640w x 640d x 1050h x 635sh



INFW4SUSUB



Polished Four-Star Swivel Chair with Upholstered Seat, Mesh Back and White Plastic Shell

640w x 640d x 1050h x 635sh



INFW4SUSMB



Black Pyramid Four-Star Swivel Chair with Upholstered Seat and **Back and Black Plastic Shell** 660w x 660d x 990h x 565sh



INFB4SPUSUB



Black Pyramid Four-Star Swivel Chair with Upholstered Seat, Mesh **Back and Black Plastic Shell** 660w x 660d x 990h x 565sh



INFB4SPUSMB



White Pyramid Four-Star Swivel Chair with Upholstered Seat and **Back and White Plastic Shell** 660w x 660d x 980h x 565sh



INFW4SPUSUB



White Pyramid Four-Star Swivel Chair with Upholstered Seat, Mesh **Back and White Plastic Shell**

660w x 660d x 980h x 565sh



INFW4SPUSMB



Upholstered Back and Seat: Groups 1-7 and Leather

Group 1-7 and Leather



Mesh Back and Upholstered Seat: Groups 1-7 and Leather

Group 1-7 and Leather

Infinity Finishes

Metal Frame Finishes

For Black Graphite (Standard on INFB...), White (Standard on INFW...), suffix .../WF, Silver, suffix .../SF Add surcharge for Black, suffix .../BF, Blue, suffix .../BF, Coral, suffix .../CRF, Green, suffix .../CRF, Light Grey, suffix .../LGF, Teal, suffix .../LF, Yellow, suffix .../YEF



.../BGF

.../BF

.../BUF

.../GNF

.../LGF



.../SF

Ace

Agile Seating



The rapid evolution of the 'agile office' is primarily centred around creating flexible environments for employees to carry out activity based working in adaptable space as opposed to from dedicated workstations. The Ace chair has been designed by Claudio Bellini to fit perfectly into the modern workplace landscape. The chair is inspired by a graceful design that follows an endless loop, creating a unique visual alliance between the upholstery and the single shell frame. The open lumbar area and flexible back supports users, providing relaxed comfort when seated. Purposefully designed with agility and flexibility in mind the Ace range offers a variety of leg frames and configurations to provide the perfect solution for multiple applications.



Agile Seating

Agile: Designed by Claudio Bellini - Inner structure of back cushion fits closely to human body curve - Distinctive open lumbar design Black or grey polypropylene shell - Black or grey, four-star or a five-star base



Black Four-Star Swivel Chair with Upholstered Seat and Back and Black Plastic Shell 660w x 660d x 925h x 585sh





Grey Four-Star Swivel Chair with Upholstered Seat and Back and Grey Plastic Shell 660w x 660d x 925h x 585sh





Black Five-Star Swivel Chair with Upholstered Seat and Back and Black Plastic Shell 650w x 650d x 945h x 605sh





Grey Five-Star Swivel Chair with Upholstered Seat and Back and Grey Plastic Shell 650w x 650d x 945h x 605sh



Upholstered Chair: Groups 1-7 and Leather Group 1-7 and Leather

Ace Options

Tilt Options

Tilt Mechanism, suffix .../TM, add surcharge

Arm Options

Black Fixed Arms, suffix .../BFA, add surcharge Grey Fixed Arms, suffix .../GFA, add surcharge

Castor Options

Glides, suffix \dots /G, add surcharge

Arm Options



.../BFA



.../GFA







.../TM

Castor Options



.../G

Multi-Purpose Seating



See page 65

Matching Stool



See page 111

Accompanying Pages

Agile Seating



Changes to workplace landscapes have accelerated as employers strive to provide their staff with flexible alternatives to conventional workstations. This is best achieved by adopting an agile work environment which focuses on optimising the use of space. The introduction of comfortable, modern, functional furniture aimed at encouraging collaboration and creativity is an obvious solution. The striking design of Leola is compounded by its versatility as a multifunctional chair. The numerous options available including integrated arms, backrest finishes and a choice of upholstered seat and back across three different shell finishes demonstrate the diversity of this range. Leola is perfect for multifunctional environments with proven performance in community areas, training facilities, conference environments, touch down areas and many other applications in the office, education and leisure environments.



Agile Seating

Agile: Polypropylene and fibreglass backrest - Polypropylene seat and outer seat cover - Black, grey or white plastic finishes - Plastic or upholstered seat Plastic, mesh or upholstered back - CMHR foam - Black nylon five-star base as standard

Certifications: BS EN 13761:2002 - BS EN 1728:2001 - BS EN 1022:2005



Five-Star Swivel Chair with Plastic Shell

690w x 690d x 915h x 560sh



L5BUSPB Black Plastic

Five-Star Swivel Chair with

Upholstered Seat and Plastic Shell

690w x 690d x 915h x 580sh



L5GUSPB



L5WUSPB White Plastic



Five-Star Swivel Chair with Upholstered Seat and Back and **Plastic Shell**

690w x 690d x 920h x 560sh



L5BUSUB Black Plastic



L5GUSUB



L5WUSUB White Plastic

Upholstered Seat Pad: Groups 1-7 and Leather Group 1-7 and Leather

Fully Upholstered Chair: Groups 1-7 and Leather

Group 1-7 and Leather

Leola Finishes

Plastic Finishes

For Black, Grey, White

Black

L5BPSPB

Black Plastic

L5GPSPB

L5WPSPB

White Plastic

Grey

White

Base Finishes

For Black Nylon (Standard) - Add surcharge for Polished Aluminium, suffix .../PB

.../PB

Leola Options

Arm Options

Black Arms, suffix .../BLA, add surcharge Grey Arms, suffix .../GLA, add surcharge White Arms, suffix .../WLA, add surcharge

Writing Tablet Options

(Only compatible when arms are specified)

Left-Hand Writing Tablet, suffix \dots /WTLH, add surcharge Right-Hand Writing Tablet, suffix .../WTRH, add surcharge

Castor Options

Glides, suffix .../G, add surcharge

Arm Style



.../WLA

Writing Tablet



.../WTLH

Castor Options



.../G

Multi-Purpose Seating



See page 68

Accompanying Pages

Agile Seating

Agile: Polypropylene and fibreglass backrest - Polypropylene seat and outer seat cover - Black, grey or white plastic finishes - Plastic or upholstered seat Plastic, mesh or upholstered back - CMHR foam - Black nylon five-star base as standard

Certifications: BS EN 13761:2002 - BS EN 1728:2001 - BS EN 1022:2005



Five-Star Swivel Chair with Mesh Back and Plastic Shell

690w x 690d x 915h x 560sh

L5BPSMB

Black Plastic

L5GPSMB

L5WPSMB

White Plastic



Five-Star Swivel Chair with Upholstered Seat, Mesh Back and Plastic Shell

690w x 690d x 915h x 580sh



L5BUSMB Black Plastic



L5GUSMB



L5WUSMB

White Plastic

Upholstered Seat Pad: Groups 1-7 and Leather Group 1-7 and Leather

Leola Finishes

Plastic Finishes

For Black, Grey, White

Black

Grey

White

Base Finishes

For Black Nylon (Standard) - Add surcharge for Polished Aluminium, suffix .../PB

Leola Options

Arm Options

Black Arms, suffix .../BLA, add surcharge Grey Arms, suffix .../GLA, add surcharge White Arms, suffix .../WLA, add surcharge

Writing Tablet Options

(Only compatible when arms are specified)

Left-Hand Writing Tablet, suffix .../WTLH, add surcharge Right-Hand Writing Tablet, suffix .../WTRH, add surcharge

Base Options

Glides, suffix .../G, add surcharge

Arm Style



.../WLA

Writing Tablet



.../WTLH

Base Options

.../G

Multi-Purpose Seating



See page 68

Accompanying Pages

Salto

Agile Seating



As workspaces evolve, there has been a transition toward agile working. This new concept focusses on flexible environments optimised for collaborating in shared spaces. Designed in Italy by Paolo Scagnellato and Jeremiah Ferrarese, Salto was created with flexibility in mind and the concept of designing a simple, yet attractive chair that offers a technical solution for a multitude of applications. The versatility of the components allows Salto to be adapted for use in a variety of environments including, office, meeting and work spaces.



Salto

Agile Seating

Agile: Six plastic finishes for non-upholstered back versions and two for upholstered back versions - Plastic shell - Plastic or upholstered seat and back Black nylon five-star base as standard - Writing tablet and linking device available for chairs with armrests

Certifications: BS EN 1728:2012+AC:2013 - BS EN 1022:2005 - BS EN 16139:2013+AC:2013 - ANSI-BIFMA X5.1 2011/17



Five-Star Swivel Chair with Plastic Shell

690w x 690d x 920h x 575sh



Five-Star Swivel Chair with **Upholstered Seat and Plastic Shell**

690w x 690d x 920h x 595sh

SALSWUS...



Five-Star Swivel Chair with Upholstered Seat and Back and **Plastic Shell**

690w x 690d x 920h x 595sh



SALSWUSUB...

SALSW...

Upholstered Seat: Groups 1-7 and Leather Group 1-7 and Leather

Upholstered Seat and Back: Groups 1-7 and Leather

Group 1-7 and Leather

Salto Finishes

Plastic Finishes for SALSW... and SALSWUS...

For Black, suffix .../BK, Blue, suffix .../BU, Green, suffix .../GN, Grey, suffix .../GR, Red, suffix .../RD, White, suffix .../WH

.../BK

.../WH











Plastic Finishes for SALSWUSUB...

For Black, suffix .../BK, White, suffix .../WH

.../BK

.../WH

Base Finishes

For Black Nylon (Standard) - Add surcharge for Polished Aluminium, suffix .../PB



Salto Options

Arm Options

Plastic Arms, suffix .../PA, add surcharge Painted Black Arms, suffix .../PBA, add surcharge Polished Arms with Black Pads, suffix .../PAB, add surcharge Polished Arms with White Pads, suffix .../PAW, add surcharge

Writing Tablet Options


Painted Black Arms with Left-Hand Writing Tablet, suffix .../WTLH, add surcharge Painted Black Arms with Right-Hand Writing Tablet, suffix .../WTRH, add surcharge

Castor Options

Glides, suffix .../G, add surcharge

.../PA

.../PBA







Castor Options .../G



See page 84

Accompanying Pages

Agile Seating

Agile: Breathable black mesh back - Black plastic shell - Available with a black plastic or upholstered seat - Black nylon five-star base as standard Writing tablet and linking device available for chairs with armrests

Certifications: BS EN 1728:2012+AC:2013 - BS EN 1022:2005 - BS EN 16139:2013+AC:2013 - ANSI-BIFMA X5.1 2011/24 - ANSI-BIFMA X5.1 2011/17



Five-Star Swivel Chair with Mesh Back and Plastic Shell 690w x 690d x 920h x 575sh

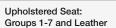
Five-Star Swivel Chair with Upholstered Seat, Mesh Back and Plastic Shell

690w x 690d x 920h x 595sh

SALMBSWUS...

SALMBSW...





Group 1-7 and Leather

Salto Finishes

Plastic Finishes

For Black, suffix .../BK



Base Finishes

For Black Nylon (Standard) - Add surcharge for Polished Aluminium, suffix .../PB



Salto Options

Arm Options

Plastic Arms, suffix .../PA, add surcharge Painted Black Arms, suffix .../PBA, add surcharge Polished Arms with Black Pads, suffix .../PAB, add surcharge Polished Arms with White Pads, suffix .../PAW, add surcharge

Writing Tablet Options

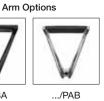
Painted Black Arms with Left-Hand Writing Tablet, suffix .../WTLH, add surcharge Painted Black Arms with Right-Hand Writing Tablet, suffix .../WTRH, add surcharge

Castor Options

Glides, suffix .../G, add surcharge



.../PBA





Writing Tablet Options

.../WTRH


Multi-Purpose Castor Options



See page 84

Accompanying Pages

Castor Options



There are different types of castors, each designed for a specific purpose and performance. To get the best performance from your chair it is important to match the correct type of castor to the flooring in your office. The chairs movement depends on how much traction there is between the castors and the floor. The wrong type of castors can make it harder to move the chair around leading to greater stress on the back and leg muscles. Conversely the wrong castor may move too easily allowing the chair to roll away when the user stands up. This is a safety hazard if the user doesn't realise the chair has moved away when they attempt to sit down. In addition to the ergonomic and safety risks, the wrong type of castor can also damage the flooring. For this reason there are a number of different types of castor available to suit all requirements.

Castor Options



Hard Wheeled Castors

Fitted as Standard Code: HWC

Supplied as standard, this type of castor is often referred to as a carpet castor as it is perfect for use on carpeted surfaces. The hard outside of the wheels move smoothly over most types of carpet and as the vast majority of office chairs are used on carpeted surfaces, this has become the most popular option. Please note, using these castors on other surfaces can be unpredictable. They have a tendency to slide rather than roll on hard surfaces such as wood and tiled flooring making them prone to scratching the surface. In addition, this creates very little friction making it difficult to control which can be dangerous for the user.



Soft Wheeled Castors

Code: SWC

Soft wheeled castors have a thin layer of softer material over the hard core. This material may be vinyl, soft rubber or polyurethane. Soft castors are recommended for hard floors (wood, vinyl, concrete and tiles). The composition of the outer wheel provides more friction with hard floors giving the right resistance, ensuring greater control to the user. In addition, they are less likely to scratch the floor



Brake Loaded Castors

Code: BLC

These types of castors are designed for use on hard, vinyl, epoxy, wooden or concrete floors to reduce slipping. Brake loaded castors only brake when the user is sitting on the chair. This gives the user greater control of the chair allowing no movement whilst seated.




Brake Unloaded Castors

Code: BUC

This type of castor is also designed for use on hard, vinyl, epoxy, wooden or concrete floors to reduce slipping. Brake unloaded castors only brake when no one is sitting in the chair, making them ideal when the chair is required to be mobile when the user is seated, but remain in a stationary position when not being used. This type of castor can also help to prevent accidents caused by undesired movement of the chair on hard surfaces whilst trying to sit down in the chair.

i-sit

Meeting Chairs



The complete i-sit family is based on a modular principle that focuses on the use of a universal frame, avoiding the need for multiple components. The modular concept allows the entire product range to follow a clear design line and offers users the ability to select a harmonious configuration to suit their needs. i-sit uniquely combines design and innovation in an affordable package making it perfect for all markets and organisations.





95.5% Recyclability

i-sit

Meeting Chairs

Meeting: Designed by Ralf Umland - All plastic components supplied in black - Upholstered or mesh back - CMHR moulded foam 22mm tubular black frame as standard - Protective feet - Stackable up to 5 chairs high

Certifications: BS EN 5459-2:2000+A2:2008 - BS EN 16139:2013 - BS EN 1335-3:2009 - BS EN 15373:2007 Level 2 - BS EN 1022:2005



Cantilever Chair with **Upholstered Seat and Back** 530w x 595d x 865h x 480sh





Cantilever Chair with **Upholstered Seat and Mesh Back** 530w x 595d x 865h x 480sh



Four-Legged Chair with Upholstered Seat and Back 510w x 580d x 855h x 470sh

ISITL

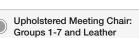


Four-Legged Chair with **Upholstered Seat and Mesh Back** 510w x 580d x 855h x 470sh



ISITLM

ISITC



Groups 1-7 and Leather

ISITCM

Mesh Back Meeting Chair: Groups 1-7 and Leather

Groups 1-7 and Leather

i-sit Finishes

Cantilever Frame Finishes

Black (Standard), Silver, suffix .../SCF, Black Graphite, suffix .../BGCF - Add surcharge for Chrome, suffix .../CCF

.../SCF





Four-Legged Frame Finishes

Black (Standard), Silver, suffix .../SLF, Black Graphite, suffix .../BGLF - Add surcharge for Chrome, suffix .../CLF

.../SLF



.../CLF

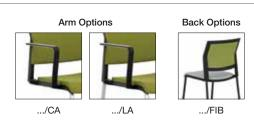
i-sit Options

Arm Options

Cantilever Fixed Arms, suffix .../CA, add surcharge Four-Legged Fixed Arms, suffix .../LA, add surcharge

Fabric Insert Back Options for Cantilever and Four-Legged Chairs with Upholstered Backs

For Group 1, suffix .../FIB1, add surcharge - For Group 2, suffix .../FIB2, add surcharge - For Group 3, suffix .../FIB3, add surcharge - For Group 4, suffix .../FIB4, add surcharge For Group 5, suffix .../FIB5, add surcharge - For Group 6, suffix .../FIB6, add surcharge - For Group 7, suffix .../FIB7, add surcharge - For Leather, suffix .../FIBL, add surcharge



Accompanying Pages

Moda

Meeting Chairs



Moda has established itself as a core product within our seating portfolio. Available in four configurations, the range has been designed to complement our task chair offering, where compatibility between work areas is required. Appearance and flexibility are the design foundations of Moda with its clean, modern lines, superb detailing and robust construction all finished in a sleek chrome frame. The contoured back and seat support the body, providing excellent comfort for prolonged periods of sitting. Moda is an excellent choice for meeting and visitor chairs.



Moda

Meeting Chairs

Swivel: Mesh back - Integral arm - Black arm pad - Moulded CMHR foam - Chrome four-star swivel base - Protective glides

Cantilever: Upholstered or mesh back - Full or open back - 25mm tubular chrome cantilever frame - Integral arm - Black arm pad Moulded CMHR foam - Protective glides - Stackable up to 3 chairs high

Certifications: BS EN 5459-2:2000+A2:2008 - BS EN 16139:2013 - BS EN 1335-3:2009 - BS EN 15373:2007 Level 2 - BS EN 1022:2005



Four-Star Swivel Chair with Upholstered Seat and Mesh Back 680w x 680d x 875h x 475sh



MODMSW

Mesh Back Chairs



Cantilever Chair with Upholstered Seat and Mesh Back 535w x 625d x 875h x 475sh



Full Back Cantilever Chair with Upholstered Seat and Back 530w x 560d x 880h x 460sh



Open Back Cantilever Chair with Upholstered Seat and Back 530w x 560d x 850h x 465sh



MODFBC



MODOBC

9	

Groups 1-7 and Leather

MODMC



Full Back Fully Upholstered Chair: Groups 1-7 and Leather Groups 1-7



Open Back Fully Upholstered Chair: Groups 1-7 and Leather Groups 1-7

Accompanying Pages

Infinity

Meeting Chairs



Infinity is a comprehensive range offering multi-purpose seating with six base options making it a suitable solution for agile environments, meeting rooms, breakout spaces, classrooms and waiting areas. The polypropylene shell, available in black or white with integrated support arms, can be finished with an upholstered seat back and pad or mesh back with upholstered seat pad. To complement the polypropylene surround, metalwork is supplied in black graphite or white as standard or an enhanced aesthetic can be achieved with the introduction of colour, using one of our 11 epoxy-powder coating colour options.



Meeting Chairs

Meeting: Upholstered or mesh back - Black polypropylene back - Fixed support arms - Injection moulded foam - Six different base options Black Graphite metal frame finish as standard - Four-legged and cantilever frame stackable up to 5 chairs high



Black Four-Legged Chair with Upholstered Seat and Back and **Black Plastic Shell**

595w x 575d x 875h x 470sh



INFBLUSUB



Black Four-Legged Chair with Upholstered Seat, Mesh Back and Plastic Black Shell

595w x 575d x 865h x 470sh



INFBLUSMB



Black Four-Legged Chair on Castors with Upholstered Seat and **Back and Black Plastic Shell**

595w x 575d x 885h x 470sh



INFBLUSUB/C



Black Four-Legged Chair on Castors with Upholstered Seat, Mesh Back and Plastic Black Shell

595w x 575d x 875h x 470sh



INFBLUSMB/C



Black Cantilever Chair with Upholstered Seat and Back and **Black Plastic Shell**

585w x 580d x 880h x 455sh



INFBCUSUB



Black Cantilever Chair with Upholstered Seat, Mesh Back and **Plastic Black Shell**

585w x 575d x 870h x 455sh



INFBCUSMB



Black Five-Star Swivel Chair with Upholstered Seat and Back and **Black Plastic Shell**

650w x 650d x 1015h x 595sh



INFB5SUSUB



Black Five-Star Swivel Chair with Upholstered Seat, Mesh Back and Plastic Black Shell

650w x 650d x 1005h x 595sh



INFB5SUSMB



Black Four-Star Swivel Chair with Upholstered Seat and Back and Black Plastic Shell 640w x 640d x 1060h x 635sh

INFB4SUSUB



Black Four-Star Swivel Chair with Upholstered Seat, Mesh **Back and Plastic Black Shell** 640w x 640d x 1050h x 635sh



INFB4SUSMB



Black Pyramid Four-Star Swivel Chair with Upholstered Seat and **Back and Black Plastic Shell** 660w x 660d x 990h x 565sh

INFB4SPUSUB



Black Pyramid Four-Star Swivel Chair with Upholstered Seat, Mesh **Back and Plastic Black Shell**

660w x 660d x 980h x 565sh



INFB4SPUSMB



Upholstered Back and Seat: Groups 1-7 and Leather

Mesh Back and Upholstered Seat: Groups 1-7 and Leather

Groups 1-7 and Leather

Groups 1-7 and Leather

Infinity Finishes

Metal Frame Finishes

Black Graphite (Standard), Silver, suffix .../SF, White, suffix .../WF

Add surcharge for Black, suffix .../BF, Blue, suffix .../BF, Coral, suffix .../CRF, Green, suffix .../CRF, Light Grey, suffix .../LGF, Teal, suffix .../LF, Yellow, suffix .../YEF

.../SF

.../BF

.../BUF



.../GNF







Infinity White

Meeting Chairs

White polypropylene back - Fixed support arms - Injection moulded foam - Six different base options Meeting: Upholstered or mesh back -White metal frame finish as standard -Four-legged and cantilever frame stackable up to 5 chairs high



White Four-Legged Chair with Upholstered Seat and Back and White Plastic Shell

595w x 575d x 875h x 470sh



INFWLUSUB



White Four-Legged Chair with Upholstered Seat, Mesh Back and White Plastic Shell

595w x 575d x 865h x 470sh



INFWLUSMB



White Four-Legged Chair on Castors with Upholstered Seat and Back and White Plastic Shell

595w x 575d x 885h x 470sh



INFWLUSUB/C



White Four-Legged Chair on Castors with Upholstered Seat, Mesh Back and White Plastic Shell

595w x 575d x 875h x 470sh



INFWLUSMB/C



White Cantilever Chair with **Upholstered Seat and Back and** White Plastic Shell

585w x 580d x 880h x 455sh



INFWCUSUB



White Cantilever Chair with Upholstered Seat, Mesh Back and White Plastic Shell

585w x 575d x 870h x 455sh



INFWCUSMB



White Five-Star Swivel Chair with **Upholstered Seat and Back and** White Plastic Shell

650w x 650d x 1015h x 595sh



INFW5SUSUB



White Five-Star Swivel Chair with Upholstered Seat, Mesh Back and White Plastic Shell

650w x 650d x 1005h x 595sh



INFW5SUSMB



White Polished Four-Star Swivel Chair with Upholstered Seat and **Back and White Plastic Shell** 640w x 640d x 1060h x 635sh



INFW4SUSUB



White Polished Four-Star Swivel Chair with Upholstered Seat, Mesh **Back and White Plastic Shell** 640w x 640d x 1050h x 635sh



INFW4SUSMB



White Pyramid Four-Star Swivel Chair with Upholstered Seat and **Back and White Plastic Shell** 660w x 660d x 990h x 565sh



INFW4SPUSUB



White Pyramid Four-Star Swivel Chair with Upholstered Seat, Mesh **Back and White Plastic Shell**

660w x 660d x 980h x 565sh



INFW4SPUSMB



Upholstered Back and Seat: Groups 1-7 and Leather

Groups 1-7 and Leather



Groups 1-7 and Leather

Mesh Back and Upholstered Seat: Groups 1-7 and Leather

Infinity Finishes

Metal Frame Finishes

White (Standard), Black Graphite, suffix .../BGF, Silver, suffix .../SF












Add surcharge for Black, suffix .../BF, Blue, suffix .../BF, Coral, suffix .../CRF, Green, suffix .../CRF, Light Grey, suffix .../LGF, Teal, suffix .../LF, Yellow, suffix .../YEF

Ace

Multi-Purpose Seating



Designed by Claudio Bellini, the Ace chair is inspired by a graceful design that follows an endless loop, creating a unique visual alliance between the upholstery and single-shell frame. The open lumbar area and flexible back supports users, providing relaxed comfort when seated. Designed for the modern environment, Ace is adaptable with a variety of leg frames and configurations, providing advanced ergonomics for multiple applications.



Multi-Purpose Seating

Multi-Purpose: Designed by Claudio Bellini - Inner structure of back cushion fits closely to human body curve - Distinctive open lumbar design Black or grey polypropylene shell - Four-legged or a sled base - Black frame as standard on chairs specified with black plastic Grey frame (RAL 7035) as standard on chairs specified with Grey plastic



Black Four-Legged Chair with Upholstered Seat and Back and **Black Plastic Shell**

540w x 585d x 815h x 475sh



ACEB



Grey Four-Legged Chair with Upholstered Seat and Back and **Grey Plastic Shell**

540w x 585d x 815h x 475sh



ACEG



Black Sled Chair with Upholstered Seat and Back and **Black Plastic Shell**

540w x 555d x 820h x 480sh



ACESBB



Grey Sled Chair with Upholstered Seat and Back and **Grey Plastic Shell**

540w x 555d x 820h x 480sh



ACESBG



Upholstered Chair: Groups 1-7 and Leather Groups 1-7 and Leather

Ace Finishes

Frame Finishes

Black (Standard), Grey (Standard), for Silver, suffix .../SF, Black Graphite, suffix .../BGF, White, suffix .../WF - Add surcharge for Chrome Effect, suffix .../CF, Blue, suffix .../BUF, Coral, suffix .../CRF, Green, suffix .../GNF, Light Grey, suffix .../LGF, Teal, suffix .../TLF, Yellow, suffix .../YEF

.../SF





















Ace Options

Arm Options

Black Fixed Arms, suffix .../BFA, add surcharge Grey Fixed Arms, suffix .../GFA, add surcharge

Arm Options



.../BFA



.../GFA



See page 48

Matching Stool



See page 111

Accompanying Pages

Multi-Purpose Seating

Agile: Designed by Claudio Bellini - Inner structure of back cushion fits closely to human body curve - Distinctive open lumbar design Black or grey polypropylene shell - Black or grey, four-star or a five-star base



Black Four-Star Swivel Chair with Upholstered Seat and Back and Black Plastic Shell

660w x 660d x 925h x 585sh



ACE4SB



Grey Four-Star Swivel Chair with Upholstered Seat and Back and Grey Plastic Shell 660w x 660d x 925h x 585sh



ACE4SG



Black Five-Star Swivel Chair with Upholstered Seat and Back and Black Plastic Shell 650w x 650d x 945h x 605sh



ACE5SB



Grey Five-Star Swivel Chair with Upholstered Seat and Back and Grey Plastic Shell 650w x 650d x 945h x 605sh



ACE5SG



Groups 1-7 and Leather

Ace Options

Tilt Options

Tilt Mechanism, suffix .../TM, add surcharge

Arm Options

Black Fixed Arms, suffix .../BFA, add surcharge Grey Fixed Arms, suffix .../GFA, add surcharge

Castor Options

Glides, suffix \dots /G, add surcharge

Arm Options



.../BFA



.../GFA





.../TM

Castor Options



.../G

Agile Seating



See page 48

Matching Stool



See page 111

Accompanying Pages

Multi-Purpose Seating



The striking design of Leola delivers a versatile, multifunctional chair. Its versatility is compounded by the many options available to the user including various frame types, arms, backs, seats and upholstery finishes. Functionally, the chair is an excellent performer stacking four units high from the floor, eight units high from a trolley and boasting additional extras such as attachable writing tablets and linking devices. Leola is a perfect choice for contemporary community areas, training facilities, waiting rooms, conference facilities and many other applications within the office, education and leisure environment.



Multi-Purpose Seating

Multi-Purpose: Polypropylene and fibreglass backrest - Polypropylene seat and outer seat cover - Black, grey or white plastic finishes - Plastic or upholstered seat Plastic, mesh or upholstered back - CMHR foam - 22mm tubular chrome four-legged frame - Stackable up to 4 chairs high on the floor

Trolley for 4 Legged Chairs: Trolley for up to 8 chairs - Only compatible with four-legged versions - Tubular steel construction - Black epoxy powder coated finish Castors for manoeuvrability - Overall trolley dimensions: 340h x 560w x 635d

Linking Devices: Linking can only be achieved between 2 four-legged chairs or 2 cantilever chairs, it is not possible to link between a four-legged and a cantilever chair Chrome finish

Certifications: BS EN 10025:1993 - BS EN 13761:2002 - BS EN 1728:2001 - BS EN 1022:2005



Four-Legged Chair with Plastic Shell 480w x 525d x 825h x 455sh

LLBPSPB

LLGPSPB Grey Plastic

LLWPSPB White Plastic



Four-Legged Chair with **Upholstered Seat and Plastic Shell** 485w x 525d x 825h x 480sh



LLBUSPB

LLGUSPB Grey Plastic

LLWUSPB White Plastic



Four-Legged Chair with Upholstered Seat and Back and Plastic Shell 485w x 535d x 830h x 480sh

LLBUSUB

LLGUSUB Grey Plastic

LLWUSUB White Plastic

Upholstered Seat Pad: Groups 1-7 and Leather Fully Upholstered Chair:

Groups 1-7 and Leather

Groups 1-7 and Leather Groups 1-7 and Leather

Leola Finishes

Plastic Finishes

Black, Grey, White

Black

Grey

White

Leola Options

Arm Options

Black Arms, suffix .../BLA, add surcharge Grey Arms, suffix .../GLA, add surcharge White Arms, suffix .../WLA, add surcharge

Writing Tablet Options

(Only compatible when arms are specified)

Left-Hand Writing Tablet, suffix .../WTLH, add surcharge Right-Hand Writing Tablet, suffix .../WTRH, add surcharge

Castor Options

Castors, suffix .../C, add surcharge

Linking Options

Linking Device One (for use with chairs without arms), suffix .../LD1, add surcharge Linking Device Two (for use with chairs with arms), suffix .../LD2, add surcharge Linking Device Three (for use with chairs with writing tablet), suffix .../LD3, add surcharge

Additional Options

Trolley, LCD







.../WTLH







.../LD1



.../LD2



.../LD3



LCD



Agile Seating

See page 50

Accompanying Pages

Multi-Purpose Seating

Multi-Purpose: Polypropylene and fibreglass backrest - Polypropylene seat and outer seat cover - Black, grey or white plastic finishes - Plastic or upholstered seat Plastic, mesh or upholstered back - CMHR foam - 22mm tubular chrome four-legged frame - Stackable up to 4 chairs high on the floor

Trolley for 4 Legged Chairs: Trolley for up to 8 chairs - Only compatible with four-legged versions - Tubular steel construction - Black epoxy powder coated finish Castors for manoeuvrability - Overall trolley dimensions: 340h x 560w x 635d

Linking Devices: Linking can only be achieved between 2 four-legged chairs or 2 cantilever chairs, it is not possible to link between a four-legged and a cantilever chair Chrome finish

Certifications: BS EN 10025:1993 - BS EN 13761:2002 - BS EN 1728:2001 - BS EN 1022:2005



Four-Legged Chair with Mesh Back and Plastic Shell 480w x 525d x 825h x 455sh



Four-Legged Chair with Upholstered Seat, Mesh Back and Plastic Shell

485w x 535d x 825h x 480sh



LLBUSMB Black Plastic



LLGUSMB







Upholstered Seat Pad: Groups 1-7 and Leather Groups 1-7 and Leather

LLBPSMB

LLGPSMB

LLWPSMB

White Plastic

Black Plastic

Grey Plastic

Leola Finishes

Plastic Finishes

Black, Grey, White

Black

Grey

White

Leola Options

Arm Options

Black Arms, suffix .../BLA, add surcharge Grey Arms, suffix .../GLA, add surcharge White Arms, suffix .../WLA, add surcharge

Writing Tablet Options

(Only compatible when arms are specified)

Left-Hand Writing Tablet, suffix .../WTLH, add surcharge Right-Hand Writing Tablet, suffix .../WTRH, add surcharge

Base Options

Castors, suffix .../C, add surcharge

Linking Options

Linking Device One (for use with chairs without arms), suffix .../LD1, add surcharge
Linking Device Two (for use with chairs with arms), suffix .../LD2, add surcharge
Linking Device Three (for use with chairs with writing tablet), suffix .../LD3, add surcharge

Additional Options
Trolley, LCD

Arm Style



Writing Tablet



.../WTLH

Base Options



.../C

Linking Options

.../LD1 .../LD2

.../LD3



LCD

Additional Options



See page 50

Accompanying Pages

Multi-Purpose Seating

Multi-Purpose: Polypropylene and fibreglass backrest - Polypropylene seat and outer seat cover - Black, grey or white plastic finishes - Plastic or upholstered seat Plastic, mesh or upholstered back - CMHR foam - 22mm tubular chrome cantilever frame - Stackable up to 4 chairs high on the floor

Linking Devices: Linking can only be achieved between 2 four-legged chairs or 2 cantilever chairs, it is not possible to link between a four-legged and a cantilever chair Chrome finish

Certifications: BS EN 10025:1993 - BS EN 13761:2002 - BS EN 1728:2001 - BS EN 1022:2005



Cantilever Chair with Plastic Shell

480w x 575d x 825h x 455sh

LCBPSPB

LCGPSPB

LCWPSPB White Plastic



Cantilever Chair with Upholstered Seat and Plastic Shell

485w x 575d x 825h x 480sh



LCBUSPB Black Plastic



LCGUSPB Grey Plastic



LCWUSPB White Plastic



Cantilever Chair with Upholstered Seat and Back and Plastic Shell

485w x 575d x 830h x 480sh



LCBUSUB



LCGUSUB Grey Plastic



LCWUSUB White Plasti

Upholstered Seat Pad: Groups 1-7 and Leather Groups 1-7 and Leather Fully Upholstered Chair: Groups 1-7 and Leather Groups 1-7 and Leather

Leola Finishes

Plastic Finishes

Black, Grey, White

Black

Grey

White

Leola Options

Arm Options

Black Arms, suffix .../BCA, add surcharge Grey Arms, suffix .../GCA, add surcharge White Arms, suffix .../WCA, add surcharge

Writing Tablet Options

(Only compatible when arms are specified)

Left-Hand Writing Tablet, suffix .../WTLH, add surcharge Right-Hand Writing Tablet, suffix .../WTRH, add surcharge

Linking Options

Linking Device One (for use with chairs without arms), suffix .../LD1, add surcharge Linking Device Two (for use with chairs with arms), suffix .../LD2, add surcharge Linking Device Three (for use with chairs with writing tablet), suffix .../LD3, add surcharge

Arm Style



Writing Tablet



.../WTLH

Linking Options

.../LD1 .../LD2

.../LD3



See page 50

Accompanying Pages

Leola

Multi-Purpose Seating

Multi-Purpose: Polypropylene and fibreglass backrest - Polypropylene seat and outer seat cover - Black, grey or white plastic finishes - Plastic or upholstered seat Plastic, mesh or upholstered back - CMHR foam - 22mm tubular chrome cantilever frame - Stackable up to 4 chairs high on the floor

Linking Devices: Linking can only be achieved between 2 four-legged chairs or 2 cantilever chairs, it is not possible to link between a four-legged and a cantilever chair Chrome finish

Certifications: BS EN 10025:1993 - BS EN 13761:2002 - BS EN 1728:2001 - BS EN 1022:2005



Cantilever Chair with Mesh Back and Plastic Shell 480w x 575d x 825h x 455sh

LCBPSMB

LCGPSMB

LCWPSMB

White Plastic



Cantilever Chair with Upholstered Seat, Mesh Back and Plastic Shell

485w x 575d x 825h x 480sh



LCBUSMB



LCGUSMB



LCWUSMB White Plastic

Upholstered Seat Pad: Groups 1-7 and Leather Groups 1-7 and Leather

Leola Finishes

Plastic Finishes

Black, Grey, White

Black

Grey

White

Leola Options

Arm Options

Black Arms, suffix .../BCA, add surcharge Grey Arms, suffix .../GCA, add surcharge White Arms, suffix .../WCA, add surcharge

Writing Tablet Options

(Only compatible when arms are specified)

Left-Hand Writing Tablet, suffix .../WTLH, add surcharge Right-Hand Writing Tablet, suffix .../WTRH, add surcharge

Linking Options

Linking Device One (for use with chairs without arms), suffix .../LD1, add surcharge Linking Device Two (for use with chairs with arms), suffix .../LD2, add surcharge Linking Device Three (for use with chairs with writing tablet), suffix .../LD3, add surcharge

Arm Style



.../BCA

Writing Tablet



.../WTLH



.../LD1

Linking Options

.../LD2

.../LD3




See page 50

Accompanying Pages

Zen

Multi-Purpose Seating



Designed by Paolo Lucidi and Luca Pevere, Zen is adaptable with eight vibrant colour options and three base variations including a chrome four-legged, chrome sled frame and wooden frame option. With its fun, figure embracing shell, it delivers unique style to community areas, meeting rooms, bars and bistros. For further customisation of the chair, an upholstered seat pad is available. For transient spaces, a trolley is available for moving stacked chairs on specific chairs.



Multi-Purpose: Designed by Paolo Lucidi and Luca Pevere - 100% polypropylene shell - First class virgin material - Eight plastic finishes
High quality robust construction - With or without an upholstered seat - 16mm tubular chromed four-legged frame with protective adjustable feet
012mm chromed sled frame with protective glides - Six solid wooden four-legged frame finishes - Four-legged and sled plastic chairs stackable up to 10 chairs high
Four-legged and sled upholstered chairs stackable up to 4 chairs high - Wooden frame chairs are non-stacking

Trolley: Suitable for four-legged and sled base chairs only - Wheels for manoeuvrability - Tubular steel construction - Black epoxy powder coated finish Suitable for stacking up to 10 plastic chairs - Suitable for stacking up to 4 upholstered chairs - Overall trolley dimensions: 870h x 490w x 870d

Certifications: ANSI-BIFMA X5. 1-2011/6 - ANSI-BIFMA X5.1-2011/14 - ANSI-BIFMA X5. 1-2011/18 - ANSI-BIFMA X5. 1-2011/18 - ANSI-BIFMA X5. 1-2011/11 - ANSI-BIFMA X5. 1-2011/12 - BS EN 16139:2013 - BS EN 1728:2012 - BS EN 1022:2005



Four-Legged Chair with Plastic Shell 560w x 525d x 780h x 475sh

ZEN...



Four-Legged Chair with Upholstered Seat and Plastic Shell 560w x 525d x 780h x 485sh



ZENUS...



Sled Chair with Plastic Shell 560w x 555d x 780h x 480sh

ZENSB...



Sled Chair with Upholstered Seat and Plastic Shell 560w x 555d x 780h x 490sh



ZENSBUS...



Wooden Four-Legged Chair with Plastic Shell

560w x 510d x 790h x 470sh

ZENWL...



Wooden Four-Legged Chair with Upholstered Seat and Plastic Shell 560w x 510d x 790h x 480sh

ZENWLUS...



Upholstered Seat: Groups 1-7 and Leather Groups 1-7 and Leather

Zen Finishes

Plastic Finishes

Black, suffix .../BK, Blue, suffix .../BU, Green, suffix .../GN, Grey, suffix .../GR, Orange, suffix .../OG, Red, suffix .../RD, Sand, suffix .../SD, White, suffix .../WH



Wooden Frame Finishes for 4 Legged Chairs

Beech, suffix .../BEL - Add surcharge for Stained Walnut, suffix .../WAL, Stained Espresso, suffix .../ESL, Stained Wenge, suffix .../WEL, Stained Black, suffix .../BKL, White, suffix .../WHL











.../WHL

Zen Options

Trolley Options for Four-Legged and Sled Base Chairs Trolley, ZENT

Trolley Options



ZENT



See page 115

Accompanying Pages

Multiply

Multi-Purpose Seating



Multiply offers a modern design which is simple and compact, yet functional. The Non-upholstered chairs with metal legs can neatly stack together for easy storage or transportation making it perfect for transient spaces. With 2 base styles, the robust, tubular steel frame can be finished in silver, black, black graphite, white or our new colour options and the wooden angular legs are available in beech, walnut, espresso, wenge, black and white finishes. The seat shell is available in various finishes with choice of an open or a closed back. Upholstery can be integrated into the finished design by selecting an upholstered seat pad or fully upholstered option that can be finished in a choice of fabrics. Further personalisation includes the addition of support arms on the metal leg versions. In summary, Multiply possesses simplicity and versatility, making it adaptable to a multitude of spaces and needs.



Multiply

Multi-Purpose Seating

Multi-Purpose: Three moulded plywood shell finishes - With or without an open back - With or without a seat pad or fully upholstered - CMHR foam 18mm tubular chrome four-legged frame as standard - Stackable up to 5 chairs high (non-stacking when upholstered)



Four-Legged Chair with Wooden Shell 515w x 540d x 835h x 460sh

MUL...



Four-Legged Open Back Chair with Wooden Shell 515w x 540d x 835h x 460sh

MULO...



Four-Legged Chair with Upholstered Seat and Wooden Shell

515w x 540d x 835h x 470sh



MULUP...



Four-Legged Open Back Chair with Upholstered Seat and Wooden Shell

515w x 540d x 835h x 470sh



MULOUP...



Four-Legged Chair with Upholstered Seat and Back 515w x 540d x 840h x 470sh



MULFUP



Upholstered Seat Pad:

Groups 1-7 and Leather

Fully Upholstered Chair: Groups 1-7 and Leather Groups 1-7 and Leather

Groups 1-7 and Leather

Multiply Finishes

Shell Finishes - Not available on fully upholstered chair

Beech, suffix .../BE - Add surcharge for Stained Wenge, suffix .../WE, White, suffix .../WH







Frame Finishes

Chrome (Standard), Silver, suffix .../SF, Black Graphite, suffix .../BGF, White, suffix .../WF
Add surcharge for Black, suffix .../BF, Blue, suffix .../BUF, Coral, suffix .../CRF, Green, suffix .../GNF, Light Grey, suffix .../LGF, Teal, suffix .../TLF, Yellow, suffix .../YEF



.../BGF

.../WF

.../BF

.../

.../BUF

.../CRF

.../GNF

.../LGF

.../TLF

.../YEF

Matching Stool



See page 119

Accompanying Pages

Multiply

Multi-Purpose Seating

Multi-Purpose: Three moulded plywood shell finishes - Integral arms with polypropylene arm pads - With or without an open back With or without a seat pad or fully upholstered - CMHR foam - 18mm tubular chrome four-legged frame as standard 18mm tubular chrome four-legged frame as standard Stackable up to 5 chairs high (non-stacking when upholstered)



Four-Legged Chair with Wooden Shell and Fixed Arms 580w x 540d x 835h x 460sh

MULA...



Four-Legged Open Back Chair with Wooden Shell and Fixed Arms 580w x 540d x 835h x 460sh

MULOA...



Four-Legged Chair with Upholstered Seat, Wooden Shell and Fixed Arms 580w x 540d x 835h x 470sh



MULAUP...



Four-Legged Open Back Chair with Upholstered Seat, Wooden Shell and Fixed Arms 580w x 540d x 835h x 470sh



MULOAUP...



Four-Legged Chair with Upholstered Seat and Back and **Fixed Arms**

580w x 540d x 840h x 470sh



MULAFUP

Upholstered Seat Pad: Groups 1-7 and Leather	Groups 1-7 and Leather
Fully Upholstered Chair: Groups 1-7 and Leather	Groups 1-7 and Leather

Multiply Finishes

Shell Finishes - Not available on fully upholstered chair

Beech, suffix .../BE - Add surcharge for Stained Wenge, suffix .../WE, White, suffix .../WH







Frame Finishes

Chrome (Standard), Silver, suffix .../SF, Black Graphite, suffix .../BGF, White, suffix .../WF Add surcharge for Black, suffix .../BF, Blue, suffix .../BF, Coral, suffix .../CRF, Green, suffix .../GNF, Light Grey, suffix .../LGF, Teal, suffix .../TLF, Yellow, suffix .../YEF



.../BGF

.../WF

.../BF

.../BUF

.../CRF

.../GNF

.../LGF

.../TLF

.../YEF

Matching Stool



See page 119

Accompanying Pages

Multi-Purpose: Three moulded plywood shell finishes - With or without an open back - With or without a seat pad or fully upholstered - CMHR foam Six solid wooden four-legged frame finishes - Protective felt feet - Please note, chairs are not stackable



Wooden Four-Legged Chair with Wooden Shell 475w x 540d x 835h x 460sh

MULWL...



Wooden Four-Legged Open Back Chair with Wooden Shell 475w x 540d x 835h x 460sh

MULOWL...



Wooden Four-Legged Chair with Upholstered Seat and Wooden Shell

475w x 540d x 835h x 470sh

MULUPWL...



Wooden Four-Legged Open Back Chair with Upholstered Seat and Wooden Shell

475w x 540d x 835h x 470sh



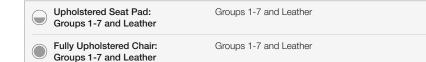
MULOUPWL...



Wooden Four-Legged Chair with Upholstered Seat and Back 475w x 540d x 840h x 470sh



MULFUPWL...



Multiply Finishes

Shell Finishes - Not available on fully upholstered chair

Beech, suffix .../BE - Add surcharge for Stained Wenge, suffix .../WE, White, suffix .../WH







Frame Finishes

Beech, suffix .../BEL

Add surcharge for Stained Walnut, suffix .../WAL, Stained Espresso, suffix .../ESL, Stained Wenge, suffix .../WEL, Stained Black, suffix .../WHL













Matching Stool



See page 119



See page 293

Accompanying Pages

Vice Versa

Multi-Purpose Seating



Vice Versa is an innovative product with distinctive lines, designed by Alberto Basaglia and Natalia Rota Nodari. It is assembled without screws and features a patented interlocking system that keeps costs to a minimum and facilitates disposal at the end of life. Vice Versa is a multi-purpose chair with a design that combines functionality, style and strength. The polypropylene version's seat and backrest are injection moulded using fireproof polypropylene and are available in six colours, with the Mesh versions backrest available in three colours. The frame is available in chrome, silver, black, black graphite, white or our new colour options. When combined together, the possibilities for personalisation and customisation are comprehensive. With the ability to stack up to 40 high, making it perfect for an area that requires space saving solutions. This is a chair suitable for a variety of tasks and environments.



Vice Versa

Multi-Purpose Seating

Multi-Purpose: Designed by Basaglia and Nodari - With or without upholstered seat and back pads - With or without integral arms Six injection moulded polypropylene shell finishes - Protective anti UV treatment - 11mm chromed wire sled frame as standard - Protective glides Plastic chairs are stackable up to 20 chairs high when stacked on the floor - Upholstered chairs are stackable up to 15 chairs high when stacked on the floor

Trolley: Plastic chairs stack up to 40 high on the trolley - Upholstered chairs stack up to 15 high on the trolley - Overall dimensions: 690w x 1030d x 910h

Certifications: BS EN 13761:2002 - BS EN 15373:2007 - BS EN 1728:2001 - BS EN 1022:2005 - BS EN 16139:2013 (E)



Sled Chair with Plastic Shell 550w x 570d x 815h x 455sh

VIC...



Sled Chair with **Upholstered Seat and Plastic Shell** 550w x 570d x 815h x 465sh



VICUS...



Sled Chair with Upholstered Seat and Back and Plastic Shell 550w x 570d x 815h x 465sh



VICUSUB...



Sled Chair with Plastic Shell and Fixed Arms 570w x 570d x 815h x 455sh

VICA...



Sled Chair with Upholstered Seat, Plastic Shell and Fixed Arms

570w x 570d x 815h x 465sh



VICAUS...



Sled Chair with Upholstered Seat and Back, Plastic Shell and **Fixed Arms**

570w x 570d x 815h x 465sh



VICAUSUB...



Groups 1-7 and Leather

Upholstered Seat and Back: Groups 1-7 and Leather

Groups 1-7 and Leather

Vice Versa Finishes

Plastic Finishes

Black, suffix .../BK, Blue, suffix .../BU, Green, suffix .../GN, Grey, suffix .../GR, Red, suffix .../RD, White, suffix .../WH

















Frame Finishes

Chrome (Standard), Silver, suffix .../SF, Black Graphite, suffix .../BGF, White, suffix .../WF Add surcharge for Black, suffix .../BF, Blue, suffix .../BUF, Coral, suffix .../CRF, Green, suffix .../GNF, Light Grey, suffix .../LGF, Teal, suffix .../TLF, Yellow, suffix .../YEF



Vice Versa Options

Additional Options

Writing Tablet for Armed Chairs, suffix .../WT, add surcharge (Please note, chairs with writing tablets are non-stackable) Linking Device (Pair), suffix .../LD, add surcharge Trolley, VICT

Additional Options





.../LD





Matching Stool

See page 121

Accompanying Pages

Vice Versa

Multi-Purpose Seating

Multi-Purpose: Designed by Basaglia and Nodari - Three high quality mesh back finishes - With or without an upholstered seat pad - With or without integral arms Six injection moulded polypropylene shell finishes - Protective anti UV treatment - **11mm chromed wire sled frame as standard** - Protective glides Plastic chairs are stackable up to 20 chairs high when stacked on the floor - Upholstered chairs are stackable up to 15 chairs high when stacked on the floor

Trolley: Tubular steel frame - Plastic chairs stack up to 40 high on the trolley - Upholstered chairs stack up to 15 high on the trolley Black epoxy powder coated finish - Overall trolley dimensions: 910h x 690w x 1030d



Sled Chair with Mesh Back and Plastic Shell

550w x 570d x 815h x 455sh





Sled Chair with Upholstered Seat, Mesh Back and Plastic Shell 550w x 570d x 815h x 465sh





Sled Chair with Mesh Back. Plastic Shell and Fixed Arms

570w x 570d x 815h x 455sh



Sled Chair with Upholstered Seat, Mesh Back, Plastic Shell and Fixed Arms

570w x 570d x 815h x 465sh



VICM...

Upholstered Seat Pad: Groups 1-7 and Leather Groups 1-7 and Leather

Vice Versa Mesh Finishes

VICMA...

Plastic Finishes

Black, suffix .../BK, Grey, suffix .../GR, White, suffix .../WH







Mesh Finishes

Black, suffix .../BKM, Grey, suffix .../GRM, White, suffix .../WHM







Frame Finishes

Chrome (Standard), Silver, suffix .../SF, Black Graphite, suffix .../BGF, White, suffix .../WF

Add surcharge for Black, suffix .../BF, Blue, suffix .../BF, Coral, suffix .../CRF, Green, suffix .../CRF, Light Grey, suffix .../LGF, Teal, suffix .../LGF, Yellow, suffix .../YEF
























Vice Versa Mesh Options

Additional Options

Writing Tablet for Armed Chairs, suffix .../WT, add surcharge (Please note, chairs with writing tablets are non-stackable) Linking Device (Pair), suffix .../LD, add surcharge Trolley, VICT


Additional Options



Accompanying Pages

Focus

Multi-Purpose Seating



Focus is a traditional breakout chair that embraces comfort and performance. The high quality 20mm tubular four-legged frame is finished in chrome and provides a functional and robust platform for this affordable seating range. Partnered with the injection moulded seat and back, available in a choice of four vivid colours, this chair delivers a functional solution for a diverse range of applications. Like many of our breakout chairs, Focus has a ten-unit stacking ability, making it a chair that supports space saving requirements.



Focus

Multi-Purpose Seating

Multi-Purpose: Injection moulded polypropylene seat and back - Four plastic finishes - High quality robust construction 20mm chrome tubular four-legged frame - Protective feet - Stackable up to 10 chairs high



Four-Legged Chair with Plastic Shell 510w x 510d x 810h x 470sh

FOC...

Focus Finishes

Plastic Finishes

Black, suffix .../BK, Orange, suffix .../OG, Red, suffix .../RD, White, suffix .../WH









Matching Stool



See page 124

Accompanying Pages

Multi-Purpose Seating



Designed in Italy by Paolo Scagnellato and Jeremiah Ferrarese, Salto was created with flexibility in mind and the concept of designing a simple, yet attractive product that offers a technical solution for a multitude of applications. The versatility of the components allows the chair to be adapted for use in offices, meeting rooms, training rooms and waiting rooms.



Multi-Purpose: Six plastic finishes for non-upholstered back versions and two for upholstered back versions - Plastic shell - Plastic or upholstered seat and back Black four-legged frame as standard - Writing tablet and linking device available for chairs with armrests Patented plug supplied as standard on chairs without armrests to link units

Trolley: Trolley available for stacking and storing four-legged chairs - Plastic chairs stackable up to 20 high on the floor and the trolley Upholstered chairs stackable up to 15 high on the floor and the trolley

Certifications: BS EN 1728:2012+AC:2013 - BS EN 1022:2005 - BS EN 16139:2013+AC:2013 - ANSI-BIFMA X5.1 2011/24



Four-Legged Chair with Plastic Shell

580w x 550d x 795h x 465sh



Four-Legged Chair with **Upholstered Seat and Plastic Shell**

SALUS...

580w x 555d x 795h x 485sh



Four-Legged Chair with Upholstered Seat and Back and **Plastic Shell**

580w x 555d x 795h x 485sh



SALUSUB...

Upholstered Seat: Groups 1-7 and Leather Groups 1-7 and Leather

Upholstered Seat and Back: Groups 1-7 and Leather

SAL...

Groups 1-7 and Leather

Salto Finishes

Plastic Finishes for SALSW... and SALSWUS...

Please note, SALUS will always be supplied with a black underpan seat unless white plastic is specified.

> Black, suffix .../BK, Blue, suffix .../BU, Green, suffix .../GN, Grey, suffix .../GR, Red, suffix .../RD, White, suffix .../WH

.../BK

.../WH

.../BU

.../GN

.../GR

Plastic Finishes for SALUSUB...

Black, suffix .../BK, White, suffix .../WH

.../BK

.../WH

Frame Finishes

Black (Standard), Silver, suffix .../SF, Black Graphite, suffix .../BGF, White, suffix .../WF - Add surcharge for Chrome, suffix .../CF, Blue, suffix .../BUF, Coral, suffix .../CRF, Green, suffix .../GNF, Light Grey, suffix .../LGF, Teal, suffix .../TLF, Yellow, suffix .../YEF

.../SF

.../BGF

.../WF

.../CF

.../BUF

.../CRF

.../GNF

.../LGF

.../TI F

.../YFF

Salto Options

Arm Options

Plastic Arms, suffix .../PA, add surcharge Painted Black Arms, suffix .../PBA, add surcharge Polished Arms with Black Pads, suffix .../PAB, add surcharge Polished Arms with White Pads, suffix .../PAW, add surcharge

Writing Tablet Options

Painted Black Arms with Left-Hand Writing Tablet, suffix .../WTLH, add surcharge Painted Black Arms with Right-Hand Writing Tablet, suffix .../WTRH, add surcharge

Additional Options

Linking Device for use on Chairs with Arms, suffix .../LDA, add surcharge Basket, suffix .../BAS, add surcharge Trolley, SALT

Please note, four-legged chairs without armrests are supplied as standard with a linking plug for connecting four-legged chairs together.

Arm Options

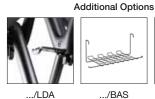


/PBA

.../PAB







.../BAS



Agile Seating

See page 53

Accompanying Pages

Multi-Purpose Seating

Multi-Purpose: Six plastic finishes for non-upholstered back versions and two for upholstered back versions - Plastic shell - Plastic or upholstered seat and back Black nylon five-star base as standard - Writing tablet and linking device available for chairs with armrests

Certifications: BS EN 1728:2012+AC:2013 - BS EN 1022:2005 - BS EN 16139:2013+AC:2013 - ANSI-BIFMA X5.1 2011/17



Five-Star Swivel Chair with Plastic Shell

700w x 700d x 930h x 600sh



Five-Star Swivel Chair with **Upholstered Seat and Plastic Shell**

700w x 700d x 930h x 620sh

SALSWUS...



Five-Star Swivel Chair with Upholstered Seat and Back and Plastic Shell

700w x 700d x 930h x 620sh



SALSWUSUB...

SALSW...

Upholstered Seat: Groups 1-7 and Leather

Groups 1-7 and Leather

Upholstered Seat and Back: Groups 1-7 and Leather

Groups 1-7 and Leather

Salto Finishes

Plastic Finishes for SALSW... and SALSWUS...

Black, suffix .../BK, Blue, suffix .../BU, Green, suffix .../GN, Grey, suffix .../GR, Red, suffix .../RD, White, suffix .../WH

.../BK

.../WH

.../BU

../GN

../GR

Plastic Finishes for SALSWUSUB...

Black, suffix .../BK, White, suffix .../WH

.../BK

.../WH

Base Finishes

Black Nylon (Standard) - Add surcharge for Polished Aluminium, suffix .../PB



Salto Options

Arm Options

Plastic Arms, suffix .../PA, add surcharge Painted Black Arms, suffix .../PBA, add surcharge Polished Arms with Black Pads, suffix .../PAB, add surcharge Polished Arms with White Pads, suffix .../PAW, add surcharge

Writing Tablet Options

Painted Black Arms with Left-Hand Writing Tablet, suffix .../WTLH, add surcharge Painted Black Arms with Right-Hand Writing Tablet, suffix .../WTRH, add surcharge

Arm Options



.../PBA

.../PAB

.../PAW

Writing Tablet



.../WTRH

Accompanying Pages

Multi-Purpose Seating

Multi-Purpose: Breathable black mesh back - Black plastic shell - Plastic or upholstered seat - Black four-legged frame as standard Writing tablet and linking device available for chairs with armrests - Patented plug supplied as standard on chairs without armrests to link units

Trolley: Trolley available for stacking and storing four-legged chairs - Plastic four-legged chairs stackable up to 20 high on the floor and the trolley Upholstered four-legged chairs stackable up to 15 high on the floor and the trolley

Certifications: BS EN 1728:2012+AC:2013 - BS EN 1022:2005 - BS EN 16139:2013+AC:2013 - ANSI-BIFMA X5.1 2011/24 - ANSI-BIFMA X5.1 2011/17



Four-Legged Chair with Mesh Back and Plastic Shell 580w x 550d x 795h x 465sh



Four-Legged Chair with Upholstered Seat, Mesh Back and Plastic Shell 580w x 555d x 795h x 485sh



SALMBUS...



Groups 1-7 and Leather

SALMB...

Salto Finishes

Plastic Finishes

Black, suffix .../BK

.../BK

Frame Finishes

Black (Standard), Silver, suffix .../SF, Black Graphite, suffix .../BGF, White, suffix .../WF - Add surcharge for Chrome, suffix .../CF, Blue, suffix .../BUF, Coral, suffix .../CRF, Green, suffix .../GNF, Light Grey, suffix .../LGF, Teal, suffix .../TLF, Yellow, suffix .../YEF

.../SF

../BGF

.../WF

.../CF

../BUF

/CRF

.../GNF

.../LGF

../TLF

../YEF

Salto Options

Arm Options

Plastic Arms, suffix .../PA, add surcharge Painted Black Arms, suffix .../PBA, add surcharge Polished Arms with Black Pads, suffix .../PAB, add surcharge Polished Arms with White Pads, suffix .../PAW, add surcharge

Writing Tablet Options

Painted Black Arms with Left-Hand Writing Tablet, suffix .../WTLH, add surcharge Painted Black Arms with Right-Hand Writing Tablet, suffix .../WTRH, add surcharge

Additional Options

Linking Device for use on Chairs with Arms, suffix .../LDA, add surcharge Basket, suffix .../BAS, add surcharge Trolley, SALT

Please note, four-legged chairs without armrests are supplied as standard with a linking plug for connecting four-legged chairs together.

Arm Options



.../PBA

.../PAB

.../PAW

Writing Tablet .../WTRH

.../LDA

Additional Options

.../BAS SALT

Agile Seating



See page 53

Accompanying Pages

Multi-Purpose Seating

Multi-Purpose: Breathable black mesh back - Black plastic shell - Plastic or upholstered seat - Black nylon five-star base as standard

Writing tablet and linking device available for chairs with armrests

Certifications: BS EN 1728:2012+AC:2013 - BS EN 1022:2005 - BS EN 16139:2013+AC:2013 - ANSI-BIFMA X5.1 2011/24 - ANSI-BIFMA X5.1 2011/17



Five-Star Swivel Chair with Mesh Back and Plastic Shell 700w x 700d x 930h x 600sh



Five-Star Swivel Chair with Upholstered Seat, Mesh Back and Plastic Shell

700w x 700d x 930h x 620sh

SALMBSW...



SALMBSWUS...



Groups 1-7 and Leather

Salto Finishes

Plastic Finishes

Black, suffix .../BK



Base Finishes

Black Nylon (Standard) - Add surcharge for Polished Aluminium, suffix .../PB



Salto Options

Arm Options

Plastic Arms, suffix .../PA, add surcharge
Painted Black Arms, suffix .../PBA, add surcharge
Polished Arms with Black Pads, suffix .../PAB, add surcharge
Polished Arms with White Pads, suffix .../PAW, add surcharge

Writing Tablet Options

Painted Black Arms with Left-Hand Writing Tablet, suffix .../WTLH, add surcharge Painted Black Arms with Right-Hand Writing Tablet, suffix .../WTRH, add surcharge

Arm Options



.../PBA



.../PAB



Writing Tablet



.../WTRH

Accompanying Pages

Multi-Purpose: Suitable for 2 to 5 persons - Six plastic finishes - Plastic shell - Plastic seat and back - Table available in place of seat

Please note, mesh back support not compatible with benching system

Certifications: BS EN 1728:2012+AC:2013 - BS EN 1022:2005 - BS EN 16139:2013+AC:2013



Bench Seating with Plastic Shell 1020 / 1600 / 2040 / 2550w x 565d x 815h x 485sh



Table in Place of Seat

SALBE...

Two Seater, suffix .../2S
One Seat with One Table, suffix .../1S1T

Three Seater, suffix .../3S
Two Seats with One Table, suffix .../2S1T

Four Seater, suffix .../4S
Three Seats with One Table, suffix .../3S1T
Two Seats with Two Tables, suffix .../2S2T

Five Seater, suffix .../5S
Four Seats with One Table, suffix .../4S1T
Three Seats with Two Tables, suffix .../3S2T

Salto Finishes

MFC Table Finishes

Ash, Autumn Cherry, Beech, Chester Oak, English Walnut, Grey, Grey Nebraska Oak, Laurentii Wenge, Natural Nebraska Oak, White



Plastic Finishes

Black, suffix .../BK, Blue, suffix .../BU, Green, suffix .../GN, Grey, suffix .../GR, Red, suffix .../RD, White, suffix .../WH



Salto Options

Arm Options (Individual)

Painted Black Arm Right-Hand, suffix .../PBARH, add surcharge Painted Black Arm Left-Hand, suffix .../PBALH, add surcharge Polished Arm with Black Pad Right-Hand, suffix .../PABRH, add surcharge Polished Arm with Black Pad Left-Hand, suffix .../PABLH, add surcharge Polished Arm with White Pad Right-Hand, suffix .../PAWRH, add surcharge Polished Arm with White Pad Left-Hand, suffix .../PAWLH, add surcharge Refer to page 92 to specify arm configuration

Arm Options (Pair)

Painted Black Arms (Pair), suffix .../PBA, add surcharge Polished Arms with Black Pads (Pair), suffix .../PAB, add surcharge Polished Arms with White Pads (Pair), suffix .../PAW, add surcharge Refer to page 92 to specify arm configuration

Table

Refer to page 92 to specify table configuration

Arm Options .../PBALH .../PABLH .../PAWLH

Accompanying Pages

Multi-Purpose: Suitable for 2 to 5 persons - Six plastic finishes - Plastic shell - Upholstered seat and plastic back - Table available in place of seat Please note, mesh back support not compatible with benching system

Certifications: BS EN 1728:2012+AC:2013 - BS EN 1022:2005 - BS EN 16139:2013+AC:2013



Bench Seating with Upholstered Seat and Plastic Shell 1020 / 1600 / 2040 / 2550w x 565d x 815h x 500sh



Table in Place of Seat

SALBEUS...

Two Seater, suffix .../2S One Seat with One Table, suffix .../1S1T

Three Seater suffix .../3S Two Seats with One Table, suffix .../2S1T

Four Seater, suffix .../4S Three Seats with One Table, suffix .../3S1T Two Seats with Two Tables, suffix .../2S2T

Five Seater, suffix \dots /5S Four Seats with One Table, suffix \dots /4S1T Three Seats with Two Tables, suffix .../3S2T

Salto Finishes

MFC Table Finishes

Ash, Autumn Cherry, Beech, Chester Oak, English Walnut, Grey, Grey Nebraska Oak, Laurentii Wenge, Natural Nebraska Oak, White



















White

Plastic Finishes

Add £0 for Black, suffix .../BK, Blue, suffix .../BU, Green, suffix .../GN, Grey, suffix .../GR, Red, suffix .../RD, White, suffix .../WH

Salto Options













Arm Options (Individual)

Painted Black Arm Right-Hand, suffix .../PBARH, add £42 Painted Black Arm Left-Hand, suffix .../PBALH, add £42 Polished Arm with Black Pad Right-Hand, suffix .../PABRH, add $\pounds61$ Polished Arm with Black Pad Left-Hand, suffix .../PABLH, add $\pounds61$ Polished Arm with White Pad Right-Hand, suffix .../PAWRH, add £78 Polished Arm with White Pad Left-Hand, suffix .../PAWLH, add £78 Refer to page 92 to specify arm configuration

Arm Options (Pair)

Painted Black Arms (Pair), suffix .../PBA, add £81 Polished Arms with Black Pads (Pair), suffix .../PAB, add $\mathfrak{L}117$ Polished Arms with White Pads (Pair), suffix .../PAW, add £150 Refer to page 92 to specify arm configuration

Table

Refer to page 92 to specify table configuration

Arm Options







.../PBALH

.../PABLH

.../PAWLH

Accompanying Pages

Multi-Purpose: Suitable for 2 to 5 persons - Six plastic finishes - Plastic shell - Upholstered seat and back - Table available in place of seat Please note, mesh back support not compatible with benching system

Certifications: BS EN 1728:2012+AC:2013 - BS EN 1022:2005 - BS EN 16139:2013+AC:2013



Bench Seating with Upholstered Seat and Back and Plastic Shell 1020 / 1600 / 2040 / 2550w x 565d x 815h x 500sh



Table in Place of Seat

SALBEUSUB...

Two Seater, suffix .../2S
One Seat with One Table, suffix .../1S1T

Three Seater, suffix .../3S
Two Seats with One Table, suffix .../2S1T

Four Seater, suffix .../4S
Three Seats with One Table, suffix .../3S1T
Two Seats with Two Tables, suffix .../2S2T

Five Seater, suffix .../5S
Four Seats with One Table, suffix .../4S1T
Three Seats with Two Tables, suffix .../3S2T

Salto Finishes

MFC Table Finishes

Ash, Autumn Cherry, Beech, Chester Oak, English Walnut, Grey, Grey Nebraska Oak, Laurentii Wenge, Natural Nebraska Oak, White

Ash

Autumn Cherry Beech

Chester

Engli

Grey

ey .

Grey Nebraska Oak Laurentii Wenge Natural Nebraska Oak

White

Plastic Finishes

Black, suffix /BK, White, suffix /WH

.../BK

.../WH

Salto Options

Arm Options (Individual)

Painted Black Arm Right-Hand, suffix .../PBARH, add surcharge
Painted Black Arm Left-Hand, suffix .../PBALH, add surcharge
Polished Arm with Black Pad Right-Hand, suffix .../PABRH, add surcharge
Polished Arm with Black Pad Left-Hand, suffix .../PABRH, add surcharge
Polished Arm with White Pad Right-Hand, suffix .../PAWRH, add surcharge
Polished Arm with White Pad Left-Hand, suffix .../PAWLH, add surcharge
Refer to page 92 to specify arm configuration

Arm Options (Pair)

Painted Black Arms (Pair), suffix .../PBA, add surcharge Polished Arms with Black Pads (Pair), suffix .../PAB, add surcharge Polished Arms with White Pads (Pair), suffix .../PAW, add surcharge Refer to page 92 to specify arm configuration

Table

Refer to page 92 to specify table configuration

Arm Options



.../PBALH



.../PABLH



.../PAWLH

Accompanying Pages

Multi-Purpose Seating

How to Specify

The table can be placed in various positions on the bench.

At point of ordering please specify the relevant configuration code as seen below.

Possible arm locations are shown below in red.

Key

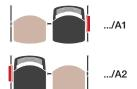
Arm

Seat

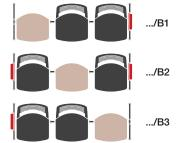


Table

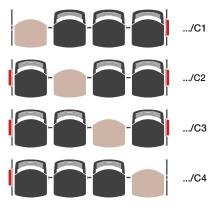
One Seat with One Table



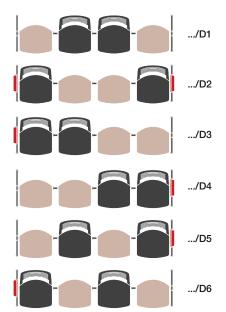
Two Seats with One Table



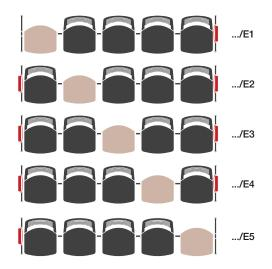
Three Seats with One Table



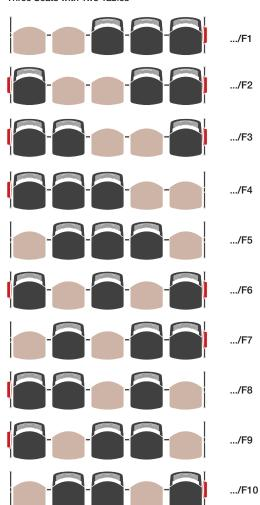
Two Seats with Two Tables



Four Seats with One Table



Three Seats with Two Tables



Hampton

Multi-Purpose Seating



The design of Hampton presents an elegant and stylish multi-purpose chair, suitable for breakout spaces, leisure environments, meeting rooms and boardrooms. Upholstered in your choice of fabric, the seat is offered on a four-legged wooden base or a four-star aluminium base with castors or glides. An integrated tilt mechanism is used with the four-star base to further enhance the chairs functionality and comfort.



Hampton

Multi-Purpose Seating

Multi-Purpose: Upholstered seat/back - CMHR foam - Wooden four-legged frame or four-star swivel base Six wooden frame finishes on wooden four-legged chair - Tilt mechanism supplied on four-star swivel chair



Wooden Four-Legged Chair with Upholstered Seat/Back

545w x 575d x 835h x 455sh





Four-Star Swivel Chair with **Upholstered Seat/Back** 665w x 665d x 875h x 515sh



HAMSW



Upholstered Chair: Groups 1-7 and Leather

Groups 1-7 and Leather

Hampton Finishes

Wooden Frame Finishes

Ash (Standard), suffix .../ASL
Add surcharge for Stained Walnut, suffix .../WAL, Stained Espresso, suffix .../ESL, Stained Wenge, suffix .../WEL, Stained Black, suffix .../BKL, White, suffix .../WHL













Hampton Options

Contrasting Seat Pad

Contrasting Seat Pad, suffix .../CSP, add surcharge

Castor Options for Swivel Chairs

Glides, suffix \dots /G, add surcharge

Contrasting Seat Pad



.../CSP

Castor Options



.../G

Accompanying Pages

Pablo

Multi-Purpose Seating



Pablo takes the design of a conventional multi-purpose chair and injects an elegant flair, making it suitable for both breakout areas and meeting points. The plywood shell is wrapped with CMHR foam and fully upholstered to provide a comfortable seating solution mounted on a metal or wooden four-legged base available in a number of finishes. Pablo can be further enhanced with an option that includes arm rests within an embracing back surround.



Pablo

Multi-Purpose Seating

Multi-Purpose: Upholstered seat/back/arms - CMHR foam - Metal or wooden frame - Eleven painted metal frame finishes on metal four-legged chairs Six wooden frame finishes on wooden four-legged chair



Metal Four-Legged Chair with **Upholstered Seat/Back**

500w x 545d x 780h x 480sh



PAB...



Metal Four-Legged Chair with Upholstered Seat/Back/Arms 525w x 545d x 780h x 480sh

PABA...



Wooden Four-Legged Chair with **Upholstered Seat/Back**

510w x 545d x 785h x 485sh



PABWL...



Wooden Four-Legged Chair with Upholstered Seat/Back/Arms 525w x 545d x 785h x 485sh



Upholstered Chair: Groups 1-7 and Leather

Groups 1-7 and Leather

Upholstered Chair with Arms: Groups 1-7 and Leather

Groups 1-7 and Leather

Pablo Finishes

Metal Frame Finishes

Silver, suffix .../SF, Black Graphite, suffix .../BF, Blue, suffix .../BF, Blue, suffix .../BF, Blue, suffix .../BF, Black, suffix .../BF, Blue, suffix .../ Coral, suffix .../CRF, Green, suffix .../GNF, Light Grey, suffix .../LGF, Teal, suffix .../TLF, Yellow, suffix .../YEF

.../SF

.../BGF

.../WF

















Wooden Frame Finishes

Beech, suffix .../BEL

Add surcharge for Stained Walnut, suffix .../WAL, Stained Espresso, suffix .../ESL, Stained Wenge, suffix .../WEL, Stained Black, suffix .../WHL











.../WHL

Pablo Options

Two-Tone Upholstery Options

Two-Tone Upholstery, suffix .../TT, add surcharge

Fabric Selection Reference

A: Inner Shell B: Outer Shell C: Seat

When multiple fabric bands are specified, the unit price will reflect the highest fabric band requested.

Matching Stool




See page 126

Accompanying Pages

Norden

Multi-Purpose Seating



Norden subtly combines a slender, modern design with classical undertones. The ergonomically shaped polyurethane foam seat shell is fully upholstered to create a supremely comfortable chair. The chair is offered with three different four-legged base options which include black polypropylene, metal, or solid wood. The metal base is available in 11 epoxy-coated paint finishes and the solid wood base is available in ash, walnut, espresso, wenge, black or white, adding a truly organic feel to complement any reception, waiting or working area.



Norden

Multi-Purpose Seating

Multi-Purpose: Upholstered seat/back/arms - Injection moulded foam - Plastic, wooden or metal frame - Black polypropylene frame on plastic four-legged chairs Six solid wood frame finishes on wooden four-legged chairs - Eleven metal frame finishes on metal four-legged chairs - Protective felt glides



Plastic Four-Legged Chair with Upholstered Seat/Back/Arms 580w x 555d x 840h x 480sh

NOR...



Wooden Four-Legged Chair with Upholstered Seat/Back/Arms

580w x 550d x 835h x 480sh



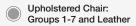


Metal Four-Legged Chair with Upholstered Seat/Back/Arms

580w x 550d x 845h x 490sh



NORML...



Groups 1-7 and Leather

Norden Finishes

Wooden Frame Finishes

Ash, suffix .../ASL

Add surcharge for Stained Walnut, suffix .../WAL, Stained Espresso, suffix .../ESL, Stained Wenge, suffix .../WEL, Stained Black, suffix .../WHL















Metal Frame Finishes

Silver, suffix .../SF, Black Graphite, suffix .../BF, White, suffix .../WF - Add surcharge for Chrome Effect, suffix .../CF, Black, suffix .../BF, Blue, suffix .../BF, Blue, suffix .../BF, Black Graphite, suffix .../B Coral, suffix .../CRF, Green, suffix .../GNF, Light Grey, suffix .../LGF, Teal, suffix .../TLF, Yellow, suffix .../YEF

.../SF



























Norden Options

Two-Tone Upholstery Options

Two-Tone Upholstery, suffix .../TT, add surcharge

Fabric Selection Reference




When multiple fabric bands are specified, the unit price will reflect the highest fabric band requested.

Accompanying Pages

Form

Multi-Purpose Seating



Italian designed, Form's smooth contour represents the balance of classic profiles with modern environments. Available in six warming colour finishes, the responsibly sourced polypropylene shell can be supported by dark grey or white polypropylene legs or, for a more organic appearance, a wooden four-legged frame is available, subtly introducing a natural texture to the surrounding space.



Multi-Purpose: Six polypropylene plastic shell finishes - Available with or without an upholstered seat - Polypropylene or wooden leg frame Two polypropylene leg finishes on plastic four-legged chairs - Six solid wood frame finishes on wooden four-legged chairs

Certifications: EN 16139:2013+AC:2013



Plastic Four-Legged Chair with Plastic Shell

600w x 510d x 810h x 460sh

FRM...



Plastic Four-Legged Chair with Upholstered Seat and Plastic Shell

600w x 510d x 810h x 460sh



FRMUS...



Wooden Four-Legged Chair with Plastic Shell

600w x 510d x 810h x 460sh

FRMWL...



Wooden Four-Legged Chair with Upholstered Seat and Plastic Shell

600w x 510d x 810h x 460sh



FRMWLUS...



Upholstered Seat: Groups 1-7 and Leather Groups 1-7 and Leather

Form Finishes

Plastic Shell Finishes

Blue, suffix .../BU, Dark Grey, suffix .../DG, Green, suffix .../GN, Red, suffix .../RD, White, suffix .../WH, Yellow, suffix .../YE













Plastic Frame Finishes

Dark Grey, suffix .../DGPL, White, suffix .../WHPL



.../WHPL

Wooden Frame Finishes

Beech, suffix .../BEL

Add surcharge for Stained Walnut, suffix .../WAL, Stained Espresso, suffix .../ESL, Stained Wenge, suffix .../WEL, Stained Black, suffix .../WHL













Accompanying Pages

Bill

Multi-Purpose Seating



Since introducing Bill to the product portfolio, it has fast become one of our best sellers. The ergonomically moulded polypropylene shell provides superior comfort without detracting from the minimal form of the design. The chairs versatility is compounded by the choice of ash, walnut, espresso, wenge, black or white wooden frame, ten exciting plastic shell colours or a fully upholstered option. Together these options offer a solution to numerous interiors and design requirements, in a number of environments.



Bill

Multi-Purpose Seating

Multi-Purpose: High quality robust construction - 100% polypropylene shell - Ten plastic shell finishes - Plastic shell or upholstered chair - CMHR foam Six solid wood frame finishes - Protective feet



Wooden Four-Legged Chair with Plastic Shell

470w x 505d x 760h x 470sh

BIL...



Wooden Four-Legged Chair with Upholstered Seat/Back

480w x 515d x 785h x 480sh



BILUP...



Upholstered Chair: Groups 1-7 and Leather Groups 1-7 and Leather

Bill Finishes

Plastic Finishes - Not available on fully upholstered chair

Black, suffix .../BK, Blue, suffix .../BU, Green, suffix .../GN, Light Grey, suffix .../LG, Orange, suffix .../OG, Pink, suffix .../PK, Red, suffix .../RD, Sage, suffix .../SG, Taupe, suffix .../TP, White, suffix .../WH

.../BK .../BU .../GN .../LG .../OG .../PK .../RD .../SG .../TP .../WH

Wooden Frame Finishes

Ash, suffix .../ASL

Add surcharge for Stained Walnut, suffix .../WAL, Stained Espresso, suffix .../ESL, Stained Wenge, suffix .../WEL, Stained Black, suffix .../WHL



Bill Options

Two-Tone Upholstery Options

Two-Tone Upholstery, suffix .../TT, add surcharge Single Colour Contrasting Buttons, suffix .../CB, add surcharge

Fabric Selection Reference



When multiple fabric bands are specified, the unit price will reflect the highest fabric band requested.

Matching Stool



See page 132

Accompanying Pages

Ben

Multi-Purpose Seating



A harmonious combination of both traditional and modern, Ben blends comfort with style. A robust aluminium seat plate supports rounded wooden legs that are available in a beech, walnut, espresso, wenge, black or white finish. Above this sits an extremely durable, ergonomically moulded, polypropylene shell that is available in ten vibrant colours or upholstered in your choice of fabric. These options allow Ben to be personalised to fit many modern office and leisure environments including meeting rooms, breakout areas, bars/restaurants, waiting rooms and conference facilities.



Ben

Multi-Purpose Seating

Multi-Purpose: High quality robust construction -100% polypropylene shell - Ten plastic shell finishes - Plastic shell or upholstered chair - CMHR foam Six solid wood frame finishes with rounded profile - Protective feet



Wooden Four-Legged Chair with Plastic Shell

470w x 490d x 780h x 480sh

BEN...



Wooden Four-Legged Chair with Upholstered Seat/Back

480w x 505d x 805h x 505sh



BENUP...



Upholstered Chair: Groups 1-7 and Leather Groups 1-7 and Leather

Ben Finishes

Plastic Finishes - Not available on fully upholstered chair

Black, suffix .../BK, Blue, suffix .../BU, Green, suffix .../GN, Light Grey, suffix .../LG,

Orange, suffix .../OG, Pink, suffix .../PK, Red, suffix .../RD, Sage, suffix .../SG, Taupe, suffix .../TP, White, suffix .../WH

.../BK

.../BU

../GN

.../LG

.../OG

.../PK

./RD

.../SG

.../TP

.../WH

Wooden Leg Finishes

Beech, suffix .../BEL

Add surcharge for Stained Walnut, suffix .../WAL, Stained Espresso, suffix .../ESL, Stained Wenge, suffix .../WEL, Stained Black, suffix .../WHL



.../WAL

.../WHL

Ben Options

Two-Tone Upholstery Options

Two-Tone Upholstery, suffix .../TT, add surcharge Single Colour Contrasting Buttons, suffix .../CB, add surcharge

Fabric Selection Reference



When multiple fabric bands are specified, the unit price will reflect the highest fabric band requested

Accompanying Pages

Aura

Multi-Purpose Seating



Aura possesses an authentic sense of nature with its high-quality solid beech wooden frame, available in 6 wood stain finishes. For user comfort and personalisation, the seat features an upholstered CMHR foam seat pad. The stool variant carries the same wooden frame design with the addition of a supporting footrest.



Aura

Multi-Purpose Seating

Multi-Purpose: Upholstered seat pad - CMHR foam - Six solid wood frame finishes



Wooden Four-Legged Chair with Upholstered Seat 445w x 465d x 750h x 485sh

AUR...

Upholstered Seat Pad: Groups 1-7 and Leather Groups 1-7 and Leather

Aura Finishes

Wooden Frame Finishes

Beech, suffix .../BEL

Add surcharge for Stained Walnut, suffix .../WAL, Stained Espresso, suffix .../ESL, Stained Wenge, suffix .../WEL, Stained Black, suffix .../WHL













Matching Stool



See page 136

Accompanying Pages

Latte

Multi-Purpose Seating



Latte is an exciting take on a traditional classic. Sturdy and robust, Latte offers a versatile seating option for a variety of different settings and applications. The moulded ABS seat and back frame, available in five different colour options, sits on a high-quality solid wooden frame. Latte fits harmoniously into numerous different office and leisure environments including bars, restaurants, meeting rooms, cafeterias and breakout areas.



Latte

Multi-Purpose Seating

Multi-Purpose: Moulded ABS seat and back - High quality construction - Five ABS finishes - Solid beech four-legged frame - Protective feet



Wooden Four-Legged Chair with Plastic Seat and Back

425w x 470d x 800h x 460sh

LAT...

Latte Finishes

ABS Finishes

Black, suffix .../BK, Green, suffix .../GN, Red, suffix .../RD, White, suffix .../WH, Yellow, suffix .../YE



Accompanying Pages

Qualifies for Chair in a Box Delivery Service, see page 8

Explorer

Multi-Purpose Seating



Explorer is an elegant and stackable multi-purpose chair, suitable for interior and exterior spaces. It's contemporary moulded shape can be constructed using the innovative and sustainable Rinasco® material with 100% recycled polymers, available in three subtle colours or a polypropylene/glass fibre blend, with four inspiring colour options. The materials Anti-UV protection supports outdoor use, offering a durable, comfortable and light option for outdoor dining environments. Chairs with and without the fixed support arm can be stacked up to 4 chairs high when not in use and further comfort can be achieved with the integration of an optional upholstered seat pad.



Multi-Purpose Standard: 100% Polypropylene - Four standard plastic finishes - Anti-UV Treatment - With or without arms - With or without upholstered seat pad Stackable up to 4 chairs high

Multi-Purpose Rinasco®: 100% Recycled Plastic (50% regenerated industrial scrap polymers, 50% recycled consumer polymers) - Three plastic finishes Anti-UV Treatment - With or without arms - With or without upholstered seat pad - Stackable up to 4 chairs high



-Legged Chair with **Plastic Shell** 500w x 545d x 795h x 475sh

Four-Legged Chair with **Plastic Shell and Fixed Arms** 585w x 560d x 795h x 475sh



Four-Legged Chair with **Upholstered Seat and Plastic Shell** 500w x 545d x 795h x 480sh



Four-Legged Chair with **Upholstered Seat, Plastic Shell** and Fixed Arms 585w x 560d x 795h x 480sh

EXPAUS...

EXP...

EXPA...



EXPUS...

Upholstered Seat Pad: Groups 1-7 and Leather Groups 1-7 and Leather

Explorer Finishes

Standard Plastic Finishes

Teal, suffix .../TL, Pink, suffix .../PK, White, suffix .../WH, Green, suffix .../GN

.../TL







Rinasco® Plastic Finishes (100% Recycled Content and Recyclable)

Blue, suffix .../BU, Black, suffix .../BK, Grey, suffix .../GR







Explorer Options

Underseat Cover Options Underseat Cover, suffix .../USC, add surcharge

Underseat



/USC

Ace

Stools



Designed by Claudio Bellini, the Ace stool is inspired by a graceful design that follows an endless loop, creating a unique visual alliance between the upholstery and single-shell frame. The open lumbar area and flexible back supports users, providing relaxed comfort when seated. Designed for the modern environment, the Ace stool is available with a sled or draughtsman base providing flexibility for multiple applications.



Stools

Stool: Designed by Claudio Bellini - Inner structure of back cushion fits closely to human body curve - Distinctive open lumbar design Black or grey polypropylene shell - Black frame as standard on sled base stools specified with black plastic Grey frame (RAL 7035) as standard on sled base stools specified with Grey plastic - Integrated footrest

Draughtsman: Designed by Claudio Bellini - Inner structure of back cushion fits closely to human body curve - Distinctive open lumbar design Black or grey polypropylene shell - Black or grey five-star base - Integrated footrest



Black Sled Stool with **Upholstered Seat and Back and Black Plastic Shell**

565w x 590d x 1140h x 800sh



ACESTSBB



Grey Sled Stool with Upholstered Seat and Back and **Grey Plastic Shell**

565w x 590d x 1140h x 800sh



ACESTSBG



Black Five-Star Draughtsman Chair with Upholstered Seat and **Back and Black Plastic Shell**

660w x 660d x 1065h x 725sh



ACEDB



Grey Five-Star Draughtsman Chair with Upholstered Seat and Back and Grey Plastic Shell

660w x 660d x 1065h x 725sh



ACEDG



Upholstered Stool: Groups 1-7 and Leather Groups 1-7 and Leather

Ace Finishes

Frame Finishes for Sled Base Stools

Black (Standard), Grey (Standard), Silver, suffix .../SF, Black Graphite, suffix .../SF, White, suffix .../WF - Add surcharge for Chrome Effect, suffix .../CF, Blue, suffix .../BUF, Coral, suffix .../CRF, Green, suffix .../GNF, Light Grey, suffix .../LGF, Teal, suffix .../TLF, Yellow, suffix .../YEF

.../SF

.../BGF

.../WF

.../CF

.../BUF

.../CRF

.../GNF

.../LGF

.../TLF

.../YEF

Ace Options

Arm Options for Draughtsman Chair

Black Fixed Arms, suffix \dots /BFA, add surcharge Grey Fixed Arms, suffix .../GFA, add surcharge

Arm Options



/BFA



/GFA

Multi-Purpose Seating



See page 65

Accompanying Pages

Qualifies for Chair in a Box Delivery Service, see page 8

Escape

Stools



The Escape stool offers a high level of comfort and support, without compromising on style or functionality. It is built around a sturdy steel or wooden frame with an integral footrest. The seat shell is constructed of plywood, covered with a soft, cushioned fire-retardant foam before being upholstered in a choice of fabrics. The steel version is available in silver, black, black graphite, white or a range of colourful epoxy coated frame colours, as well as the standard chrome finish. The wooden legged version is available in six wooden finishes, beech, walnut, espresso, wenge, black or white. A stylish, comfortable and extremely practical solution for many workplace and leisure environments.



Escape

Stools

Stools: Stylish, modern design - Upholstered seat/back - Moulded plywood shell - CMHR foam - Integrated footrest
Chrome 12mm wire frame sled base with Protective Feet as standard on sled stools - Six solid wood frame finishes on wooden four-legged stools



Sled Stool with **Upholstered Seat/Back** 505w x 490d x 965h x 790sh



Wooden Four-Legged Stool with Upholstered Seat/Back 495w x 490d x 975h x 780sh

ESCST

Upholstered Stool: Groups 1-7 and Leather Groups 1-7 and Leather

Escape Finishes

Frame Finishes

Chrome (Standard), Silver, suffix .../SF, Black Graphite, suffix .../BGF, White, suffix .../WF

Add surcharge for Black, suffix .../BF, Blue, suffix .../CRF, Green, suffix .../CRF, Green, suffix .../CRF, Teal, suffix .../CRF, Te

.../SF

.../BGF

.../WF

.../BF

.../BUF

../CRF

ESCSTWL...

.../GNF

.../LGF

.../TLF

.../YEF

Wooden Frame Finishes

Beech, suffix .../BEL

Add surcharge for Stained Walnut, suffix .../WAL, Stained Espresso, suffix .../WEL, Stained Wenge, suffix .../WEL, Stained Black, suffix .../WHL











.../WHL

Matching Chair




See page 157

Accompanying Pages

Qualifies for Chair in a Box Delivery Service, see page 8

Zen

Stools



Like its chair variant, the Zen stool, designed by Paolo Lucidi and Luca Pevere, is adaptable with eight vibrant colour options and two base variations. With its fun, figure embracing character, it delivers unique style to breakout areas, bars and bistros. For further comfort, an upholstered seat pad is available.



Zen

Stools

Stools: Designed by Paolo Lucidi and Luca Pevere - Fixed height stool - 100% polypropylene shell - Fixet class virgin material - Eight plastic finishes

High quality robust construction - With or without an upholstered seat - 16mm tubular chromed 4 legged frame with protective adjustable feet

Plastic stools stackable up to 4 stools high - Upholstered stools stackable up to 3 stools high



Four-Legged Stool with Plastic Shell 560w x 530d x 1090h x 760sh

Groups 1-7 and Leather



Four-Legged Stool with **Upholstered Seat and Plastic Shell** 560w x 530d x 1090h x 770sh



Sled Stool with Plastic Shell 560w x 520d x 1080h x 770sh



Sled Stool with **Upholstered Seat and Plastic Shell** 560w x 520d x 1080h x 780sh



ZENSTSBUS...

ZENST...



Groups 1-7 and Leather

ZENSTUS...

Zen Finishes

Plastic Finishes

Black, suffix .../BK, Blue, suffix .../BU, Green, suffix .../GR, Grey, suffix .../GR, Orange, suffix .../PD, Sand, suffix .../SD, White, suffix .../WH

.../BK

.../BU

.../GN

.../GR

.../OG

ZENSTSB...

.../RD

.../SD

.../WH

Matching Chairs



See page 73

Stools



Multiply offers a modern sleek design with the choice of a tubular chrome four-legged frame, a chrome sled-frame or a chrome swivel base. The seat shell is available in multiple wood finishes with the choice of an open or closed back. Further personalisation and customisation can be integrated into the finished design by selecting the fully upholstered version of the seat shell which can be finished in your choice of fabric. Furthermore, the sled base and four-legged frame can be specified in chrome or 10 epoxy-coated paint finishes. Multiply possesses simplicity, making it adaptable to a multitude of uses and environments.



Stools

Stools: Fixed height stool - Three moulded plywood shell finishes - With or without an open back - Plywood shell or upholstered - CMHR foam

16mm tubular chrome four-legged frame as standard - Integrated footrest - Protective feet - Stackable up to 5 stools high (non stacking when upholstered)



Four-Legged Stool with Wooden Shell

470w x 505d x 920h x 750sh

MULST...



Open Back Four-Legged Stool with Wooden Shell 470w x 505d x 920h x 750sh

MULSTO...



Four-Legged Stool with **Upholstered Seat/Back** 470w x 515d x 925h x 770sh





Upholstered Stool: Groups 1-7 and Leather Groups 1-7 and Leather

Multiply Finishes

Shell Finishes - Not available on fully upholstered stool

Beech, suffix .../BE - Add surcharge for Stained Wenge, suffix .../WE, White, suffix .../WH







Frame Finishes

Chrome (Standard), Silver, suffix .../SF, Black Graphite, suffix .../BGF, White, suffix .../WF

Add surcharge for Black, suffix .../BF, Blue, suffix .../BF, Coral, suffix .../CRF, Green, suffix .../GNF, Light Grey, suffix .../LGF, Teal, suffix .../TLF, Yellow, suffix .../YEF























Matching Chairs



See page 75

Accompanying Pages

Qualifies for Chair in a Box Delivery Service, see page 8

Stools

Stools: Fixed height stool - Three moulded plywood shell finishes - With or without an open back - CMHR foam - Plywood shell or upholstered 11mm chrome sled frame as standard - Integrated footrest - Protective feet - Stackable up to 5 stools high (non stacking when upholstered)



Sled Stool with Wooden Shell 530w x 475d x 900h x 755sh

Open Back Sled Stool with Wooden Shell 530w x 475d x 900h x 755sh



Sled Stool with Upholstered Seat/Back 530w x 475d x 905h x 775sh

MULSTSB...

MULSTSBO...





Upholstered Stool: Groups 1-7 and Leather Groups 1-7 and Leather

Multiply Finishes

Shell Finishes - Not available on fully upholstered stool

Beech, suffix \dots /BE - Add surcharge for Stained Wenge, suffix \dots /WE, White, suffix \dots /WH



Frame Finishes

Chrome (Standard), Silver, suffix .../SF, Black Graphite, suffix .../BGF, White, suffix .../WF

Add surcharge for Black, suffix .../BF, Blue, suffix .../CRF, Green, suffix .../CRF, Light Grey, suffix .../LGF, Teal, suffix .../LF, Yellow, suffix .../YEF



Matching Chairs

See page 75

Accompanying Pages

Qualifies for Chair in a Box Delivery Service, see page ${\bf 8}$

Stools

Stools: Height adjustable stool - Three moulded plywood shell finishes - With or without an open back - Plywood shell or upholstered - CMHR foam Chrome pedestal base - Integrated footrest



Swivel Stool with Wooden Shell $385w \times 435d \times 940h \times 770sh$

9

Open Back Swivel Stool with Wooden Shell 385w x 435d x 940h x 770sh

MULSTSWO...



Swivel Stool with Upholstered Seat/Back 385w x 445d x 945h x 790sh

MULSTSWUP

MULSTSW...

Upholstered Stool: Groups 1-7 and Leather

Groups 1-7 and Leather

Multiply Finishes

Shell Finishes - Not available on fully upholstered stool

Beech, suffix .../BE - Add surcharge for Stained Wenge, suffix .../WE, White, suffix .../WH







Matching Chairs



See page 75

Accompanying Pages

Qualifies for Chair in a Box Delivery Service, see page ${\bf 8}$

Vice Versa

Stools



The Vice Versa stool is an innovative product with distinctive lines, designed by Alberto Basaglia and Natalia Rota Nodari. It is assembled without screws and features a patented interlocking system that keeps costs to a minimum and facilitates disposal at the end of life. Vice Versa is a multi-purpose stool with a design that combines function, style and strength. The seat and backrest are injection moulded using fireproof polypropylene and are available in six colours, whilst the frame is made from steel wire and can be either chrome plated or epoxy coated in a silver, black, black graphite, white or our new colour finishes. When combined together, the possibilities for customisation are exceptional, delivering a stool suitable for a variety of tasks and environments.



Vice Versa

Stools

Stools: Designed by Basaglia and Nodari - Fixed height stool - Injection moulded polypropylene seat and back With or without upholstered seat and back pads - Six injection moulded polypropylene shell finishes - Protective anti UV treatment

11mm chromed wire skid frame as standard - Protective glides - Stackable up to 4 stools high

Certifications: BS EN 13761:2002 - BS EN 15373:2007 - BS EN 1728:2001 - BS EN 1022:2005 - BS EN 16139:2013 (E)



Sled Stool with Plastic Shell

565w x 605d x 1085h x 730sh



Sled Stool with Upholstered Seat and Plastic Shell 565w x 605d x 1085h x 730sh

VICSTUS...



Sled Stool with Upholstered Seat and Back and Plastic Shell 565w x 605d x 1085h x 730sh



VICSTUSUB...

Upholstered Seat:

VICST...

Groups 1-7 and Leather

Groups 1-7 and Leather

Groups 1-7 and Leather

Upholstered Seat and Back:

Groups 1-7 and Leather

Vice Versa Finishes

Plastic Finishes

Black, suffix .../BK, Blue, suffix .../BU, Green, suffix .../GN, Grey, suffix ../GR, Red, suffix .../RD, White, suffix .../WH















Frame Finishes

Chrome (Standard), Silver, suffix \dots /SF, Black Graphite, suffix \dots /BGF, White, suffix \dots /WF

Add surcharge for Black, suffix .../BF, Blue, suffix .../BF, Coral, suffix .../CRF, Green, suffix .../GNF, Light Grey, suffix .../LGF, Teal, suffix .../TLF, Yellow, suffix .../YEF

.../SF



















Vice Versa Options

Linking Options

Linking Device (Pair), suffix .../LD, add surcharge

Linking Options



.../LD

Matching Chair

See page 79

Vice Versa

Stools

Stools: Designed by Basaglia and Nodari - Fixed height stool - Injection moulded polypropylene seat and back - Integral arms With or without upholstered seat and back pads - Six injection moulded polypropylene shell finishes - Protective anti UV treatment

11mm chromed wire skid frame as standard - Protective glides - Stackable up to 4 stools high

Certifications: BS EN 13761:2002 - BS EN 15373:2007 - BS EN 1728:2001 - BS EN 1022:2005 - BS EN 16139:2013 (E)



Sled Stool with Plastic Shell and Fixed Arms

570w x 605d x 1085h x 730sh

VICSTA...



Sled Stool with Upholstered Seat, Plastic Shell and Fixed Arms 570w x 605d x 1085h x 730sh

VICSTAUS...



Sled Stool with Upholstered Seat and Back, Plastic Shell and **Fixed Arms**

570w x 570d x 1085h x 730sh



VICSTAUSUB...

Upholstered Seat: Groups 1-7 and Leather Groups 1-7 and Leather

Upholstered Seat and Back: Groups 1-7 and Leather

Groups 1-7 and Leather

Vice Versa Finishes

Plastic Finishes

Black, suffix .../BK, Blue, suffix .../BU, Green, suffix .../GN, Grey, suffix .../GR, Red, suffix .../RD, White, suffix .../WH

.../BU .../GN .../GR .../WH .../BK .../RD

Frame Finishes

Chrome (Standard), Silver, suffix .../SF, Black Graphite, suffix .../BGF, White, suffix .../WF

Add surcharge for Black, suffix .../BF, Blue, suffix .../BF, Coral, suffix .../CRF, Green, suffix .../GNF, Light Grey, suffix .../LGF, Teal, suffix .../TLF, Yellow, suffix .../YEF

.../SF .../BGF .../WF .../BF .../BUF .../CRF .../GNF .../LGF .../TLF .../YEF

Vice Versa Options

Linking Options

Linking Device (Pair), suffix .../LD, add surcharge

Linking Options



.../LD

Matching Chair



See page 79

Focus

Stools



Like its chair variant, the Focus stool has a traditional, understated style, embracing comfort and performance. The high quality 20mm tubular four-legged frame is finished in chrome and provides a functional and robust platform for this affordable stool. Partnered with the injection moulded seat and back, available in a choice of four vivid colours, this stool delivers a functional solution for a diverse range of applications.



Focus

Stools

Stools: Fixed height stool - High quality robust construction - Injection moulded polypropylene seat and back - Four plastic finishes 20mm chrome tubular four-legged frame - Integrated footrest - Protective feet - Stackable up to 3 stools high



Four-Legged Stool with Plastic Shell 540w x 585d x 1115h x 775sh

FOCST...

Focus Finishes

Plastic Finishes

Black, suffix \dots /BK, Orange, suffix \dots /OG, Red, suffix \dots /RD, White, suffix \dots /WH










Matching Chair



See page 82

Pablo

Stools



With its refreshingly contemporary appeal, Pablo Stool is set to add sophistication to any environment. From its refined aesthetic to its stable build, this is a stool that promises excellence and comfort for users. To complement its multi-purpose chair variant, the stool is available on either a metal or wooden four-legged frame with an integrated footrest for further seated satisfaction.



Stools

Stool: Fixed height stool - Upholstered seat/back/arms - CMHR foam - Metal or wooden frame - Eleven painted metal frame finishes on metal four-legged chairs Six wooden frame finishes on wooden four-legged chair - Integrated footrest



Metal Four-Legged Stool with Upholstered Seat/Back

510w x 555d x 1045h x 740sh



PABST...



Metal Four-Legged Stool with Upholstered Seat/Back/Arms 550w y 555d y 1045h y 740sh



550w x 555d x 1045h x 740sh



Wooden Four-Legged Stool with Upholstered Seat/Back

510w x 555d x 1045h x 740sh



PABSTWL...



Wooden Four-Legged Stool with Upholstered Seat/Back/Arms 550w x 555d x 1045h x 740sh



PABSTAWL...



Pablo Finishes

Metal Frame Finishes for PABST and PABSTA

Silver, suffix .../SF, Black Graphite, suffix .../BGF, White, suffix .../WF - Add surcharge for Chrome Effect, suffix .../CF, Black, suffix .../BF, Blue, suffix .../BUF, Coral, suffix .../CRF, Green, suffix .../CNF, Light Grey, suffix .../LGF, Teal, suffix .../TLF, Yellow, suffix .../YEF

Metal Footrest Finishes for PABSTWL and PABSTAWL

Silver, suffix .../SF, Black Graphite, suffix .../BGF, White, suffix .../WF - Add surcharge for Chrome Effect, suffix .../CF, Black, suffix .../BF, Blue, suffix .../BUF, Coral, suffix .../CRF, Green, suffix .../CNF, Light Grey, suffix .../LGF, Teal, suffix .../TLF, Yellow, suffix .../YEF

.../SF

.../BGF

.../WF

.../CF

102















Wooden Frame Finishes for PABSTWL and PABSTAWL

Beech, suffix .../BEL

Add surcharge for Stained Walnut, suffix .../WAL, Stained Espresso, suffix .../ESL, Stained Wenge, suffix .../WEL, Stained Black, suffix .../BKL, White, suffix .../WHL



.../WAL









Pablo Options

Two-Tone Upholstery Options

Two-Tone Upholstery, suffix .../TT, add surcharge

Fabric Selection Reference




When multiple fabric bands are specified, the unit price will reflect the highest fabric band requested.

Matching Chair



See page 95



Vegas displays an appealing quality of strength and luxury, earning itself a powerful status in leisure and breakout environments. The seat features a higher backrest than most bar and breakout stools, providing users with a satisfying support, especially when seated for longer periods as workspaces become more agile, with employees opting to use non-conventional work areas.



Stools: Upholstered seat/back - CMHR foam - Six wooden frame finishes on wooden four-legged chair - Integrated footrest



Wooden Four-Legged Stool with Upholstered Seat/Back 570w x 560d x 1090h x 795sh

VEGST...

Upholstered Stool: Groups 1-7 and Leather Groups 1-7 and Leather

Vegas Finishes

Frame Finishes

Ash, suffix .../ASL

Add surcharge for Stained Walnut, suffix .../WAL, Stained Espresso, suffix .../ESL, Stained Wenge, suffix .../WEL, Stained Black, suffix .../WHL













Vegas Options

Two-Tone Upholstery Options

Two-Tone Upholstery, suffix \dots /TT, add surcharge

Fabric Selection Reference



When multiple fabric bands are specified, the unit price will reflect the highest fabric band requested.

Ritz

Stools



Designed by Zoran Jedrejčić, Ritz's archetypically simple form is unobtrusive and humble in delivering a solution for spaces with varying surface heights. It's design provides an exceptionally stable and light stool, suitable for diverse environments whilst retaining their original character.



Stools

Stools: Designed by Zoran Jedrejčić - Bar, counter and low height - Upholstered seat - Six solid wood frame finishes - Integrated footrest



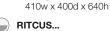
Wooden Four-Legged Bar Stool with Upholstered Seat

RITBUS...

410w x 440d x 740h



Wooden Four-Legged Counter Stool with Upholstered Seat



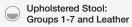


Wooden Four-Legged Low Stool with Upholstered Seat

410w x 370d x 450h



RITLUS...



Groups 1-7 and Leather

Ritz Finishes

Wooden Frame Finishes for Counter and Bar Stool

Ash, suffix .../ASL

Add surcharge for Stained Walnut, suffix .../WAL, Stained Espresso, suffix .../WEL, Stained Wenge, suffix .../WEL, Stained Black, suffix .../WHL

Wooden Frame Finishes for Low Stool

Ash, suffix .../ASL

Add surcharge for Stained Walnut, suffix .../WAL, Stained Espresso, suffix .../ESL, Stained Wenge, suffix .../WEL, Stained Black, suffix .../WHL











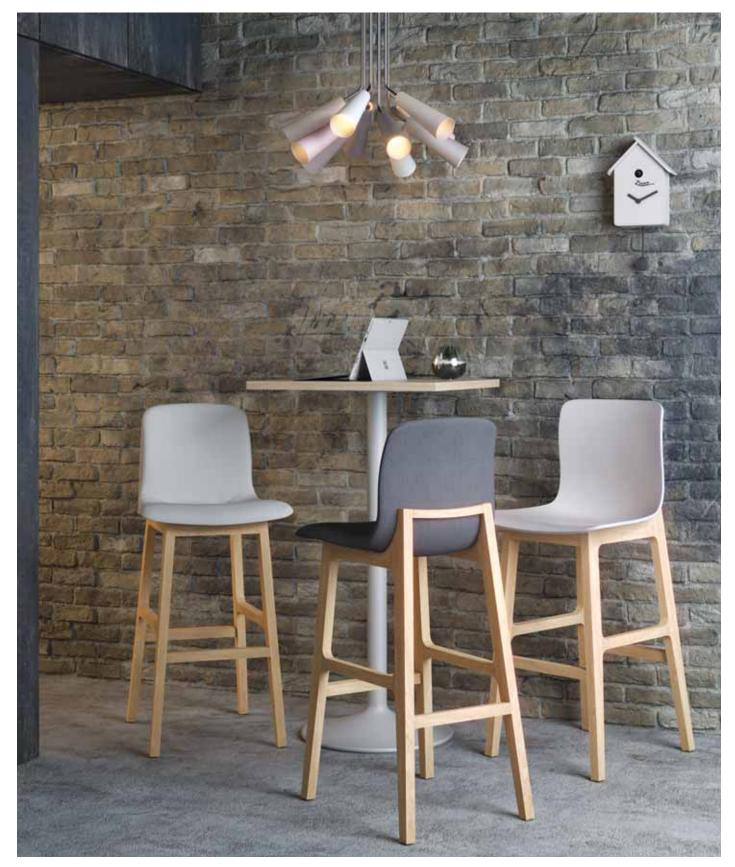


Accompanying Pages

Qualifies for Chair in a Box Delivery Service, see page ${\bf 8}$

Bill

Stools



The Bill stool offers superior comfort with the ergonomically moulded polypropylene shell without detracting from the minimal form of the design. The stool versatility is compounded by the choice of an ash, walnut, espresso, wenge, black or white wooden base and finished with the choice of ten exciting plastic shell colours or upholstered in your choice of fabric. Together these options offer a solution to numerous interiors and design requirements, in a number of environments.



Stools

Stools: High quality robust construction - 100% polypropylene shell - Ten plastic shell finishes - Plastic shell or upholstered stool - CMHR foam Six solid wood frame finishes - Integrated footrest - Protective feet



Wooden Four-Legged Stool with Plastic Shell

470w x 520d x 1035h x 745sh

BILST...



Wooden Four-Legged Stool with **Upholstered Seat/Back** 480w x 530d x 1060h x 755sh



BILSTUP...



Upholstered Stool: Groups 1-7 and Leather Groups 1-7 and Leather

Bill Finishes

Plastic Finishes - Not available on fully upholstered stool

Black, suffix .../BK, Blue, suffix .../BU, Green, suffix .../GN, Light Grey, suffix .../LG,

Orange, suffix .../OG, Pink, suffix .../PK, Red, suffix .../RD, Sage, suffix .../SG, Taupe, suffix .../TP, White, suffix .../WH























Frame Finishes

Ash, suffix .../ASL

Add surcharge for Stained Walnut, suffix .../WAL, Stained Espresso, suffix .../ESL, Stained Wenge, suffix .../WEL, Stained Black, suffix .../BKL, White, suffix .../WHL













Bill Options

Two-Tone Upholstery Options

Two-Tone Upholstery, suffix .../TT, add surcharge Single Colour Contrasting Buttons, suffix .../CB, add surcharge

Fabric Selection Reference



When multiple fabric bands are specified, the unit price will reflect the highest fabric band requested

Matching Chair



See page 101



The design of Bob delivers an ultra-stylish and iconic frame that has proved itself as an industry favourite for some time. A tall, wooden leg frame with black steel interlocking detail supports the same ergonomically moulded polypropylene shell as our Bill and Ben ranges, providing superior comfort without detracting from the minimal form of the design.



Bob

Stools

Stools: 100% polypropylene shell - Ten plastic shell finishes - Plastic shell or upholstered stool - CMHR foam - Six solid wood frame finishes with rounded profile Integrated footrest - Protective feet



Wooden Four-Legged Stool with Plastic Shell

520w x 515d x 1085h x 755sh

BOBST...



Wooden Four-Legged Stool with **Upholstered Seat/Back** 530w x 525d x 1110h x 765sh



BOBSTUP...



Upholstered Stool: Groups 1-7 and Leather Groups 1-7 and Leather

Bob Finishes

Plastic Finishes - Not available on fully upholstered stool

Black, suffix .../BK, Blue, suffix .../BU, Green, suffix .../GN, Light Grey, suffix .../LG,

Orange, suffix .../OG, Pink, suffix .../PK, Red, suffix .../RD, Sage, suffix .../SG, Taupe, suffix .../TP, White, suffix .../WH



Frame Finishes

Beech, suffix .../BEL

Add surcharge for Stained Walnut, suffix .../WAL, Stained Espresso, suffix .../ESL, Stained Wenge, suffix .../WEL, Stained Black, suffix .../BKL, White, suffix .../WHL



Bob Options

Two-Tone Upholstery Options

Two-Tone Upholstery, suffix .../TT, add surcharge Single Colour Contrasting Buttons, suffix .../CB, add surcharge

Fabric Selection Reference



When multiple fabric bands are specified, the unit price will reflect the highest fabric band requested.

Aura

Stools



Aura possesses an authentic sense of nature with its high-quality solid beech wooden frame, available in 6 wood stain finishes. For user comfort and personalisation, the seat features an upholstered CMHR foam seat pad. The multi-purpose chair carries the same wooden frame for use in breakout spaces and dining environments.



Stools: Upholstered seat pad - CMHR foam - Six solid wood frame finishes - Integrated footrest



Wooden Four-Legged Stool with Upholstered Seat 445w x 480d x 995h x 785sh

AURST...

Upholstered Stool: Groups 1-7 and Leather Groups 1-7 and Leather

Aura Finishes

Frame Finishes

Beech, suffix .../BEL

Add surcharge for Stained Walnut, suffix .../WAL, Stained Espresso, suffix .../WEL, Stained Wenge, suffix .../WEL, Stained Black, suffix .../WHL













Matching Chair




See page 105

Accompanying Pages

Qualifies for Chair in a Box Delivery Service, see page ${\bf 8}$

Perch

Stools



Perch is a new addition to the stool portfolio, offering a modern design with a range of options. Perch can be personalised in your choice of fabric and has the option to add a two-tone upholstery to the seat. The four-legged wooden stool is available in a choice of six wooden finishes including, beech, walnut, espresso, wenge, black or white. Perch is a stool suitable for a variety of environments and applications.



Stools

Stools: Bar or counter height - Upholstered seat - Six solid wood frame finishes - Integrated footrest



Wooden Four-Legged Bar Stool with Upholstered Seat $400w \times 400d \times 765h$

PERST...



Wooden Four-Legged Counter Stool with Upholstered Seat 380w x 380d x 640h

PERSTC...

Upholstered Stool: Groups 1-7 and Leather Groups 1-7 and Leather

Perch Finishes

Frame Finishes

Beech, suffix .../BEL

Add surcharge for Stained Walnut, suffix .../WAL, Stained Espresso, suffix .../ESL, Stained Wenge, suffix .../WEL, Stained Black, suffix .../BKL, White, suffix .../WHL













Perch Options

Two-Tone Upholstery Options

For Group 1, suffix .../TT1, add surcharge - For Group 2, suffix .../TT2, add surcharge - For Group 3, suffix .../TT3, add surcharge - For Group 4, suffix .../TT4, add surcharge - For Group 6, suffix .../TT5, add surcharge - For Group 6, suffix .../TT7, add surcharge - For Group 7, suffix .../TT7, add surcharge - For Group 7, suffix .../TT7, add surcharge - For Group 8, suffix .../TT7, add surcharge - For Group 9, suffix .

Deep Buttoning Options

Deep Buttoning, suffix .../DB, add surcharge

Fabric Selection Reference



When multiple fabric bands are specified, the unit price will reflect the highest fabric band requested.

Deep Buttoning



/DB

Accompanying Pages

Qualifies for Chair in a Box Delivery Service, see page 8

Halo

Stools



Designed in Padua, Italy, Halo delivers a joyful stool, blending aesthetics and technique to create an exciting solution suited to the modern workplace. With a choice of six colour finishes and three height variations, these stools were thoughtfully designed to bring an exciting pop of colour to any environment.



Stool 4 Week Lead Time

Multi-Purpose: Upholstered seatpad - Polypropylene shell and footring - Six plastic finishes - Six solid wood frame finishes - Integrated footrest - Protective feet



Wooden Four-Legged Bar Stool with Upholstered Seat $405w \times 405d \times 775h$

A

Wooden Four-Legged Counter Stool with Upholstered Seat $405 \text{w} \times 405 \text{d} \times 640 \text{h}$

HALSTC...



Wooden Four-Legged Low Stool with Upholstered Seat

360w x 360d x 480h

HALSTL...

Upholstered Seat: Groups 1-7 and Leather

HALSTH...

Groups 1-7 and Leather

Halo Finishes

Plastic Shell Finishes

Dark Grey, suffix .../DG, Blue, suffix .../BU, Green, suffix .../GN, Red, suffix .../RD, White, suffix .../WH, Yellow, suffix .../YE



Wooden Frame Finishes for Bar and Counter Stool

Beech, suffix .../BEL

Add surcharge for Stained Walnut, suffix .../WAL, Stained Espresso, suffix .../ESL, Stained Wenge, suffix .../WEL, Stained Black, suffix .../WHL

Wooden Frame Finishes for Low Stool

Beech, suffix .../BEL

Add surcharge for Stained Walnut, suffix .../WAL, Stained Espresso, suffix .../ESL, Stained Wenge, suffix .../WEL, Stained Black, suffix .../BKL, White, suffix .../WHL



Accompanying Pages

Qualifies for Chair in a Box Delivery Service, see page 8

Elipsa

Visitor and Lounge Seating



Elipsa provides a deceptively generous and extremely comfortable sit. Elipsa is sure to enhance any leisure or visitor environment with its noticeable elegance and luxury, it is equally suited to conference, breakout or meeting areas. This range is available with a high, medium or low backrest, with various base options, making it a truly versatile chair. The option of an upholstered footstool and headrest further adds to the impressive look of Elipsa.



Elipsa

Visitor and Lounge Seating

Visitor and Lounge: High, medium or low back - Upholstered seat/back/arms/headrest - Injected foam - Choice of six frames Six solid wood frame finishes on wooden four-legged and pyramid based chairs



High Back Wooden Four-Legged Chair with Upholstered Seat/Back/Arms/Headrest 710w x 890d x 1270h x 485sh





High Back Wooden Pyramid Swivel Chair with Upholstered Seat/Back/Arms/Headrest 850w x 910d x 1285h x 500sh





High Back Polished Four-Star Swivel Chair with Upholstered Seat/Back/Arms/Headrest 740w x 890d x 1260h x 475sh



High Back Lounge Chair: Groups 1-7 and Leather

Groups 1-7 and Leather



Medium Back Wooden Four-Legged Chair with Upholstered Seat/Back/Arms 710w x 850d x 1030h x 440sh





Medium Back Wooden Pyramid Swivel Chair with Upholstered Seat/Back/Arms 750w x 860d x 1045h x 440sh





Medium Back Polished Four-Star Swivel Chair with Upholstered Seat/Back/Arms 740w x 810d x 1030h x 485sh



Medium Back Lounge Chair: Groups 1-7 and Leather Groups 1-7 and Leather



Low Back Wooden Pyramid Swivel Chair with Upholstered Seat/Back/Arms

750w x 850d x 870h x 500sh

ELILBSWWL...
Standard



Low Back Polished Four-Star Swivel Chair with Upholstered Seat/Back/Arms

740w x 750d x 855h x 475sh





Footstool with Upholstered Seat 600w x 440d x 430h x 400sh

ELIFS

Low Back Lounge Chair: Groups 1-7 and Leather Groups 1-7 and Leather

Footstool:

Groups 1-7 and Leather

Groups 1-7 and Leather

Visitor and Lounge Seating

Visitor and Lounge: High, medium or low back - Upholstered seat/back/headrest - Injected foam - Choice of six frames Six solid wood frame finishes on wooden four-legged and pyramid based chairs

Elipsa Finishes

Frame Finishes for Four-Legged Frame

Beech, suffix .../BEL

Add surcharge for Stained Walnut, suffix .../WAL, Stained Espresso, suffix .../ESL, Stained Wenge, suffix .../WEL, Stained Black, suffix .../WHL

Frame Finishes for Pyramid Base

Beech, suffix .../BEL

Add surcharge for Stained Walnut, suffix .../WAL, Stained Espresso, suffix .../ESL, Stained Wenge, suffix .../WEL, Stained Black, suffix .../BKL, White, suffix .../WHL



Elipsa Options

Base Options for ELIHBSW, ELIMBSW and ELILBSW

Black Four-Star Base, suffix .../B4S, add surcharge

Headrest Options for High Back Chairs

For Group 1, suffix .../SH1, add surcharge - For Group 2, suffix .../SH2, add surcharge - For Group 3, suffix .../SH3, add surcharge - For Group 4, suffix .../SH4, add surcharge - For Group 7, suffix .../SH7, add surcharge - For Group 8, suffix .../SH7, add surcharge - For Group 9, suffix .

Contrasting Seat Pad

Contrasting Seat Pad, suffix .../CSP, add surcharge


Two-Tone Upholstery Options for Footstool

Footstool with Two-Tone Upholstery, suffix .../CFP, add surcharge

Please note, when specifying multiple fabric bands for contrasting seat pad or two-tone upholstery, the unit price will reflect the highest band requested.



Visitor and Lounge Seating



Cascara is a classical and beautifully crafted lounge chair that radiates style, standing out from the crowd at first glance. Its smooth lines and generous proportions deliver outstanding comfort. The Cascara family consists of a high back and medium back chair with a choice of white lacquered outer shell, walnut veneered outer shell or a fully upholstered variant, each available on a choice of six different base options, some of which include an optional integrated tilt mechanism, further increasing the chairs functionality and comfort. In addition, the Cascara family includes a bespoke footstool complementing the subtle lines and finish options. Cascara's distinctive profile is ideally suited to executive lounges, hotels, breakout areas, boardrooms and whole host of other applications.



Visitor and Lounge Seating

Visitor and Lounge: High or medium back - Upholstered seat, back and headrest - White lacquered outer shell - Moulded plywood shell - CMHR foam Tilt mechanism available - Choice of six frames - Six solid wood frame finishes on wooden four-legged, pyramid and rocker based chairs Ten metal frame finishes on sled and rocker based chairs

Certifications: Swivel Chairs (CASHBSWWH / CASSWWH): BS EN 16139:2013 - BS EN 1728:2012 - BS EN 1022:2005 - BS EN 1335-3:2009 Wooden Frame Chairs (CASHBWLWH / CASWLWH): BS EN 16139:2013 - BS EN 1728:2012 - BS EN 1022:2005



High Back Chrome Swivel Chair with Upholstered Seat, Back and Headrest and White **Moulded Shell**

730w x 730d x 1030h x 425sh



CASHBSWWH



CASHBSWWH/TM Tilt Mechanism



Medium Back Chrome Swivel Chair with Upholstered Seat and Back and White Moulded Shell 730w x 730d x 810h x 425sh



CASSWWH Standard



CASSWWH/TM Tilt Mechanism



High Back Four-Star Swivel Chair with Upholstered Seat, Back and Headrest and White **Moulded Shell**

740w x 740d x 1045h x 440sh



CASHB4SWH Standard







Medium Back Four-Star Swivel Chair with Upholstered Seat and **Back and White Moulded Shell**

740w x 740d x 825h x 440sh



CAS4SWH



CAS4SWH/TM Tilt Mechanism



High Back Wooden Four-Legged Chair with Upholstered Seat, **Back and Headrest and White** Moulded Shell

630w x 680d x 1050h x 445sh



CASHBWLWH... Standard



Medium Back Wooden Four-Legged Chair with Upholstered Seat and **Back and White Moulded Shell**

630w x 640d x 830h x 445sh



CASWLWH... Standard



High Back Wooden Pyramid Swivel Chair with Upholstered Seat, Back and Headrest and White Moulded Shell

750w x 750d x 1035h x 475sh



CASHBSWWLWH...





Seat and Back and White 750w x 750d x 815h x 475sh

CASSWWLWH... Standard



Medium Back Wooden Pyramid

Swivel Chair with Upholstered

Moulded Shell



CASSWWLWH/TM... Tilt Mechanism



High Back Rocker Chair with Upholstered Seat, Back and **Headrest and White Moulded Shell** 630w x 700d x 1050h x 445sh

CASHBRBWH...

Standard



Medium Back Rocker Chair with Upholstered Seat and Back and White Moulded Shell

630w x 700d x 830h x 445sh



CASRBWH...

Standard



High Back Sled Chair with Upholstered Seat, Back and **Headrest and White Moulded Shell**

630w x 700d x 1050h x 445sh



CASHBSBWH... Standard



Medium Back Sled Chair with Upholstered Seat and Back and White Moulded Shell

630w x 700d x 830h x 445sh



CASSBWH... Standard



Groups 1-7 and Leather



Medium Back Upholstered: Groups 1-7 and Leather

Visitor and Lounge Seating

Visitor and Lounge: High or medium back - Upholstered seat, back and headrest - Walnut veneered outer shell - Moulded plywood shell - CMHR foam Tilt mechanism available - Choice of six frames - Six solid wood frame finishes on wooden four-legged, pyramid and rocker based chairs Ten metal frame finishes on sled and rocker based chairs

Certifications: Swivel Chairs (CASHBSWWA / CASSWWA): BS EN 16139:2013 - BS EN 1728:2012 - BS EN 1022:2005 - BS EN 1335-3:2009 Wooden Frame Chairs (CASHBWLWA / CASWLWA): BS EN 16139:2013 - BS EN 1728:2012 - BS EN 1022:2005



High Back Chrome Swivel Chair with Upholstered Seat, **Back and Headrest and Walnut** Moulded Shell

730w x 730d x 1030h x 425sh



CASHBSWWA Standard



CASHBSWWA/TM



Medium Back Chrome Swivel Chair with Upholstered Seat and Back and Walnut Moulded Shell

730w x 730d x 810h x 425sh



CASSWWA







High Back Four-Star Swivel Chair with Upholstered Seat, **Back and Headrest and Walnut Moulded Shell**

740w x 740d x 1045h x 440sh



CASHB4SWA







Medium Back Four-Star Swivel Chair with Upholstered Seat and Back and Walnut Moulded Shell

740w x 740d x 825h x 440sh



CAS4SWA Standard



CAS4SWA/TM



High Back Wooden Four-Legged Chair with Upholstered Seat, **Back and Headrest and Walnut Moulded Shell**

630w x 680d x 1050h x 445sh



CASHBWLWA...



Medium Back Wooden Four-Legged Chair with Upholstered Seat and **Back and Walnut Moulded Shell** 630w x 640d x 830h x 445sh



CASWLWA...



High Back Wooden Pyramid Swivel Chair with Upholstered Seat, Back and Headrest and Walnut Moulded Shell

750w x 750d x 1035h x 475sh



CASHBSWWLWA...



CASHBSWWLWA/TM... Tilt Mechanism



Medium Back Wooden Pyramid Swivel Chair with Upholstered Seat and Back and Walnut **Moulded Shell**

750w x 750d x 815h x 475sh



CASSWWLWA... Standard



CASSWWLWA/TM...

Tilt Mechanism



High Back Rocker Chair with Upholstered Seat, Back and **Headrest and Walnut Moulded Shell** 630w x 700d x 1050h x 445sh



CASHBRBWA...

Standard



Medium Back Rocker Chair with Upholstered Seat and Back and Walnut Moulded Shell 630w x 700d x 830h x 445sh

CASRBWA...

Standard



High Back Sled Chair with Upholstered Seat, Back and **Headrest and Walnut Moulded Shell** 630w x 700d x 1050h x 445sh



CASHBSBWA...



Medium Back Sled Chair with Upholstered Seat and Back and Walnut Moulded Shell 630w x 700d x 830h x 445sh



CASSBWA... Standard



High Back Upholstered: Groups 1-7 and Leather

Groups 1-7 and Leather



Medium Back Upholstered: Groups 1-7 and Leather

Visitor and Lounge Seating

Visitor and Lounge: High or medium back - Upholstered seat, back, headrest and shell - Moulded plywood shell - CMHR foam - Tilt mechanism available Choice of six frames - Six solid wood frame finishes on wooden four-legged, pyramid and rocker based chairs - Ten metal frame finishes on sled and rocker based chairs

Certifications: Swivel Chairs (CASHBSWFU / CASSWFU): BS EN 16139:2013 - BS EN 1728:2012 - BS EN 1022:2005 - BS EN 1335-3:2009

Wooden Frame Chairs (CASHBWLFU / CASWLFU): BS EN 16139:2013 - BS EN 1728:2012 - BS EN 1022:2005



High Back Chrome Swivel Chair with Upholstered Seat, Back, Headrest and Shell 730w x 730d x 1030h x 425sh

CASHBSWFU







Medium Back Chrome Swivel Chair with Upholstered Seat, Back and Shell

730w x 730d x 810h x 425sh



CASSWFU

Tilt Mechanism





High Back Four-Star Swivel Chair with Upholstered Seat, Back, Headrest and Shell 740w x 740d x 1045h x 440sh

CASHB4SFU







Medium Back Four-Star Swivel Chair with Upholstered Seat, Back and Shell

740w x 740d x 825h x 440sh



CAS4SFU Standard



CAS4SFU/TM Tilt Mechanism



High Back Wooden Four-Legged Chair with Upholstered Seat, Back, Headrest and Shell

630w x 680d x 1050h x 445sh





Medium Back Wooden Four-Legged Chair with Upholstered Seat, Back and Shell

630w x 640d x 830h x 445sh



CASWLFU... Standard



High Back Wooden Pyramid Swivel Chair with Upholstered Seat, Back, Headrest and Shell

750w x 750d x 1035h x 475sh



CASHBSWWLFU...

Standar





Medium Back Wooden Pyramid Swivel Chair with Upholstered Seat, Back and Shell

750w x 750d x 815h x 475sh



CASSWWLFU... Standard

CASSWWLFU/TM... £1,276

£1,209

Tilt Mechanism



High Back Rocker Chair with Upholstered Seat, Back, Headrest and Shell 630w x 700d x 1050h x 445sh

040110000011





Medium Back Rocker Chair with Upholstered Seat, Back and Shell 630w x 700d x 830h x 445sh

CASRBFU...



High Back Sled Chair with Upholstered Seat, Back, Headrest and Shell

630w x 700d x 1050h x 445sh



CASHBSBFU... Standard



Medium Back Sled Chair with Upholstered Seat, Back and Shell 630w x 700d x 830h x 445sh





Groups 1-7 and Leather

Medium Back Upholstered: Groups 1-7 and Leather

Footstools

Footstools: White lacquered, Walnut veneered or fully upholstered outer shell option - Chrome four-star base or wooden four-legged frame Six solid wood frame finishes on wooden four-legged footstools - Protective feet



Chrome Four-Star Swivel Footstool with Upholstered Seat and White Moulded Shell

610w x 475d x 570h x 460sh



CASFSCHWH



Chrome Four-Star Swivel Footstool with Upholstered Seat and Walnut Moulded Shell

610w x 475d x 570h x 460sh



CASFSCHWA



Chrome Four-Star Swivel Footstool with Upholstered Seat and Shell

610w x 475d x 570h x 460sh



CASFSCHFU



Wooden Four-Legged Footstool with Upholstered Seat and White Moulded Shell 610w x 595d x 565h x 455sh

CASFSWLWH...



Wooden Four-Legged Footstool with Upholstered Seat and **Walnut Moulded Shell**

610w x 595d x 565h x 455sh



CASFSWLWA...



Wooden Four-Legged Footstool with Upholstered Seat and Shell

610w x 595d x 565h x 455sh



CASFSWLFU...

Upholstered Footstool: Groups 1-7 and Leather Groups 1-7 and Leather

Cascara Finishes

Wooden Frame Finishes for Four-Legged Chairs

Beech, suffix .../BEL - Add surcharge for Stained Walnut, suffix .../WAL, Stained Espresso, suffix .../ESL, Stained Wenge, suffix .../WEL,













.../WHL

Stained Black, suffix .../BKL, White, suffix .../WHL











Wooden Frame Finishes for Pyramid Base Chairs

Ash, suffix .../ASL - Add surcharge for Stained Walnut, suffix .../WAL, Stained Espresso, suffix .../ESL, Stained Wenge, suffix .../WEL, Stained Black, suffix .../BKL, White, suffix .../WHL

Wooden Frame Finishes for Rocker Base Chairs

Ash, suffix .../ASL - Add surcharge for Stained Walnut, suffix .../WAL, Stained Espresso, suffix .../ESL, Stained Wenge, suffix .../WEL, Stained Black, suffix .../BKL, White, suffix .../WHL











.../WHL

Metal Frame Finishes for Sled and Rocker Base Chairs

Silver, suffix .../SF, Black Graphite, suffix .../BGF, White, suffix .../WF Add surcharge for Black, suffix .../BF, Blue, suffix .../BUF, Coral, suffix .../CRF, Green, suffix .../GNF, Light Grey, suffix .../LGF, Teal, suffix .../TLF, Yellow, suffix .../YEF















.../LGF





Accompanying Pages

Qualifies for Chair in a Box Delivery Service, see page 8

Cascara Options

Tilt Options

Tilt Mechanism Plate, suffix .../TM, see page 146-148 for prices

Base Options for CASHB4S... and CAS4S...

Black Four-Star Swivel Base, suffix .../B4S, add surcharge

Two-Tone Upholstery Options

Two-Tone Upholstery, suffix .../TT, add surcharge

Deep Buttoning Options

For High Back Chairs, suffix .../DBH, add surcharge For Medium Back Chairs, suffix .../DBM, add surcharge For Footstools, suffix .../DB, add surcharge Single Colour Contrasting Buttons, suffix .../CB, add surcharge

Tilt Options



Base Options





Matching Coffee Tables

Deep Buttoning

.../B4S

.../TM Fabric Selection Reference



See page 288

See page 293

Myla

Visitor and Lounge Seating



Myla is a classical and beautifully crafted lounge chair that radiates style. Its smooth lines and generous proportions deliver outstanding comfort. The Myla family consists of a high back or medium back chair with a fully upholstered seat and back and available on a choice of six different base options, some of which include an optional integrated tilt mechanism, further increasing the chairs functionality and comfort. Myla is perfectly suited to a range of applications including executive lounges, hotels, breakout areas and boardrooms.



Visitor and Lounge Seating

Visitor and Lounge: High or medium back - Upholstered seat, back, headrest and shell - Moulded plywood shell - CMHR foam - Tilt mechanism available Choice of six frames - Six solid wood frame finishes on wooden four-legged, pyramid and rocker based chairs - Ten metal frame finishes on sled and rocker based chairs

Certifications: Swivel Chairs (MYLHBSWWL/MYLSWWL): BS EN 16139:2013



High Back Chrome Four-Star Swivel Chair with Upholstered Seat, Back, Headrest and Shell

730w x 800d x 1085h x 415sh



MYLHBSW



MYLHBSW/TM Tilt Mechanism



Medium Back Chrome Four-Star Swivel Chair with Upholstered Seat, Back and Shell

730w x 770d x 850h x 415sh



MYLSW



MYLSW/TM Tilt Mechanism



High Back Four-Star Swivel Chair with Upholstered Seat, Back, Headrest and Shell

740w x 740d x 1110h x 430sh



MYLHB4S



MYLHB4S/TM Tilt Mechanism



Medium Back Four-Star Swivel Chair with Upholstered Seat, Back and Shell

740w x 740d x 865h x 430sh



MYL4S



MYL4S/TM Tilt Mechanism



High Back Wooden Four-Legged Chair with Upholstered Seat, Back, Headrest and Shell

645w x 600d x 1105h x 435sh





Medium Back Wooden Four-Legged Chair with Upholstered Seat, Back and Shell

620w x 585d x 870h x 435sh



MYLWL...



High Back Wooden Pyramid Swivel Chair with Upholstered Seat, Back, Headrest and Shell

745w x 800d x 1135h x 465sh



MYLHBSWWL...



MYLHBSWWL/TM... Tilt Mechanism



MYLSWWL... Standard



MYLSWWL/TM... Tilt Mechanism

Medium Back Wooden Pyramid

Swivel Chair with Upholstered

Seat, Back and Shell

745w x 770d x 900h x 465sh



High Back Rocker Chair with Upholstered Seat, Back, **Headrest and Shell**

645w x 700d x 1105h x 435sh



Standard

MYLHBRB...



Medium Back Rocker Chair with Upholstered Seat, Back and Shell 620w x 700d x 870h x 435sh

MYLRB... Standard



High Back Sled Chair with Upholstered Seat, Back, **Headrest and Shell**

645w x 600d x 1115h x 445sh



MYLHBSB... Standard



Medium Back Sled Chair with Upholstered Seat, Back and Shell 620w x 600d x 880h x 445sh



MYLSB... Standard

High Back Upholstered: Groups 1-7 and Leather

Groups 1-7 and Leather



Medium Back Upholstered: Groups 1-7 and Leather

Visitor and Lounge Seating

Visitor and Lounge: High or medium back - Upholstered seat, back, headrest and shell - Moulded plywood shell - CMHR foam - Tilt mechanism available Choice of six frames - Six solid wood frame finishes on wooden four-legged, pyramid and rocker based chairs - Ten metal frame finishes on sled and rocker based chairs

Certifications: Swivel Chairs (MYLHBSWWL/MYLSWWL): BS EN 16139:2013

Myla Finishes

Wooden Frame Finishes for Four-Legged Chairs

Beech, suffix .../BEL

Add surcharge for Stained Walnut, suffix .../WAL, Stained Espresso, suffix .../ESL, Stained Wenge, suffix .../WEL, Stained Black, suffix .../BKL, White, suffix .../WHL



Wooden Frame Finishes for Pyramid Base Chairs

Ash, suffix .../ASL

Add surcharge for Stained Walnut, suffix .../WAL, Stained Espresso, suffix .../ESL, Stained Wenge, suffix .../WEL, Stained Black, suffix .../BKL, White, suffix .../WHL

Wooden Frame Finishes for Rocker Base Chairs

Ash, suffix .../ASL

Add surcharge for Stained Walnut, suffix .../WAL, Stained Espresso, suffix .../ESL, Stained Wenge, suffix .../WEL, Stained Black, suffix .../BKL, White, suffix .../WHL



Metal Frame Finishes for Sled and Rocker Base Chairs

Silver, suffix .../SF, Black Graphite, suffix .../BGF, White, suffix .../WF

Add surcharge for Black, suffix .../BF, Blue, suffix .../BF, Coral, suffix .../CRF, Green, suffix .../GNF, Light Grey, suffix .../LGF, Teal, suffix .../TLF, Yellow, suffix .../YEF



Myla Options

Tilt Options

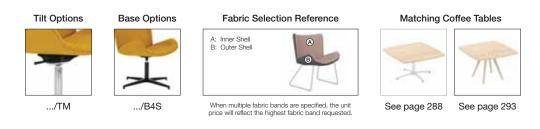
Tilt Mechanism Plate, suffix .../TM, see page 151 for prices

Base Options for MYLHB4S and MYL4S

Black Four-Star Swivel Base, suffix .../B4S, add surcharge

Two-Tone Upholstery Options

Two-Tone Upholstery, suffix .../CFP, add surcharge




Accompanying Pages

Qualifies for Chair in a Box Delivery Service, see page 8

Luma

Visitor and Lounge Seating



A fusion of classic and contemporary design defines the philosophy behind this soft seating range. It's figure hugging style provides excellent levels of comfort, whilst embracing only the highest quality materials and levels of craftmanship. A comprehensive choice of bases ensures that Luma will suit a myriad of applications and spaces.



Luma

Visitor and Lounge Seating

Visitor and Lounge: Upholstered seat/back - Injected foam shell - Choice of four frames - Six solid wood frame finishes on wooden four-legged chairs Chrome pyramid base on chrome pyramid chairs as standard - Polished four-star base on polished four-star chairs as standard



Chrome Pyramid Lounge Chair with Upholstered Seat/Back 665w x 600d x 835h x 460sh





Polished Four-Star Lounge Chair with Upholstered Seat/Back 740w x 740d x 810h x 450sh

LUM4S



Wooden Four-Legged Lounge Chair with Upholstered Seat/Back

625w x 600d x 825h x 455sh



LUMWL...



Wooden Swivel Pyramid Lounge Chair with Upholstered Seat/Back

750w x 750d x 825h x 480sh



Upholstered Lounge Chair: Groups 1-7 and Leather

Groups 1-7 and Leather

Luma Finishes

Wooden Frame Finishes

Ash, suffix .../ASL

Add surcharge for Stained Walnut, suffix .../WAL, Stained Espresso, suffix .../ESL, Stained Wenge, suffix .../WEL, Stained Black, suffix .../WHL











.../WHL

Metal Frame Finishes on Chrome Pyramid Lounge Chairs

Chrome (Standard) Add surcharge for Silver, suffix .../SF, Black Graphite, suffix .../BGF, White, suffix .../WF, Black, suffix .../BF, Blue, suffix .../BUF, Coral, suffix .../CRF, Green, suffix .../GNF, Light Grey, suffix .../LGF, Teal, suffix .../TLF, Yellow, suffix .../YEF

.../SF

















../YEF

Luma Options

Base Options for LUM4S

Black 4 Star Base, suffix .../B4S, add surcharge

Two-Tone Upholstery Options

Two-Tone Upholstery, suffix .../TT, add surcharge

Base Options



.../B4S

Fabric Selection Reference



When multiple fabric bands are specified, the unit price will reflect the highest fabric band requested.

Matching Coffee Table



See page 293

Complementing Coffee Table




See page 294

Accompanying Pages

Qualifies for Chair in a Box Delivery Service, see page 8

Lusso

Visitor and Lounge Seating



A pure reflection of its name, this Italian inspired breakout chair offers luxurious style and comfort. The solid wood frame embraces the fully upholstered seat. For an individual appearance, the seat pad can be finished in a contrasting fabric.



Lusso

Lounge Seating

Lounge: Upholstered seat/back - CMHR foam - Six solid wood frame finishes on wooden four-legged chairs



Wooden Four-Legged Lounge Chair with Upholstered Seat/Back

730w x 730d x 810h x 450sh

LUS...

Upholstered Lounge Chair: Groups 1-7 and Leather

Groups 1-7 and Leather

Lusso Finishes

Frame Finishes

Ash, suffix .../ASL

Add surcharge for Stained Walnut, suffix .../WAL, Stained Espresso, suffix .../ESL, Stained Wenge, suffix .../WEL, Stained Black, suffix .../WHL













Lusso Options

Two-Tone Upholstery Options

Two-Tone Upholstery, suffix .../TT, add surcharge

Fabric Selection Reference



When multiple fabric bands are specified, the unit price will reflect the highest fabric band requested.

Complementing Coffee Table



See page 294

Escape

Visitor and Lounge Seating



The Escape lounge chair offers a contemporary and functional design. The generously sized curved seat makes it an extremely comfortable model for prolonged sitting periods. The range includes a stylish lounger with optional headrest and a breakout chair, both are mounted on a 12mm chrome sled base as standard, with the option of epoxy coated silver, black, black graphite, white or our 6 exciting colour finishes. Several alternative bases deliver a modern solution for working areas, meeting spaces and lounges with a seamless modern style.



Escape

Visitor and Lounge Seating

Breakout Chair: Stylish modern design - Upholstered seat/back - 510mm wide moulded plywood shell - CMHR foam - Five base options - Protective feet

Lounge Chair: Stylish modern design - Upholstered seat/back - 590mm wide moulded plywood shell - CMHR foam - Four base options - Protective feet



Sled Breakout Chair with Upholstered Seat/Back 585w x 610d x 830h x 485sh

ESC



Wooden Four-Legged **Breakout Chair with Upholstered Seat/Back** 510w x 700d x 780h x 400sh

ESCWL...



Four-Star Swivel Breakout Chair with Upholstered Seat/Back 640w x 640d x 790h x 440sh



Metal Pyramid Swivel **Breakout Chair with** Upholstered Seat/Back 720w x 720d x 810h x 460sh

ESCSW



Wooden Pyramid Swivel Breakout Chair with Upholstered Seat/Back

750w x 750d x 810h x 460sh



ESCSWWL...



Upholstered Breakout Chair: Groups 1-7 and Leather

Groups 1-7 and Leather



Sled Lounge Chair with **Upholstered Seat/Back** 665w x 700d x 760h x 420sh



Upholstered Lounge Chair: Groups 1-7 and Leather



Four-Star Swivel Lounge Chair with Upholstered Seat/Back 740w x 740d x 780h x 440sh





Metal Pyramid Swivel Lounge Chair with **Upholstered Seat/Back** 720w x 720d x 800h x 460sh

ESCLSW



Wooden Pyramid Swivel Lounge Chair with **Upholstered Seat/Back**

750w x 750d x 800h x 460sh

ESCLSWWL...

Escape

Visitor and Lounge Seating

Lounge Chairs: Stylish modern design - Upholstered seat/back - With upholstered headrest - 590mm wide moulded plywood shell - CMHR foam Four base options -Protective feet



Sled Lounge Chair with Upholstered Seat/Back and Headrest

670w x 725d x 970h x 420sh



ESCL/UH



Four-Star Swivel Lounge Chair with Upholstered Seat/Back and Headrest 740w x 740d x 1015h x 440sh

ESCL4S/UH



Metal Pyramid Swivel Lounge Chair with Upholstered Seat/Back and Headrest

720w x 720d x 1035h x 460sh



ESCLSW/UH



Wooden Pyramid Swivel Lounge Chair with Upholstered Seat/Back and Headrest

750w x 750d x 1035h x 460sh



ESCLSWWL/UH...



Upholstered Lounge Chair: Groups 1-7 and Leather

Groups 1-7 and Leather

Escape Finishes

Wooden Frame Finishes for Four-Legged Breakout Chairs

Beech, suffix .../BEL - Add surcharge for Stained Walnut, suffix .../WAL, Stained Espresso, suffix .../ESL, Stained Wenge, suffix .../WEL, Stained Black, suffix .../BKL, White, suffix .../WHL













.../BKL

Wooden Frame Finishes for Pyramid Base Chairs

Ash, suffix .../ASL - Add surcharge for Stained Walnut, suffix .../WAL, Stained Espresso, suffix .../ESL, Stained Wenge, suffix .../WEL, Stained Black, suffix .../BKL, White, suffix .../WHL















Metal Frame Finishes for Pyramid Base Chairs

Polished Base (Standard) - Add surcharge for Silver, suffix .../SF, Black Graphite, suffix .../BGF, White, suffix .../WF, Black, suffix .../BF, Blue, suffix .../BUF, Coral, suffix .../CRF, Green, suffix .../GNF, Light Grey, suffix .../LGF, Teal, suffix .../TLF, Yellow, suffix .../YEF













Metal Frame Finishes for Sled Base Chairs

Chrome (Standard), Silver, suffix .../SF, Black Graphite, suffix .../BGF, White, suffix .../WF

Add surcharge for Black, suffix .../BF, Blue, suffix .../BUF, Coral, suffix .../CRF, Green, suffix .../GNF, Light Grey, suffix .../LGF, Teal, suffix .../TLF, Yellow, suffix .../YEF



/CRF



.../GNF



.../LGF





.../BUF

Escape Options

Tilt Options

Tilt Mechanism Plate, suffix .../TM, add surcharge

Base Options for ESCSW, ESCLSW and ESCLSW/UH... Castors, suffix .../C, add surcharge

Base Options for ESC4S... and ESCL4S...

Black Four-Star Base, suffix .../B4S, add surcharge

Base Options



/C



.../B4S



.../TM

Matching Stools



See page 113

See page 289

See page 293

Matching Coffee Tables

See page 289

Accompanying Pages

Qualifies for Chair in a Box Delivery Service, see page 8

Host One

Pod



Host One and Two are exciting modular acoustic pods which have been newly added to our range to enhance our portfolio of booths and embrace the rapidly changing landscape of the workplace. 'Host' creates a walk-in sound absorbing work and privacy area engineered to reduce noise by up to 32 decibels. It combines sleek stylish exterior lines with perfectly painted pressed steel, laminated safety glass and host of internal features including an almost silent air circulation and ventilation system, motion sensitive LED lighting, touch control dimmer, universal power sockets and USB charging points. Together these combine to offer a soundproof, distraction free, space. When time is required for focused tasks or for attending virtual meetings, Host One delivers a single person private space.



Pod 6 Week Lead Time

Pod: High acoustic rating (32dB Noise Reduction) - Delivered unassembled - Air circulation and ventilation system - LED energy efficient lighting
 On/off motion sensor lighting - Reinforced laminated safety glass - 'Dorma' door hardware - Built-in universal power socket and 2 x USB (A-Type) charging ports
 Touch-controlled dimmer - White laminated work ledge - White epoxy painted pressed steel exterior - Charcoal black acoustic wall covering
 Black carpeted floor finish

Certifications: High acoustic rating 32 dB / NIC (tested as a pod) - VOC and Formaldehyde-free rating 0.005 MG/M3



*Stool not Included

One-Person Pod 1000w x 1000d x 2170h

HOS1


*Delivery and Installation Charges

Elite strongly recommend that our installation team deliver and install Host pods to avoid double handling. Elite will not be responsible for any damage that occurs as a result of clients using their own installation resource. If self-assembly is selected, full responsibility shall lie with the client upon delivery.

For installation during weekday / office hours (based on ground floor or lift access) - surcharge (subject to site survey)

For multiple units / weekday out of office hours / weekend installation / above or below ground floor - surcharge


Host One Features



- 1. Air circulation and ventilation system
- 2. LED energy efficient lighting
- 3. Built-in universal power socket and 2 x USB (A-Type) charging ports $\,$
- 4. Reinforced laminated safety glass and 'Dorma' door hardware
- 5. Touch-controlled dimmer
- 6. White laminated work ledge
- 7. White epoxy painted pressed steel exterior
- 8. On/off motion sensor lighting
- 9. Acoustically tested as a pod acquiring a rating of 32dB

Host Two

Pod



Host Two expands on the virtues of its 'single pod' derivative and is designed to create a modern stylish collaborative workspace for up to 4 people, designed using sustainable high-quality materials to fit naturally in almost any open office domain. An office within an office, 'Host Two' offers the perfect venue for undisturbed private one to one's, team meetings, video conferencing and smart screen presentations. Furnished as standard with charcoal acoustic wall coverings, comfortable upholstered soft seating and a sleek white laminated table with integrated universal power supply and USB charging ports. Passive air circulation and ventilation combined with intuitive energy efficient LED lighting make for an environmentally sound workspace. A space which is further enhanced by sleek glass to the front and rear elevations and a smart painted pressed steel shell. Host Two provides a private echo-free and comfortable area to meet, think and focus.



Pod 6 Week Lead Time

Pod: High acoustic rating (32dB Noise Reduction) - Delivered unassembled - Air circulation and ventilation system - LED energy efficient lighting
 On/off motion sensor lighting - Reinforced laminated safety glass - 'Dorma' door hardware - Built-in universal power socket and 2 x USB (A-Type) charging ports
 Touch-controlled dimmer - White laminated worktop - White epoxy painted pressed steel exterior - Integrated soft seating upholstered in grey fabric
 Charcoal black acoustic wall covering - Black carpeted floor finish

Certifications: High acoustic rating 32 dB / NIC (tested as a pod) - VOC and Formaldehyde-free rating 0.005 MG/M3



Two/Four-Person Pod 2200w x 1200d x 2170h

HOS2

*Delivery and Installation Charges

Elite strongly recommend that our installation team deliver and install Host pods to avoid double handling. Elite will not be responsible for any damage that occurs as a result of clients using their own installation resource. If self-assembly is selected, full responsibility shall lie with the client upon delivery.

For installation during weekday / office hours (based on ground floor or lift access) - surcharge (subject to site survey)

For multiple units / weekday out of office hours / weekend installation / above or below ground floor - surcharge

Host Two Features



- 1. Air circulation and ventilation system
- 2. LED energy efficient lighting
- 3. Built-in universal power socket and 2 x USB (A-Type) charging ports
- 4. Reinforced laminated safety glass and 'Dorma' door hardware
- 5. Touch-controlled dimmer
- 6. White laminated worktop
- 7. White epoxy painted pressed steel exterior
- 8. On/off motion sensor lighting
- 9. Acoustically tested as a pod acquiring a rating of 32dB

Retreat

Seating Booths



The modern working environment is changing and so is the furniture. The Retreat range recognises the need for more relaxed personal spaces for when employees work independently, and collaborative areas for teams within the workplace. The range includes both single and double booths with advanced acoustic qualities, providing a quieter place for working. Booths can be used as standalone units or connected together with a media wall and table to create one-to-one and group meeting spaces within the office. The exterior is fully upholstered to your personal specification and offers options for integrated technology such as LED lighting, power modules, USB charging, smart TV's and presentation displays, allowing users to access the technology they need for maximum productivity. Retreat provides an innovative furniture solution that is aesthetically pleasing, adaptable and functional.



One-Seater Booth 6 Week Lead Time

One-Seater Booth: One-person booth - Booths can be positioned back to back, side to side or standalone - Steel leg frame -CMHR foam and fibre seat cushions Loose seat and back cushions - PEFC certified material - Acoustic qualities - Fits through standard commercial door opening - Delivered fully assembled

Fabric Compatibility: For compatible fabrics, see pages 13-14 for details



One-Seater High Back Booth 930w x 650d x 1640h

RETSB

Single Seater Booth:

Groups 1-7

Groups 1-7

*Delivery and Installation Charges

Elite strongly recommend that our installation team deliver and install Retreat and Hangout booths to avoid double handling. Elite will not be responsible for any damage that occurs as a result of clients using their own installation resource. If self-assembly is selected, full responsibility shall lie with the client upon delivery of products to their location. Percentages for installation price calculations are based on Group 1 Fabric Bandings irrespective of the fabric selection.

For installation during weekday / office hours (based on ground floor or lift access) - surcharge per unit (greater value will always apply) (subject to site survey) For multiple units / weekday out of office hours / weekend installation / above or below ground floor - surcharge

Retreat Finishes

MFC Laptop Table Finishes

Ash, Autumn Cherry, Beech, Chester Oak, English Walnut, Grey, Grey Nebraska Oak, Laurentii Wenge, Natural Nebraska Oak, White













White

Frame Finishes

Silver, suffix .../SF, Black Graphite, suffix .../BGF, White, suffix .../WF Add surcharge for Chrome Effect, suffix .../CF, Black, suffix .../BF, Blue, suffix .../BUF, Coral, suffix .../CRF, Green, suffix .../GNF, Light Grey, suffix .../LGF, Teal, suffix .../TLF, Yellow, suffix .../YEF















Laptop Table Frame Finishes

Silver, suffix .../LTSF, Black Graphite, suffix .../LTBGF, White, suffix .../LTWF Add surcharge for Chrome Effect, suffix .../LTCF, Black, suffix .../LTBF, Blue, suffix .../LTBUF, Coral, suffix .../LTCRF, Green, suffix .../LTGNF, Light Grey, suffix .../LTLGF, Teal, suffix .../LTTLF, Yellow, suffix .../LTYEF















./LTCRF ../LTGNF







Retreat Options

Fabric Options

Ribbed Fabric, suffix .../RIBF, add surcharge

Lighting Options

1 x White LED Roof Light and Switch, suffix .../LT1, add surcharge

Power Options

1 x 13A Switched Socket and 2 x USB Chargers RH, suffix .../SK1RH, add surcharge 1 x 13A Switched Socket and 2 x USB Chargers LH, suffix .../SK1LH, add surcharge

Laptop Table Options (can be retrofitted)

MFC Top RH, suffix .../LAPMFCRH, add surcharge MFC Top LH, suffix .../LAPMFCLH, add surcharge High Pressure Laminate Top RH, suffix .../LAPHPLRH, add surcharge High Pressure Laminate Top LH, suffix .../LAPHPLH, add surcharge






.../RIBF .../LT1



.../LAPMFCRH .../LAPHPLRH

Power Options



.../SK1RH .../SK1LH

Fabric Selection Reference

Outer Shell Back Seat Back Plinth Plinth



When multiple fabric bands are specified, the unit price will reflect the highest fabric band requested.

Two/Three-Seater Booth

6 Week Lead Time

Two/Three-Seater Booth: Two/three person booth - Booths can be positioned back to back, side to side or standalone - Steel leg frame CMHR foam and fibre seat cushions - Loose seat and back cushions - PEFC certified material - Acoustic qualities - Fits through standard commercial door opening Delivered part assembled

Fabric Compatibility: For compatible fabrics, see pages 13-14 for details



Two/Three-Seater High Back Booth 1750w x 650d x 1640h

RETDB

Two-Three Seater Booth: Groups 1-7

Groups 1-7

*Delivery and Installation Charges

Elite strongly recommend that our installation team deliver and install Retreat and Hangout booths to avoid double handling. Elite will not be responsible for any damage that occurs as a result of clients using their own installation resource. If self-assembly is selected, full responsibility shall lie with the client upon delivery of products to their location. Percentages for installation price calculations are based on Group 1 Fabric Bandings irrespective of the fabric selection.

For installation during weekday / office hours (based on ground floor or lift access) - surcharge per unit (greater value will always apply) (subject to site survey) For multiple units / weekday out of office hours / weekend installation / above or below ground floor - surcharge

Retreat Finishes

MFC Laptop Table Finishes

Ash, Autumn Cherry, Beech, Chester Oak, English Walnut, Grey, Grey Nebraska Oak, Laurentii Wenge, Natural Nebraska Oak, White





















Frame Finishes

Silver, suffix .../SF, Black Graphite, suffix .../BGF, White, suffix .../WF Add surcharge for Chrome Effect, suffix .../CF, Black, suffix .../BF, Blue, suffix .../BUF, Coral, suffix .../CRF, Green, suffix .../GNF, Light Grev. suffix .../LGF. Teal. suffix .../TLF. Yellow. suffix .../YEF



















Laptop Table Frame Finishes

Silver, suffix .../LTSF, Black Graphite, suffix .../LTBGF, Add surcharge for Chrome Effect, suffix .../LTCF, White, suffix /LTWF Black, suffix .../LTBF, Blue, suffix .../LTBUF, Coral, suffix .../LTCRF, Green, suffix .../LTGNF, Light Grey, suffix .../LTLGF, Teal, suffix .../LTTLF, Yellow, suffix /LTYEF























Retreat Options

Fabric Options

Ribbed Fabric, suffix .../RIBF, add surcharge

Lighting Options

2 x White LED Roof Lights and Switch, suffix .../LT2, add surcharge


Armrest Options

Armrest, suffix .../ARM, add surcharge Armrest with Power, suffix .../ARMP, add surcharge

Laptop Table Options (can be retrofitted)

MFC Top RH, suffix .../LAPMFCRH, add surcharge MFC Top LH, suffix .../LAPMFCLH, add surcharge High Pressure Laminate Top RH, suffix .../LAPHPLRH, add surcharge High Pressure Laminate Top LH, suffix .../LAPHPLLH, add surcharge

Fabric Options



.../RIBF



.../LT2

Armrest Options



.../ARMP

.../ARM

Laptop Options



./LAPMFCRH .../LAPHPLRH

Fabric Selection Reference

Outer Shel Back Seat Back Plinth E: Plinth F: Armrest



When multiple fabric bands are specified, the unit price will reflect the highest fabric band requested.

Media Wall 6 Week Lead Time

Media Wall: Media wall connects two Retreat booths together to form a uniting space for meetings Multiple options available including LED lighting, universal mounting bracket, 32" television, meeting tables, power and data modules

Fabric Compatibility: For compatible fabrics, see pages 13-14 for details



Media Wall

RMW

Media Wall: Groups 1-7 Groups 1-7

Retreat Finishes

MFC Table Finishes

Ash, Autumn Cherry, Beech, Chester Oak, English Walnut, Grey, Grey Nebraska Oak, Laurentii Wenge, Natural Nebraska Oak, White

Ash

Autumn Cherry

Beech

Chester Oak

ster Er ak W

English Walnut Grey

Grey Nebraska O

Wenge

Natural Nebraska C White

Table Frame Finishes

Silver, suffix .../TLSF, Black Graphite, suffix .../TLBGF, White, suffix .../TLWF - Add surcharge for Chrome Effect, suffix .../TLCF, Black, suffix .../TLBF, Blue, suffix .../TLBUF, Coral, suffix .../TLCRF, Green, suffix .../TLGNF, Light Grey, suffix .../TLLGF, Teal, suffix .../TLTLF, Yellow, suffix .../TLYEF

.../TLSF

.../TLBGF

.../TLWF

.../TLCF

.../T

.../TLBF

.../TLBUF

.../TLCRF

.../TLGNF

.../TLLGF

.../TLTLF

.../TLYEF

Retreat Options

Table Options for Single Booths

MFC Table with Scallop Top and Mounting Bracket, suffix .../RMWSTMFC, add surcharge HPL Table with Scallop Top and Mounting Bracket, suffix .../RMWSTHPL, add surcharge

Table Options for Double Booths

MFC Table with Scallop Top and Mounting Bracket, suffix .../RMWTMFC, add surcharge HPL Table with Scallop Top and Mounting Bracket, suffix .../RMWTHPL, add surcharge

Television Options

Power for Television, suffix .../MWP, add surcharge 32" Television and Mounting Bracket, suffix .../RMWTV, add surcharge

Power Options

Flex 2 Gang Desktop Power Module in Grey, FDT/2P/G
Flex 2 Gang Desktop Power Module in Black, FDT/2P/B
Flex 2 Gang Desktop Power Module in White, FDT/2P/W
Desktop Power Module Adhesive Fixing Kit, AFK
3M Wieland Mains Cable, 5M

3M Wieland Mains Cable, **3M** 5M Wieland Mains Cable, **5M** 7M Wieland Mains Cable, **7M**

Table Options



.../RMWTMFC

.../RMWTHPL









FDT/2P/G

5M

Georgia

Sofas and Booths



The Georgia soft seating range has been designed to deliver a complete solution that offers space for both personal solitude and team collaboration. The use of high-backed soft seating within working and learning environments is ideal for creating relaxing spaces where creativity can flow freely without the added distractions that busy settings can bring.



Single sofas can be connected with a privacy panel to create casual meeting booths, capable of accommodating between 2 and 6 people. The usability of Georgia's seating booths can be enhanced with the inclusion of a central table, power and data connectivity modules and mounted TV screens, creating intelligent in-office meeting spaces.

Sofas: One, two and three person sofas - CMHR foam CertiPur® certified - Black Graphite metal feet as standard



One-Seater High Back Sofa

880w x 825d x 1350h



Two-Seater High Back Sofa

1380w x 825d x 1350h



Three-Seater High Back Sofa

1980w x 825d x 1350h

GEOHB1	GEOHB2	GEOHB3
Group 1	Group 1	Group 1
Group 2	Group 2	Group 2
Group 3	Group 3	Group 3
Group 4	Group 4	Group 4
Group 5	Group 5	Group 5
Group 6	Group 6	Group 6
Group 7	Group 7	Group 7

Georgia Sofa Finishes

Metal Finishes for Georgia Leg

Black Graphite (Standard)



Georgia Sofa Options

Power Options for All Sofas

Optic Power Module (2x Power) in Black, POW/OPT/2P/B Optic Power Module (1x Power and 1x Twin USB) in Black, POW/OPT/1P1T/B

3M Wieland Mains Cable, **3M** 5M Wieland Mains Cable, **5M** 7M Wieland Mains Cable, 7M

Power Options for All Sofas



POW/OPT/2P/B



POW/OPT/1P1T/B



5M

Fabric Selection Reference

A: Seat, Back and Plinth B: Arms and High Back C: Privacy Panel



When multiple fabric bands are specified, the unit price will reflect the highest fabric band requested

Complementing Coffee Tables



See page 290

Booths 6 Week Lead Time

Booths: Combination of One, two and three person sofas to create booths - Complete with 1000mm wide fully upholstered privacy panel CMHR foam CertiPur® certified - **Black Graphite metal feet as standard** - Cannot be reconfigured as individual items



One-Seater High Back Twin Booth with Privacy Panel 880w x 2650d x 1350h

The same

Two-Seater High Back Twin Booth with Privacy Panel 1380w x 2650d x 1350h



Three-Seater High Back Twin Booth with Privacy Panel 1980w x 2650d x 1350h

GEOHBB11

Group 1	
Group 2	
Group 3	
Group 4	
Group 5	
Group 6	
Group 7	

GEOHBB22

Group 1	
Group 2	
Group 3	
Group 4	
Group 5	
Group 6	
Group 7	

GEOHBB33

Group 1
Group 2
Group 3
Group 4
Group 5
Group 6
Group 7



One and Two-Seater High Back Booth with Privacy Panel 1380w x 2650d x 1350h

GEOHBB12

Group 1	
Group 2	
Group 3	
Group 4	
Group 5	
Group 6	
Group 7	



Two and One-Seater High Back Booth with Privacy Panel 1380w x 2650d x 1350h

GEOHBB21

Group 1	
Group 2	
Group 3	
Group 4	
Group 5	
Group 6	
Group 7	



One and Three-Seater High Back Booth with Privacy Panel 1980w x 2650d x 1350h

GEOHBB13

Group 1	
Group 2	
Group 3	
Group 4	
Group 5	
Group 6	
Group 7	



Three and One Seater-High Back Booth with Privacy Panel 1980w x 2650d x 1350h

GEOHBB31

Group	1
Group	2
Group	3
Group	4
Group	5
Group	6
Group	7



Two and Three-Seater High Back Booth with Privacy Panel 1980w x 2650d x 1350h

GEOHBB23

Group 1	
Group 2	
Group 3	
Group 4	
Group 5	
Group 6	
Group 7	



Three and Two-Seater High Back Booth with Privacy Panel

1980w x 2650d x 1350h

GEOHBB32

Group	1
Group	2
Group	3
Group	4
Group	5
Group	6
Groun	7

Booths

Booths: Combination of One, two and three person sofas to create booths - Complete with 1000mm wide fully upholstered privacy panel CMHR foam CertiPur® certified - Black Graphite metal feet as standard - Cannot be reconfigured as individual items

Georgia Sofa Finishes

Metal Finishes for Georgia Leg

Black Graphite (Standard)



Georgia Booth Options

Power Options for All Booths

Optic Power Module (2x Power) in Black, POW/OPT/2P/B Optic Power Module (1x Power and 1x Twin USB) in Black, POW/OPT/1P1T/B 3M Wieland Mains Cable, 3M 5M Wieland Mains Cable, 5M 7M Wieland Mains Cable, 7M

Power Options for Privacy Panels

Flint Power Module (2x Power and 1x Twin USB) in Black (Complete with Power Cables) and 1x Cable Port (Lower Middle), suffix .../FLI/B, add surcharge

Television and Power Options for Privacy Panels

32" Television with Mounting Brackets, Flint Power Module (1x Power, 1x Twin USB and 1x HDMI) in Black (Complete with Power Cables) and 2x Cable Ports (Upper Left and Lower Middle), suffix .../FLITV/B, add surcharge

Table Options for Privacy Panels

Exposed Pre-Drilled Holes ready for Table Bracket (Table not included), suffix .../EH, add surcharge Refer to next page to order retro-fittable table

Power Options for All Booths





POW/OPT/1P1T/B







Privacy Panels .../EH

Table Options for

POW/OPT/2P/B

5M Fabric Selection Reference

A: Seat, Back and Plinth



When multiple fabric bands are specified, the unit price will reflect the highest fabric band requested

Complementing Coffee Tables

Power and Television Options



See page 290

Booth Tables: Fixed tables for Georgia Booth Privacy Panels - Complete with desktop fixing bracket - Scallop Top - Black Graphite metal post leg as standard



One-Seater Twin Booth Meeting Table 650w x 750d x 740h

GEO/TBL7



Two-Seater Twin Booth Meeting Table 1000w x 750d x 740h

GEO/TBL10



Three-Seater Twin Booth Meeting Table

1500w x 750d x 740h

GEO/TBL15

Georgia High Back Privacy Panel Finishes

MFC Finishes

Ash, Autumn Cherry, Beech, Chester Oak, English Walnut, Grey, Grey Nebraska Oak, Laurentii Wenge, Natural Nebraska Oak, White

Ash

















White

Edging Finishes

Add surcharge (per top) for White with Black, White with Laurentii Wenge, White with Plywood Effect








Georgia Sofa Finishes

Metal Finishes for Georgia Leg

Black Graphite (Standard)

Standard

Modular Sofas



The Evo Plus High Back combines style and comfort with the modern movement for privacy within open-plan offices. Its modular form allows designers to easily create informal, relaxed and aesthetically pleasing working or social areas. A range of twenty-seven different modules is offered which can be used individually as standalone items or be linked together to create a unique statement piece. A range of options are available with Evo Plus offering various feet options and the choice to add power modules to the rectangular units. In addition, there is a privacy panel and table option that, when combined with two booths, effectively establishes an informal office meeting space that can accommodate up to six people. The Evo coffee table further completes the family. Evo Plus High Back is a truly versatile and adaptable range offering endless configuration and collaboration possibilities in the modern workplace.



Modular Sofas

Modular Sofas: Modular high back seating system - Increased privacy in open workspaces - Multiple configuration options - CMHR foam - Acoustic qualities Serpentine sprung seat on all rectangular modules - FSC certified wooden frame structure - Chrome frame as standard - Optional wooden feet or Cubeform leg Protective feet - Optional linking mechanism - Power options available - Fits through standard commercial door opening - Delivered part assembled



Serpentine Sprung Seat



Compatible with Cubeform Leg



Small One-Seater Full **High Back Sofa**

600w x 700d x 1350h x 450sh



📳 EVOPHB9 🖶



Group 2 Group 3

Group 4 Group 5

Group 6 Group 7 Leather



One-Seater Full High Back Sofa 700w x 700d x 1350h x 450sh



EVOPHB10



Group 4 Group 5

Group 6 Group 7 Leather



Two-Seater Full High Back Sofa 1200w x 700d x 1350h x 450sh

EVOPHB11



Group 6 Group 7 Leather



Three-Seater Full High Back Sofa

1700w x 700d x 1350h x 450sh



EVOPHB12



Group 1 Group 2

Group 3 Group 4

Group 5 Group 6 Group 7 Leather



Corner Full High Back Sofa 700w x 700d x 1350h x 450sh



EVOPHB13

Group 1

Group 2 Group 3 Group 4 Group 5

Group 6 Group 7 Leather



Curved 90 Degree Full High Back Sofa

1400w x 1400d x 1350h x 450sh



Group 1 Group 2 Group 3 Group 4 Group 5 Group 6 Group 7

Leather



Curved Convex 90 Degree Full High Back Sofa

1400w x 1400d x 1350h x 450sh

ЕVOРНВ36

Group 1 Group 2 Group 3

Group 4 Group 5 Group 6

Group 7 Leather



Two-Seater Full Left Corner **High Back Sofa**

1200w x 700d x 1350h x 450sh



📳 EVOPHB35 🚍



Group 1 Group 2 Group 3

Group 4 Group 5 Group 6 Group 7

Leather



Two-Seater Full Right Corner High Back Sofa

1200w x 700d x 1350h x 450sh



EVOPHB34



Group 1 Group 2 Group 3 Group 4

Group 5 Group 6 Group 7 Leather



Two-Seater Left Half **High Back Sofa**

1200w x 700d x 1350h x 450sh



EVOPHB16



Group 1 Group 2 Group 3 Group 4 Group 5 Group 6 Group 7 Leather



Two-Seater Right Half **High Back Sofa**

1200w x 700d x 1350h x 450sh



EVOPHB17



Group 1 Group 2 Group 3

Group 4 Group 5

Group 6 Group 7 Leather

Modular Sofas

Modular Sofas: Modular high back seating system - Increased privacy in open workspaces - Multiple configuration options - CMHR foam - Acoustic qualities Serpentine sprung seat on all rectangular modules - FSC certified wooden frame structure - Chrome frame as standard - Optional wooden feet or Cubeform leg Protective feet - Optional linking mechanism - Power options available - Fits through standard commercial door opening - Delivered part assembled



Serpentine Sprung Seat



Compatible with Cubeform Leg



Three-Seater Left Two-Thirds **High Back Sofa**

1700w x 700d x 1350h x 450sh



EVOPHB18



Group 1 Group 2

Group 3

Group 4 Group 5

Group 6 Group 7

Leather



Three-Seater Right Two-Thirds **High Back Sofa**

1700w x 700d x 1350h x 450sh



EVOPHB19

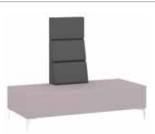


Group 2

Group 3 Group 4

Group 5 Group 6

Group 7 Leather



Three-Seater Middle Third **High Back Sofa**

1700w x 700d x 1350h x 450sh



EVOPHB20



Group 1 Group 2

Group 3

Group 4

Group 5

Group 6

Group 7 Leather



One-Seater Left-Arm Full **High Back Sofa**

750w x 700d x 1350h x 450sh





Group 1 Group 2

Group 3 Group 4

Group 5

Group 6

Group 7 Leather



One-Seater Right-Arm Full High Back Sofa

750w x 700d x 1350h x 450sh



EVOPHB24



Group 1

Group 3

Group 5

Group 6 Group 7 Leather

Group 2

Group 4



Two-Seater Left-Arm Full **High Back Sofa**

1350w x 700d x 1350h x 450sh



EVOPHB22

Group 1 Group 2

Group 3

Group 6

Group 4

Group 5

Group 7 Leather



Two-Seater Right-Arm Full **High Back Sofa**

1350w x 700d x 1350h x 450sh



EVOPHB25



Group 2

Group 3

Group 4

Group 5 Group 6

Group 7 Leather



Three-Seater Left-Arm Full **High Back Sofa**

1850w x 700d x 1350h x 450sh



📳 EVOPHB23 🚍



Group 1 Group 2 Group 3

Group 4

Group 5 Group 6 Group 7

Leather



EVOPHB26 Group 1 Group 2 Group 3

Group 4 Group 5 Group 6 Group 7

Leather

Three-Seater Right-Arm Full

High Back Sofa

1850w x 700d x 1350h x 450sh



Two-Seater Left-Arm Left Half **High Back Sofa**

1350w x 700d x 1350h x 450sh



EVOPHB27

Group 1

Group 4

Group 7



Group 2 Group 3 Group 5 Group 6 Leather



Two-Seater Right-Arm Right Half **High Back Sofa**

1350w x 700d x 1350h x 450sh





Group 2 Group 3

Group 4 Group 5

Group 6 Group 7 Leather

Modular Sofas

Modular Sofas: Modular high back seating system - Increased privacy in open workspaces - Multiple configuration options - CMHR foam - Acoustic qualities Serpentine sprung seat on all rectangular modules - FSC certified wooden frame structure - Chrome frame as standard - Optional wooden feet or Cubeform leg Protective feet - Optional linking mechanism - Power options available - Fits through standard commercial door opening - Delivered part assembled



Serpentine Sprung Seat



Compatible with Cubeform Leg



Three-Seater Left-Arm Two-Thirds High Back Sofa 1850w x 700d x 1350h x 450sh



EVOPHB28



Group 1 Group 2

Group 3 Group 4

Group 5 Group 6

Group 7 Leather



Three-Seater Right-Arm Two-Thirds High Back Sofa

1850w x 700d x 1350h x 450sh



📳 EVOPHB30 🖶

Group 1

Group 2 Group 3

Group 4

Group 5

Group 6

Group 7 Leather



One-Seater Full High Back Sofa with Arms

900w x 700d x 1350h x 450sh



ЕУОРНВ31



Group 1 Group 2

Group 3 Group 4

Group 5

Group 6

Group 7 Leather



Two-Seater Full High Back Sofa with Arms

1500w x 700d x 1350h x 450sh





Group 1 Group 2

Group 3

Group 4 Group 5

Group 6

Group 7 Leather



Three-Seater Full High Back Sofa with Arms

2000w x 700d x 1350h x 450sh



Group 1

Group 2

Group 3

Group 4 Group 5

Group 6

Group 7 Leather

Modular Sofas

Modular Sofas: Modular high back seating system - Increased privacy in open workspaces - Multiple configuration options - CMHR foam - Acoustic qualities Serpentine sprung seat on all rectangular modules - FSC certified wooden frame structure - Chrome frame as standard - Optional wooden feet or Cubeform leg Protective feet - Optional linking mechanism - Power options available - Fits through standard commercial door opening - Delivered part assembled

Evo Plus High Back Finishes

Wooden Finishes for Square, Round and Bevelled Legs

Beech, suffix .../BEL

Add surcharge for Stained Walnut, suffix .../WAL, Stained Espresso, suffix .../ESL, Stained Wenge, suffix .../WEL, Stained Black, suffix .../WHL













Metal Finishes for Standard Evo Plus Leg

Chrome (Standard) - Add surcharge for Silver, suffix .../SF, Black Graphite, suffix .../BGF, White, suffix .../WF, Black Chrome, suffix .../BCF, Black, suffix .../BF, Blue, suffix .../BUF, Coral, suffix .../CRF, Green, suffix .../GNF, Light Grey, suffix .../LGF, Teal, suffix .../TLF, Yellow, suffix .../YEF























Metal Finishes for Cubeform Leg

Add surcharge for Silver, suffix .../CFL/SF, Black Graphite, suffix .../CFL/BGF, White, suffix .../CFL/WF Chrome Effect, suffix .../CFL/CF, Black, suffix .../CFL/BF, Blue, suffix .../CFL/BUF, Coral, suffix .../CFL/CRF, Green, suffix .../CFL/GNF, Light Grey, suffix .../CFL/LGF, Teal, suffix .../CFL/TLF, Yellow, suffix .../CFL/YEF

























Evo Plus High Back Options

Leg Options

Square Wooden Leg, suffix .../SWL Round Wooden Leg, suffix .../RWL Bevelled Wooden Leg, suffix .../BWL Cubeform Leg

Linking Options

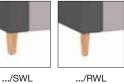
Linking Device (Not available if specified with Cubeform Leg), FTLP

Power Options for Rectangular Units

Right-Hand Port Hole Power Module in Grey, suffix .../PHPMGRH Right-Hand Port Hole Power Module in Black, suffix .../PHPMBRH Right-Hand Port Hole Power Module in White, suffix .../PHPMWRH Left-Hand Port Hole Power Module in Grey, suffix .../PHPMGLH Left-Hand Port Hole Power Module in Black, suffix .../PHPMBLH Left-Hand Port Hole Power Module in White, suffix .../PHPMWLH

3M Wieland Mains Cable, 3M 5M Wieland Mains Cable. 5M 7M Wieland Mains Cable, 7M


Leg Options















.../PHPMBLH





Fabric Selection Reference



Matching Coffee Tables



FTLP

See page 290 See page 290

See page 291

Complementing

Coffee Tables

See page 294

Accompanying Pages

Cushions, see page 202

Evo Plus High Back Privacy Panel

Modular Sofas

Modular Sofas: Free standing privacy panel - Complete with fixed table - Scallop Top - Cable access from underside of table to base of the privacy panel



Privacy Panel for One-Seater Booth

Panel Size - 1000w x 1350h Table Size - 650w x 750d

EVOPHBP1...

Group 1 Group 2 Group 3 Group 4 Group 5 Group 6 Group 7

Leather



Privacy Panel for Two-Seater Booth

Panel Size - 1000w x 1350h Table Size - 1000w x 750d

EVOPHBP2...

Group 1
Group 2
Group 3
Group 4
Group 5
Group 6
Group 7
Leather



Privacy Panel for Three-Seater Booth

Panel Size - 1000w x 1350h Table Size - 1500w x 750d

EVOPHBP3...

Group 1 Group 2 Group 3 Group 4 Group 5 Group 6 Group 7 Leather

Evo Plus High Back Privacy Panel Finishes

MFC Finishes

Ash, Autumn Cherry, Beech, Chester Oak, English Walnut, Grey, Grey Nebraska Oak, Laurentii Wenge, Natural Nebraska Oak, White





















White

Edging Finishes

Add surcharge (per top) for White with Black, White with Laurentii Wenge, White with Plywood Effect







Table Leg, Bracket and Feet Metal Finishes

Silver, suffix .../TLSF, Black Graphite, suffix .../TLBGF, White, suffix .../TLWF

Add surcharge for Chrome Effect, suffix .../TLCF, Black, suffix .../TLBF, Blue, suffix .../TLBUF, Coral, suffix .../TLCRF, Green, suffix .../TLGNF,

Light Grey, suffix .../TLLGF, Teal, suffix .../TLTLF, Yellow, suffix .../TLYEF

























Evo Plus High Back Privacy Panel Options

Cut Out Options

(Required when FDT... Power Modules are specified)

Cut out for Cables in MFC Table, suffix .../CO, add surcharge

Power Options

Flex 2 Gang Desk Top Power Module in Grey, FDT/2P/G
Flex 2 Gang Desk Top Power Module in Black, FDT/2P/B
Flex 2 Gang Desk Top Power Module in White, FDT/2P/W
Desktop Power Module Adhesive Fixing Kit, AFK
3M Wieland Mains Cable, 3M
5M Wieland Mains Cable, 5M
7M Wieland Mains Cable, 7M

Power Options






.../FDT/2P/G

.../AFK

.../5M

Evo Plus Medium Back

Modular Sofas



Medium backed soft seating offers a compromise between open plan spaces and enclosed acoustic pods. Offering a space to communicate with colleagues, Evo Plus Medium Back provides a degree of visual and acoustic privacy and reduces distractions. The back height of this range is 300mm lower than the Evo High Back variant, that allows it to feel slightly less enclosed and more communal. As with the High Back, there are twenty-seven component pieces that can be individually combined, to create dynamic layouts suitable for many different work spaces. A range of options are available with Evo Plus offering various feet options, including a chrome foot, a choice of wooden feet or a Cubeform style leg. There is also the option to add power modules to the rectangular units. The Evo Plus coffee tables further complete the family. Fully upholstered to your specification, Evo Plus Medium Back is a contemporary, versatile choice.



Modular Sofas

Modular Sofas: Modular medium back seating system - Increased privacy in open workspaces - Multiple configuration options - CMHR foam - Acoustic qualities Serpentine sprung seat on all rectangular modules - FSC certified wooden frame structure - Chrome frame as standard - Optional wooden feet or Cubeform leg Protective feet - Optional linking mechanism - Power options available - Fits through standard commercial door opening - Delivered part assembled



Serpentine Sprung Seat



Compatible with Cubeform Leg



Small One-Seater Full **Medium Back Sofa**

600w x 700d x 1050h x 450sh



ЕУОРМВ9



Group 1 Group 2

Group 3

Group 4 Group 5

Group 6 Group 7

Leather



One-Seater Full **Medium Back Sofa**

700w x 700d x 1050h x 450sh



Group 1

Group 2

Group 3 Group 4

Group 5 Group 6

Group 7 Leather



Two-Seater with **Full Medium Back**

1200w x 700d x 1050h x 450sh



Group 1 Group 2 Group 3 Group 4 Group 5

Group 6 Group 7 Leather



Three-Seater Full Medium Back Sofa

1700w x 700d x 1050h x 450sh



Group 1



Group 2

Group 3 Group 4

Group 5

Group 6





Corner with Full Medium Back Sofa

700w x 700d x 1050h x 450sh



EVOPMB13



Group 1 Group 2 Group 3

Group 4 Group 5 Group 6

Group 7 Leather



Curved 90 Degree Full Medium Back Sofa

1400w x 1400d x 1050h x 450sh



Group 1

Group 2 Group 3 Group 4 Group 5

Group 6

Group 7

Leather



Convex Curved 90 Degree Full Medium Back Sofa

1400w x 1400d x 1050h x 450sh

EVOPMB36



Group 1 Group 2

Group 3

Group 4

Group 5 Group 6

Group 7 Leather



Two-Seater Full Left Corner Medium Back Sofa

1200w x 700d x 1050h x 450sh



EVOPMB35



Group 1 Group 2 Group 3

Group 4 Group 5

Group 6 Group 7 Leather



Two-Seater Full Right Corner Medium Back Sofa

1200w x 700d x 1050h x 450sh



📳 EVOPMB34 🚍

Group 1 Group 2 Group 3 Group 4

Group 5 Group 6 Group 7 Leather



Two-Seater Left Half **Medium Back Sofa**

1200w x 700d x 1050h x 450sh



EVOPMB16



Group 1 Group 2 Group 3 Group 4 Group 5 Group 6 Group 7 Leather



Two-Seater Right Half Medium Back Sofa 1200w x 700d x 1050h x 450sh

📳 EVOPMB17 🛑



Group 1 Group 2 Group 3

Group 4 Group 5

Group 6 Group 7 Leather

Modular Sofas

Modular Sofas: Modular medium back seating system - Increased privacy in open workspaces - Multiple configuration options - CMHR foam - Acoustic qualities Serpentine sprung seat on all rectangular modules - FSC certified wooden frame structure - Chrome frame as standard - Optional wooden feet or Cubeform leg Protective feet - Optional linking mechanism - Power options available - Fits through standard commercial door opening - Delivered part assembled



Serpentine Sprung Seat



Compatible with Cubeform Leg



Three-Seater Left Two-Thirds Medium Back Sofa

1700w x 700d x 1050h x 450sh



EVOPMB18



Group 1 Group 2 Group 3 Group 4

Group 5 Group 6

Group 7 Leather



Three-Seater Right Two-Thirds Medium Back Sofa

1700w x 700d x 1050h x 450sh



Group 1

Group 2 Group 3 Group 4

Group 5 Group 6

Group 7 Leather



Three-Seater Middle Third Medium Back Sofa

1700w x 700d x 1050h x 450sh



Group 1 Group 2

Group 3

Group 4

Group 5

Group 6

Group 7 Leather



One-Seater Left-Arm Full Medium Back Sofa

750w x 700d x 1050h x 450sh



Group 1



Group 2 Group 3

Group 4 Group 5 Group 6

Group 7 Leather



One-Seater Right-Arm Full Medium Back Sofa 750w x 700d x 1050h x 450sh

🕵 EVOPMB24 🚍



Group 1 Group 2 Group 3

Group 4 Group 5 Group 6

Group 7

Leather



Two-Seater Left-Arm **Full Medium Back Sofa**

1350w x 700d x 1050h x 450sh



EVOPMB22

Group 1

Group 2 Group 3

Group 4

Group 5

Group 6

Group 7 Leather



Two-Seater Right-Arm Full Medium Back Sofa

1350w x 700d x 1050h x 450sh



Group 1



Group 2

Group 3

Group 4

Group 5

Group 6

Group 7 Leather



Three-Seater Left-Arm Full Medium Back Sofa 1850w x 700d x 1050h x 450sh



EVOPMB23



Group 1

Group 2 Group 3

Group 4 Group 5

Group 6 Group 7 Leather



Three-Seater Right-Arm Full Medium Back Sofa 1850w x 700d x 1050h x 450sh

📳 EVOPMB26 🚍

Group 1 Group 2 Group 3 Group 4

Group 5 Group 6 Group 7 Leather



Two-Seater Left-Arm Left Half Medium Back Sofa 1350w x 700d x 1050h x 450sh



EVOPMB27

Group 1 Group 2 Group 3 Group 4 Group 5

Group 6 Group 7 Leather



Two-Seater Right-Arm Right Half Medium Back Sofa 1350w x 700d x 1050h x 450sh

📳 EVOPMB29 🛑



Group 1 Group 2 Group 3 Group 4

Group 5 Group 6

Modular Sofas

Modular Sofas: Modular medium back seating system - Increased privacy in open workspaces - Multiple configuration options - CMHR foam - Acoustic qualities Serpentine sprung seat on all rectangular modules - FSC certified wooden frame structure - Chrome frame as standard - Optional wooden feet or Cubeform leg Protective feet - Optional linking mechanism - Power options available - Fits through standard commercial door opening - Delivered part assembled



Serpentine Sprung Seat



Compatible with Cubeform Leg



Three-Seater Left-Arm Two-Thirds Medium Back Sofa 1850w x 700d x 1050h x 450sh



EVOPMB28



Group 1

Group 2 Group 3

Group 4

Group 5 Group 6

Group 7

Leather



Three-Seater Right-Arm Two-Thirds Medium Back Sofa

1850w x 700d x 1050h x 450sh





Group 1 Group 2

Group 3

Group 4

Group 5

Group 6

Group 7 Leather



One-Seater Full Medium Back Sofa with Arms

900w x 700d x 1050h x 450sh



EVOPMB31



Group 1 Group 2

Group 3 Group 4

Group 5

Group 6

Group 7 Leather



Two-Seater Full Medium Back Sofa with Arms

1500w x 700d x 1050h x 450sh



EVOPMB32



Group 1 Group 2

Group 3

Group 4

Group 5 Group 6

Group 7 Leather



Three-Seater Full Medium Back Sofa with Arms

2000w x 700d x 1050h x 450sh



Group 1

Group 2

Group 3

Group 4 Group 5

Group 6

Group 7 Leather

Modular Sofas

Modular Sofas: Modular medium back seating system - Increased privacy in open workspaces - Multiple configuration options - CMHR foam - Acoustic qualities Serpentine sprung seat on all rectangular modules - FSC certified wooden frame structure - Chrome frame as standard - Optional wooden feet or Cubeform leg Protective feet - Optional linking mechanism - Power options available - Fits through standard commercial door opening - Delivered part assembled

Evo Plus Medium Back Finishes

Wooden Finishes for Square, Round and Bevelled Legs

Beech, suffix .../BEL

Add surcharge for Stained Walnut, suffix .../WAL, Stained Espresso, suffix .../ESL, Stained Wenge, suffix .../WEL, Stained Black, suffix .../WHL















Metal Finishes for Standard Evo Plus Leg

Chrome (Standard) - Add surcharge for Silver, suffix .../SF, Black Graphite, suffix .../BGF, White, suffix .../WF, Black Chrome, suffix .../BCF, Black, suffix .../BF, Blue, suffix .../BUF, Coral, suffix .../CRF, Green, suffix .../GNF, Light Grey, suffix .../LGF, Teal, suffix .../TLF, Yellow, suffix .../YEF























Metal Finishes for Cubeform Leg

Add surcharge for Silver, suffix .../CFL/SF, Black Graphite, suffix .../CFL/BGF, White, suffix .../CFL/WF Chrome Effect, suffix .../CFL/CF, Black, suffix .../CFL/BF, Blue, suffix .../CFL/BUF, Coral, suffix .../CFL/CRF, Green, suffix .../CFL/GNF, Light Grey, suffix .../CFL/LGF, Teal, suffix .../CFL/TLF, Yellow, suffix .../CFL/YEF

























Evo Plus Medium Back Options

Leg Options

Square Wooden Leg, suffix .../SWL Round Wooden Leg, suffix .../RWL Bevelled Wooden Leg, suffix .../BWL Cubeform Leg

Linking Options

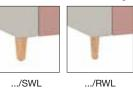
Linking Device (Not available if specified with Cubeform Leg), FTLP

Power Options for Rectangular Units

Right-Hand Port Hole Power Module in Grey, suffix .../PHPMGRH Right-Hand Port Hole Power Module in Black, suffix .../PHPMBRH Right-Hand Port Hole Power Module in White, suffix .../PHPMWRH Left-Hand Port Hole Power Module in Grey, suffix .../PHPMGLH Left-Hand Port Hole Power Module in Black, suffix .../PHPMBLH Left-Hand Port Hole Power Module in White, suffix .../PHPMWLH

3M Wieland Mains Cable, 3M 5M Wieland Mains Cable. 5M 7M Wieland Mains Cable, 7M


Leg Options















.../PHPMBLH





Fabric Selection Reference



Matching Coffee Tables



FTLP



See page 290



Complementing

Coffee Tables

See page 294

Accompanying Pages

See page 290

Cushions, see page 202

Evo Plus Medium Back Privacy Panel

Modular Sofas

Modular Sofas: Free standing privacy panel - Complete with fixed table - Scallop Top - Cable access from underside of table to base of the privacy panel



Privacy Panel for One-Seater Booth

Panel Size - 1000w x 1050h Table Size - 650w x 750d

EVOPMBP1...

Group 1 Group 2 Group 3 Group 4 Group 5 Group 6 Group 7 Leather



Privacy Panel for Two-Seater Booth

Panel Size - 1000w x 1050h Table Size - 1000w x 750d

EVOPMBP2...

Group 1 Group 2 Group 3 Group 4 Group 5 Group 6 Group 7 Leather



Privacy Panel for Three-Seater Booth

Panel Size - 1000w x 1050h Table Size - 1500w x 750d

EVOPMBP3...

Group 1 Group 2 Group 3 Group 4 Group 5 Group 6 Group 7 Leather

Evo Plus Medium Back Privacy Panel Finishes

MFC Finishes

Ash, Autumn Cherry, Beech, Chester Oak, English Walnut, Grey, Grey Nebraska Oak, Laurentii Wenge, Natural Nebraska Oak, White

Ash



















White

Edging Finishes

Add surcharge (per top) for White with Black, White with Laurentii Wenge, White with Plywood Effect







Table Leg, Bracket and Feet Metal Finishes

Silver, suffix .../TLSF, Black Graphite, suffix .../TLBGF, White, suffix .../TLWF Add surcharge for Chrome Effect, suffix .../TLCF, Black, suffix .../TLBF, Blue, suffix .../TLBUF, Coral, suffix .../TLCRF, Green, suffix .../TLLGF, Teal, suffix .../TLTLF, Yellow, suffix .../TLYEF

























Evo Plus Medium Back Privacy Panel Options

Cut Out Options

(Required when FDT... Power Modules are specified) Cut out for Cables in MFC Table, suffix .../CO, add surcharge

Power Options

Flex 2 Gang Desk Top Power Module in Grey, FDT/2P/G Flex 2 Gang Desk Top Power Module in Black, FDT/2P/B Flex 2 Gang Desk Top Power Module in White, FDT/2P/W Desktop Power Module Adhesive Fixing Kit, AFK 3M Wieland Mains Cable, 3M 5M Wieland Mains Cable, 5M 7M Wieland Mains Cable, 7M

Power Options








FDT/2P/G

AFK

5M

Modular Sofas



Evo Plus embraces the modern movement towards an agile environment. This modular seating range is designed to give architects the freedom to create layouts around unique work spaces. The Evo Plus family incorporates chairs, curved corners, chaise longues, triangular sections, sofas and coffee tables, making it suitable in any contemporary interior. It can be used as a standalone module or linked to create unique lounging areas in large open spaces. A range of options are available with Evo Plus offering various feet options, including a chrome foot, a choice of wooden feet or a Cubeform style leg. There is also the option to add power modules to the rectangular units. Evo Plus effortlessly partners versatility with contemporary modular design in a range of settings across corporate and hospitality environments.



Modular Sofas

Modular Sofas: Modular seating system - Multiple configuration options - CMHR foam - Serpentine sprung seat on all rectangular modules FSC certified wooden frame structure - Chrome frame as standard - Optional wooden feet or Cubeform leg - Protective feet - Optional linking mechanism Power options available



Serpentine Sprung Seat



Compatible with Cubeform Leg



Small One-Seater Sofa

600w x 700d x 450h x 450sh







Group 1 Group 2

Group 3 Group 4 Group 5 Group 6

Group 7 Leather



One-Seater Sofa

700w x 700d x 450h x 450sh





Group 1 Group 2 Group 3 Group 4 Group 5 Group 6 Group 7



Two-Seater Sofa

1200w x 700d x 450h x 450sh



EVOP3



Group 1 Group 2 Group 3 Group 4 Group 5 Group 6

Group 7 Leather



Three-Seater Sofa

1700w x 700d x 450h x 450sh



Group 1

Group 2 Group 3

Group 4 Group 5

Group 6 Group 7

Leather



45 Degree Sofa

555w x 700d x 450h x 450sh EVOP5

Group 1

Group 2

Group 3

Group 4

Group 5

Group 6

Group 7

Leather



Leather

990w x 700d x 450h x 450sh



90 Degree Sofa

EVOP6

Group 1

Group 2

Group 3

Group 4

Group 5

Group 6

Group 7

Leather



180 Degree Sofa

1400w x 700d x 450h x 450sh



EVOP7

Group 1

Group 2

Group 3

Group 4

Group 5

Group 6

Group 7

Leather



Curved 90 Degree Sofa

1400w x 1400d x 450h x 450sh



Group 1

Group 2

Group 3

Group 4

Group 5

Group 6

Group 7 Leather



Small One-Seater Full Back Sofa

600w x 700d x 750h x 450sh



EVOP9



Group 1 Group 2

Group 3 Group 4 Group 5

Group 6 Group 7 Leather



One-Seater Full Back Sofa

700w x 700d x 750h x 450sh



EVOP10



Group 1 Group 2

Group 3 Group 4 Group 5 Group 6

Group 7

Leather



Two-Seater Full Back Sofa 1200w x 700d x 750h x 450sh





Group 1 Group 2 Group 3

Group 4 Group 5 Group 6

Group 7 Leather



Three-Seater Full Back Sofa 1700w x 700d x 750h x 450sh



Group 1

Group 2 Group 3

Group 4 Group 5

Group 6 Group 7 Leather

Modular Sofas

Modular Sofas: Modular seating system - Multiple configuration options - CMHR foam - Serpentine sprung seat on all rectangular modules FSC certified wooden frame structure - Chrome frame as standard - Optional wooden feet or Cubeform leg - Protective feet - Optional linking mechanism Power options available



Serpentine Sprung Seat



Compatible with Cubeform Leg



Corner Full Back Sofa 700w x 700d x 750h x 450sh



€ EVOP13



Group 1 Group 2 Group 3

Group 4 Group 5 Group 6 Group 7

Leather



Curved 90 Degree Full Back Sofa

1400w x 1400d x 750h x 450sh





Group 3 Group 4 Group 5 Group 6 Group 7 Leather



Convex Curved 90 Degree Full Back Sofa

1400w x 1400d x 750h x 450sh



Group 1 Group 2 Group 3 Group 4 Group 5 Group 6 Group 7

Leather



Curved 180 Degree Full Back Sofa

1400w x 700d x 750h x 450sh

EVOP15

Group 1 Group 2 Group 3 Group 4 Group 5 Group 6 Group 7 Leather



Two-Seater Full Left Corner Back Sofa 1200w x 700d x 750h x 450sh



(iii) EVOP35



Group 1 Group 2 Group 3 Group 4

Group 5 Group 6 Group 7

Leather



Two-Seater Full **Right Corner Back Sofa** 1200w x 700d x 750h x 450sh



EVOP34



Group 1 Group 2 Group 3 Group 4 Group 5 Group 6 Group 7 Leather



Two-Seater Left Half Back Sofa 1200w x 700d x 750h x 450sh





Group 1 Group 2 Group 3 Group 4 Group 5 Group 6 Group 7

Leather



Two-Seater **Right Half Back Sofa** 1200w x 700d x 750h x 450sh



Group 1



Group 2 Group 3 Group 4 Group 5

Group 6 Group 7 Leather



Three-Seater Left Two-Thirds Back Sofa 1700w x 700d x 750h x 450sh



EVOP18

■



Group 1 Group 2 Group 3 Group 4 Group 5 Group 6 Group 7 Leather



Three-Seater Right Two-Thirds Back Sofa 1700w x 700d x 750h x 450sh





Group 1 Group 2 Group 3 Group 4 Group 5 Group 6 Group 7 Leather



Three-Seater Middle Third Back Sofa 1700w x 700d x 750h x 450sh



EVOP20

Group 1 Group 2 Group 3 Group 4 Group 5

Group 6 Group 7 Leather

Modular Sofas

Modular Sofas: Modular seating system - Multiple configuration options - CMHR foam - Serpentine sprung seat on all rectangular modules FSC certified wooden frame structure - Chrome frame as standard - Optional wooden feet or Cubeform leg - Protective feet - Optional linking mechanism Power options available



Serpentine Sprung Seat



Compatible with Cubeform Leg



One-Seater Left-Arm **Full Back Sofa**

750w x 700d x 750h x 450sh



EVOP21



Group 1

Group 2 Group 3 Group 4

Group 5 Group 6

Group 7 Leather



One-Seater Right-Arm Full Back Sofa

750w x 700d x 750h x 450sh







Group 1 Group 2

Group 3

Group 4 Group 5 Group 6 Group 7

Leather



Two-Seater Left-Arm Full Back Sofa

1350w x 700d x 750h x 450sh







Group 1 Group 2 Group 3 Group 4

Group 5 Group 6 Group 7

Leather



Two-Seater Right-Arm Full Back Sofa

1350w x 700d x 750h x 450sh





Group 2

Group 3

Group 4 Group 5

Group 6

Group 7





Three-Seater Left-Arm

Full Back Sofa

1850w x 700d x 750h x 450sh

EVOP23

Group 1

Group 2

Group 3

Group 4

Group 5

Group 6

Group 7

Leather

Three-Seater Right-Arm

Full Back Sofa 1850w x 700d x 750h x 450sh



EVOP26

Group 1 Group 2 Group 3

Group 5 Group 6 Group 7

Leather

Group 4



Two-Seater Left-Arm Half Back Sofa

1350w x 700d x 750h x 450sh



EVOP27



Group 1 Group 2 Group 3 Group 4 Group 5

Group 6 Group 7 Leather



Two-Seater Right-Arm Half Back Sofa

1350w x 700d x 750h x 450sh



Group 1



Group 2

Group 3

Group 4

Group 5

Group 6

Group 7 Leather



Three-Seater Left-Arm Two-Thirds Back Sofa

1850w x 700d x 750h x 450sh



EVOP28

Group 1 Group 2 Group 3

Group 5 Group 6

Group 4

Group 7 Leather

Three-Seater Right-Arm Two-Thirds Back Sofa

1850w x 700d x 750h x 450sh





Group 1 Group 2 Group 3 Group 4 Group 5 Group 6

Group 7 Leather

Modular Sofas

Modular Sofas: Modular seating system - Multiple configuration options - CMHR foam - Serpentine sprung seat on all rectangular modules FSC certified wooden frame structure - Chrome frame as standard - Optional wooden feet or Cubeform leg - Protective feet - Optional linking mechanism Power options available



Serpentine Sprung Seat



Compatible with Cubeform Leg



One-Seater Full Back Sofa with Arms

900w x 700d x 750h x 450sh









Group 2 Group 3

Group 4 Group 5 Group 6 Group 7

Leather



Two-Seater Full Back Sofa with Arms

1500w x 700d x 750h x 450sh







Group 1 Group 2 Group 3 Group 4 Group 5 Group 6 Group 7 Leather



Three-Seater Full Back Sofa with Arms

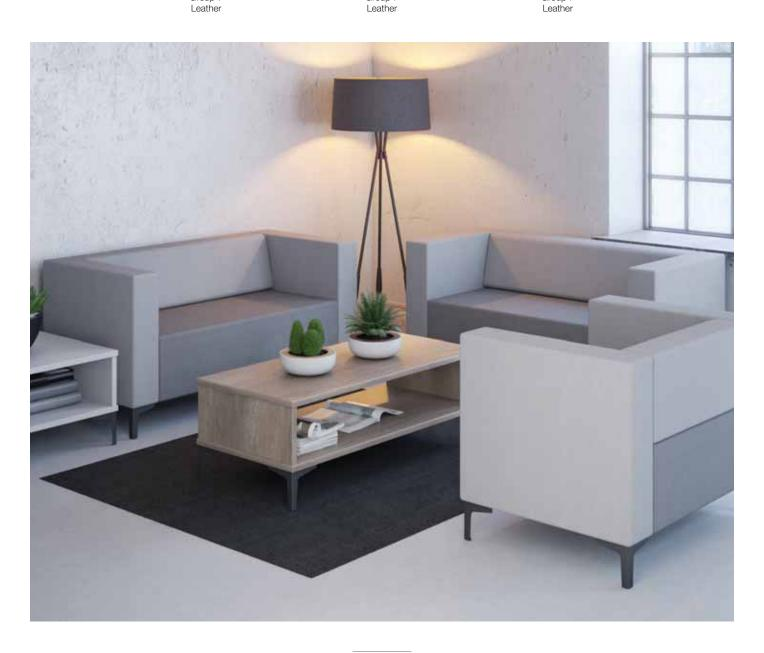
2000w x 700d x 750h x 450sh



(■) EVOP33 =



Group 1 Group 2 Group 3 Group 4 Group 5 Group 6 Group 7



Modular Sofas

Modular Sofas: Modular seating system - Multiple configuration options - CMHR foam - Serpentine sprung seat on all rectangular modules FSC certified wooden frame structure - Chrome frame as standard - Optional wooden feet or Cubeform leg - Protective feet - Optional linking mechanism Power options available

Evo Plus Finishes

Wooden Finishes for Square, Round and Bevelled Legs

Beech, suffix .../BEL

Add surcharge for Stained Walnut, suffix .../WAL, Stained Espresso, suffix .../ESL, Stained Wenge, suffix .../WEL, Stained Black, suffix .../WHL













.../WHL

Metal Finishes for Standard Evo Plus Leg

Chrome (Standard) - Add £46 for Silver, suffix .../SF, Black Graphite, suffix .../BGF, White, suffix .../WF, Black Chrome, suffix .../BCF, Black, suffix .../BF, Blue, suffix .../BUF, Coral, suffix .../CRF, Green, suffix .../GNF, Light Grey, suffix .../LGF, Teal, suffix .../TLF, Yellow, suffix .../YEF























Metal Finishes for Cubeform Leg

Add surcharge for Silver, suffix .../CFL/SF, Black Graphite, suffix .../CFL/BGF, White, suffix .../CFL/WF, Chrome Effect, suffix .../CFL/CF, Black, suffix .../CFL/BF, Blue, suffix .../CFL/BUF, Coral, suffix .../CFL/CRF,

Green, suffix .../CFL/GNF, Light Grey, suffix .../CFL/LGF, Teal, suffix .../CFL/TLF, Yellow, suffix .../CFL/YEF

























Evo Plus Options

Leg Options

Square Wooden Leg, suffix .../SWL Round Wooden Leg, suffix .../RWL Bevelled Wooden Leg, suffix .../BWL Cubeform Leg

Linking Options

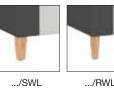
Linking Device (Not available if specified with Cubeform Leg), FTLP

Power Options for Rectangular Units

Right-Hand Port Hole Power Module in Grey, suffix .../PHPMGRH Right-Hand Port Hole Power Module in Black, suffix .../PHPMBRH Right-Hand Port Hole Power Module in White, suffix .../PHPMWRH Left-Hand Port Hole Power Module in Grey, suffix .../PHPMGLH Left-Hand Port Hole Power Module in Black, suffix .../PHPMBLH Left-Hand Port Hole Power Module in White, suffix .../PHPMWLH

3M Wieland Mains Cable, 3M 5M Wieland Mains Cable. 5M 7M Wieland Mains Cable, 7M


Leg Options















.../PHPMBLH



.../PHPMBRH



Fabric Selection Reference



When multiple fabric bands are specified, the unit price will reflect the highest fabric band requested

Matching Coffee Tables





See page 290



Complementing

Coffee Tables

See page 291

See page 294


Accompanying Pages

See page 290

Cushions, see page 202

Ella

Modular Sofas



Ella is an elegant modular sofa range that combines sharp lines with distinct geometric form. The Ella family incorporates chairs, benches, chaise longues and coffee tables, assuring its suitability to any contemporary interior. All of the units sit on a purpose engineered steel sled leg which is available in a variety of epoxy painted finishes. Ella fulfils the brief either as a standalone sofa or as a modular upholstered collection. The range delivers the visual, functional and comfort needs of both corporate and leisure environments as well as lounges, hotel foyers and retail interiors.



Modular Sofas

Modular Sofas: Fully upholstered - CMHR foam - Serpentine sprung seat - Hardwood frame structure - Steel sled leg with epoxy powder coated finish Chrome effect paint as standard - Protective glides



One-Seater Full Back Sofa 600w x 800d x 800h x 460sh



Two-Seater Full Back Sofa 1200w x 800d x 800h x 460sh



Three-Seater Full Back Sofa 1800w x 800d x 800h x 460sh



One-Seater Full Corner **Back Sofa**

820w x 820d x 800h x 460sh

ELL1	ELL2	ELL3	ELL4
Group 1	Group 1	Group 1	Group 1
Group 2	Group 2	Group 2	Group 2
Group 3	Group 3	Group 3	Group 3
Group 4	Group 4	Group 4	Group 4
Group 5	Group 5	Group 5	Group 5
Group 6	Group 6	Group 6	Group 6
Group 7	Group 7	Group 7	Group 7
Leather	Leather	Leather	Leather



One-Seater Left-Arm Full Back Sofa 720w x 800d x 800h x 460sh



One-Seater Right-Arm Full Back Sofa 720w x 800d x 800h x 460sh



Two-Seater Left-Arm Full Back Sofa 1320w x 800d x 800h x 460sh

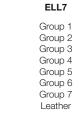


Two-Seater Right-Arm Full Back Sofa 1320w x 800d x 800h x 460sh

ELL8
Group 1
Group 2
Group 3
Group 4
Group 5
Group 6
Group 7
Leather











	THE COULT I AN EACH COIL		
with Arms			
	1440w x 800d x 800h x 460sh		

Three-Seater Left-Arm Full Back Sofa 1920w x 800d x 800h x 460sh	Three-Seater Right-Arm Full Back Sofa 1920w x 800d x 800h x 460sh	One-Seater Full Back Sofa with Arms 840w x 800d x 800h x 460sh	Two-Seater Full Back Sofa with Arms 1440w x 800d x 800h x 460sh
ELL9	ELL10	ELL11	ELL12
Group 1	Group 1	Group 1	Group 1
Group 2	Group 2	Group 2	Group 2
Group 3	Group 3	Group 3	Group 3
Group 4	Group 4	Group 4	Group 4
Group 5	Group 5	Group 5	Group 5
Group 6	Group 6	Group 6	Group 6
Group 7	Group 7	Group 7	Group 7
Leather	Leather	Leather	Leather

Modular Sofas

Modular Sofas: Fully upholstered - CMHR foam - Serpentine sprung seat - Hardwood frame structure - Steel sled leg with epoxy powder coated finish Chrome effect paint as standard - Protective glides



Three-Seater Full Back Sofa with Arms

2040w x 800d x 800h x 460sh



Small Footstool 600w x 800d x 460h x 460sh



Large Footstool 1200w x 800d x 460h x 460sh

ELL13	
Group 1	
Group 2	
Group 3	
Group 4	
Group 5	
Group 6	
Group 7	
Leather	

ELL14	
Group 1 Group 2 Group 3 Group 4 Group 5 Group 6 Group 7 Leather	

ELL15 Group 1 Group 2 Group 3 Group 4 Group 5 Group 6 Group 7 Leather

Ella Finishes

Frame Finishes for Sled Leg

Chrome (Standard), Silver, suffix .../SF, Black Graphite, suffix .../BGF, White, suffix .../WF Add surcharge for Black, suffix .../BF, Blue, suffix .../CRF, Green, suffix .../CRF, Light Grey, suffix .../LGF, Teal, suffix .../LGF, Teal, suffix .../CRF, Green, suffix .../CRF, Gre



















Frame Finishes for Cubeform Leg

Add surcharge for Silver, suffix .../CFL/SF, Black Graphite, suffix .../CFL/BGF, White, suffix .../CFL/WF, Black, suffix .../CFL/BF, Blue, suffix .../CFL/BUF, Coral, suffix .../CFL/CRF, Green, suffix .../CFL/GNF, Light Grey, suffix .../CFL/LGF, Teal, suffix .../CFL/TLF, Yellow, suffix .../CFL/YEF





















Ella Options

Leg Options

Cubeform Leg, see above for prices

Linking Options


Linking Device, FTLP, add surcharge

Leg Options



.../CFL

Linking Options



FTLP

Fabric Selection Reference



When multiple fabric bands are specified, the unit price will reflect the highest fabric band requested.

Matching Coffee Tables





See page 290


See page 291

Accompanying Pages

Cushions, see page 202

Hektor

Soft Seating



Hektor is a unique seating range designed with nature and minimalism in mind. Its combination of raw materials delivers an armchair and a two-seater sofa with luxurious proportions. The Scandinavian inspired arrangement allows you to create an authentic and natural environment, with its structure displaying a pure blend of beech wood and steel.



Soft Seating

Soft Seating: One or two-seater - Fully upholstered - CMHR foam - Six solid wood frame finishes on wooden sofas - Black metalwork as standard



One-Seater Sofa 860w x 760d x 795h x 410sh



Two-Seater Sofa 1630w x 760d x 795h x 410sh

HEK1	HEK2
Group 1	Group 1
Group 2	Group 2
Group 3	Group 3
Group 4	Group 4
Group 5	Group 5
Group 6	Group 6
Group 7	Group 7
Leather	Leather

Hektor Finishes

Wooden Frame Finishes

Beech, suffix .../BEL

Add surcharge for Stained Walnut, suffix .../WAL, Stained Espresso, suffix .../ESL, Stained Wenge, suffix .../WEL, Stained Black, suffix .../WHL



Metal Frame Finishes

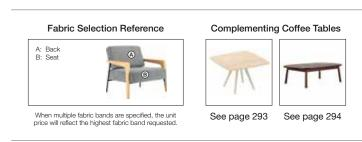
Black (Standard) - Add surcharge for Silver, suffix .../SF, Black Graphite, suffix .../BGF, White, suffix .../WF, Chrome Effect, suffix .../CF, Blue, suffix .../BUF, Coral, suffix .../CRF, Green, suffix .../GNF, Light Grey, suffix .../LGF, Teal, suffix .../TLF, Yellow, suffix .../YEF



Hektor Options

Two-Tone Upholstery Options

Two-Tone Upholstery, suffix .../TT, add surcharge



Accompanying Pages

Cushions, see page 202

Kouch

Soft Seating



Taking inspiration from popular Scandinavian designs, Kouch uses a graceful wooden frame to support a fully upholstered one or two-seater sofa. The frame is overlaid with interwoven webbing for flexible support and cushioned with comfortable high density, fire retardant foam. The solid wooden frame gives a natural and earthy character to the couch, making it suitable for both modern and traditional environments.



Soft Seating: One or two-seater - Sprung seat - CMHR foam - Six solid wood frame finishes on wooden sofas - Button detailing and piped seam as standard



One-Seater Sofa 770w x 760d x 815h x 450sh



Iwo-Seater Sota		
1350w x 760d x 815h x 450sh		
KOU2		

KOU1	KOU2
Group 1	Group 1
Group 2	Group 2
Group 3	Group 3
Group 4	Group 4
Group 5	Group 5
Group 6	Group 6
Group 7	Group 7
Leather	Leather

Kouch Finishes

Wooden Frame Finishes for One-Seater Sofa

Beech, suffix .../BEL

Add surcharge for Stained Walnut, suffix .../WAL, Stained Espresso, suffix .../ESL, Stained Wenge, suffix .../WEL, Stained Black, suffix .../BKL, White, suffix .../WHL

Wooden Frame Finishes for Two-Seater Sofa

Add £0 for Beech, suffix .../BEL

Add surcharge for Stained Walnut, suffix .../WAL, Stained Espresso, suffix .../WEL, Stained Wenge, suffix .../WEL, Stained Black, suffix .../WHL













Kouch Options

Single Colour Contrasting Button Options for One-Seater Sofa

For Group 1, suffix .../CB1, add surcharge - For Group 2, suffix .../CB2, add surcharge - For Group 3, suffix .../CB3, add surcharge - For Group 4, suffix .../CB4, add surcharge - For Group 7, suffix .../CB7, add surcharge - For Group 7, suffix .

Single Colour Contrasting Button Options for Two-Seater Sofa

For Group 1, suffix .../CB1, add surcharge - For Group 2, suffix .../CB2, add surcharge - For Group 3, suffix .../CB3, add surcharge - For Group 4, suffix .../CB4, add surcharge - For Group 5, suffix .../CB5, add surcharge - For Group 6, suffix .../CB6, add surcharge - For Group 7, suffix .../CB7, add surcharge - For Group 7, suffix .../CB7, add surcharge - For Group 7, suffix .../CB7, add surcharge - For Group 8, suffix .../CB1, add surcharge - For Group 9, suffix .../CB2, add surcharge - For Group 9, suffix .../CB1, add surcharge - For Group 9, suffix .../CB1, add surcharge - For Group 9, suffix .../CB1, add surcharge - For Group 9, suffix .../CB2, add surcharge - For Group 9, suffix .../CB1, add surcharge - For Group 9, suffix .../CB2, add surcharge - For Group 9, suffix .

Multiple Colour Contrasting Button Options

For multiple colourway contrasting buttons, contact customer services for prices.

Contrasting Buttons



Matching Coffee Tables



See page 294

Accompanying Pages

Cushions, see page 202

Sofia

Tub Chairs



Sofia carries an elegant and minimalistic design with a comfortable structure. The generous proportions provide a graceful seat to take the weight off your feet and relax. Fully upholstered, it is constructed on a solid hardwood frame, overlaid with interwoven webbing for flexible support and cushioned with comfortable high-density, fire-retardant foam. Sofia is available as a one-seater or two-seater tub chair and is a stunning addition to any modern workspace.



Sofia

Tub Chairs

Tub Chairs: One or two-seater - Unique stylish design - Fully upholstered - Solid hardwood frame - CMHR foam - Fixed seat cushion - Protective feet



One-Seater Tub Chair 730w x 700d x 845h x 450sh



Two-Seater Tub Chair 1230w x 700d x 830h x 450sh


SOF1	SOF2
Group 1	Group 1
Group 2	Group 2
Group 3	Group 3
Group 4	Group 4
Group 5	Group 5
Group 6	Group 6
Group 7	Group 7
Leather	Leather

Accompanying Pages

Cushions, see page 202

Nero

Tub Chairs



Nero's soft rounded form offers a retro, yet classic design. With its fully upholstered soft leather finish it exudes the class and exclusivity normally associated with bespoke, premium priced seating. It is available as a single armchair or two-seater sofa. Built on a solid hardwood frame and available in a choice of black or red leather, Nero is perfect for use in lounge, reception or third space areas.



Tub Chairs

Tub Chairs: One or two-seater - Black or red leather - Solid hardwood frame - CMHR foam - Protective glides



One-Seater Tub Chair 680w x 640d x 770h x 455sh

NE1B Black Leather

NE1R Red Leather



Two-Seater Tub Chair 1280w x 640d x 770h x 475sh

NE2B Black Leather

NE2R

Red Leather

Nero Finishes

Leather Finishes

Black, Red

Black

Red

Accompanying Pages

Cushions, see page 202

Cushions



Cushions add comfort and expression to the landscape of our soft seating collections encompassing colour, pattern and texture. Drawing upon our extensive upholstery skills, we are able to offer cushions made to your desired fabric specification in two available sizes, 400mm x 400mm square or 600mm x 400mm rectangular. Within the removable zipped cover, there is a hollowfibre filling.



Cushions

Cushions: Available as a 390mm x 390mm square cushion - Available as a 590mm x 390mm rectangular cushion - Hollowfibre filling - Removable cover



Square Cushion 390w x 150d x 390h

SQC

Group 1
Group 2
Group 3
Group 4
Group 5
Group 6
Group 7
Leather




Rectangular Cushion 590w x 150d x 390h

REC	
Group 1	
Group 2	
Group 3	
Group 4	
Group 5	
Group 6	
Group 7	
Leather	

Pill

Modular Seating



Pill's striking and distinctive design combines comfortable modular seating with a unique look, delivering an original, yet multi-functional piece of furniture, unseen anywhere else. Its cleverly concealed tables are hidden within the modular seat, to create an informal meet and greet area, with space saving advantages. Inter-connecting tables allow Pill modules to be linked together at any angle up to 45°, establishing flexible and inspirational collaborative areas in a vast range of applications.



Modular Seating

Modular Seating: Fully upholstered modules - Six solid wood frame finishes on tables - Interconnecting tables available for adaptable configurations



Modular Seating System with Table

1850w x 600d x 440h x 440sh

PIL...

Group 1

Group 2

Group 3

Group 4

Group 5 Group 6

Group 7

Leather

PILCT...

Interconnecting Table 650w x 490d x 320h



Table Finishes

Ash, suffix .../AS

Add surcharge for Stained Walnut, suffix .../WA, Stained Espresso, suffix .../ES, Stained Wenge, suffix .../WE, Stained Black, suffix .../BK, White, suffix .../WH














Accompanying Pages

Qualifies for Chair in a Box Delivery Service, see page 8

Segment

Modular Units



Segment makes a vibrant, playful statement in terms of contemporary, modular furniture. Its distinctive design allows the units to be specified to work around you and your needs. It works especially well in a fluid, multi-functional space with changing needs or compromised space. Several different shapes make up the family including squared, circular, triangular, eclipse and rectangular, that are able to blend in with an array of environments. Fully upholstered to your specification the Segment range is built on a hardwood frame, cushioned with fire-resistant foam and fitted with protective feet. Multiple applications apply with Segment and it can work particularly well in waiting areas, bars, breakout zones and educational facilities.



Modular Units

Modular Units: Modular seating system - Multiple configuration options or stand-alone use - Fully upholstered - Hardwood frame - CMHR foam - Protective feet



Square Modular Unit 410w x 410d x 450h



Circular Modular Unit

410w x 410d x 450h

SEGA

Group 1	
Group 2	
Group 3	
Group 4	
Group 5	
Group 6	
Group 7	
Leather	

SEGB

Group 1	
Group 2	
Group 3	
Group 4	
Group 5	
Group 6	

Group 7 Leather



Triangular Modular Unit

420w x 370d x 450h



Eclipse Modular Unit

410w x 365d x 450h



Rectangular Modular Unit 1010w x 410d x 450h

SEGC

Group 1
Group 2
Group 3
Group 4
Group 5
Group 6
Group 7
Leather

SEGD	
Group 1	
Group 2	
Group 3	
Group 4	
Group 5	
Group 6	
Group 7	
Leather	

SEGE

Gr	oup	1
Gr	oup	2
Gr	oup	3
Gr	oup	4
Gr	oup	5
Gr	oup	6
Gr	oup	7
Le	athe	er

Segment Options

Two-Tone Upholstery Options

Two-Tone Upholstery, suffix .../TT, add surcharge


Fabric Selection Reference



When multiple fabric bands are specified, the unit price will reflect the highest fabric band requested.

Adaptiv

Modular Units



Graphic silhouette and colour define the soft, generous volumes of Adaptiv. A family of seating modules that have been designed to work as standalone units or grouped together in clusters. Adaptiv provides a casual touch of comfort along with aesthetically pleasing qualities in an agile workplace. Available in six different forms including circular, eclipse, double eclipse, square, rectangular and wedge, all fitted with protective feet with the option of chromed legs or castors for easy movement.



Modular Units

Modular Units: Versatile modular seating system - Suitable in a variety of environments - Multiple configuration options or standalone use - Fully upholstered Hardwood frame - CMHR foam - Protective Feet



Circular Modular Unit

450h

AC1200	AC1000	AC800	AC600
1200w x 1200d	1000w x 1000d	800w x 800d	600w x 600d
	Grou Grou		
	Grou		
	Grou		
	Grou	ıp 5	

Group 6 Group 7 Leather



Eclipse Modular Unit

450h

AE1200 1200w x 1105d	AE1000 1000w x 920d	AE800 800w x 740d	AE600 600w x 555d
	Gro	up 1	
	Gro	up 2	
	Gro	up 3	
	Gro	up 4	
	Gro	up 5	
	Gro	up 6	
	Gro	лр 7	
	Lea	ther	



Double Eclipse Modular Unit

450h

ADE1200 1200w x 1010d	ADE1000 1000w x 835d	ADE800 800w x 680d	ADE600 600w x 505d
	Grou	up 1	
	Grou	.ip 2	
	Grou	up 3	
	Grou	лр 4	
	Grou	лр 5	
	Grou	лр 6	
	Grou	лр 7	
	Lea	ther	



Square Modular Unit

450h

AS1200 1200w x 1200d	AS1000 1000w x 1000d	AS800 800w x 800d	AS600 600w x 600d
	Grou	ıp 1	
	Grou	ip 2	
	Grou	ip 3	
	Grou	ip 4	
	Grou	ip 5	
	Grou	ip 6	
	Grou	ıp 7	
	Leat	her	



Rectangle Modular Unit

450h

AR1200/800 AR1200/600 1200w x 800d 1200w x 600d

Group 1 Group 2 Group 3 Group 4 Group 5 Group 6 Group 7

Leather



Wedge Modular Unit

450h

40011
AW800 800w x 695d
Group 1 Group 2 Group 3 Group 4 Group 5 Group 6 Group 7 Leather

Adaptiv

Modular Units

Modular Units: Versatile modular seating system - Suitable in a variety of environments - Multiple configuration options or standalone use - Fully upholstered Hardwood frame - CMHR foam - Protective Feet

Adaptiv Options

Base Options

Chrome Legs, suffix .../CL Castors, suffix .../C, add surcharge

Full Back Options for 600mm Circular (AC600) and 600mm Eclipse (AE600) Units

For Group 1, suffix .../FB1, add surcharge -

For Group 2, suffix .../FB2, add surcharge - For Group 3, suffix .../FB3, add surcharge - For Group 4, suffix .../FB4, add surcharge For Group 5, suffix .../FB5, add surcharge - For Group 6, suffix .../FB6, add surcharge - For Group 7, suffix .../FB7, add surcharge - For Leather, suffix .../FBL, add surcharge -

Half Back Options for 600mm Circular (AC600) and 600mm Eclipse (AE600) Units

For Group 5, suffix .../HB5, add surcharge -

For Group 1, suffix .../HB1, add surcharge - For Group 2, suffix .../HB2, add surcharge - For Group 3, suffix .../HB3, add surcharge - For Group 4, suffix .../HB4, add surcharge -For Group 6, suffix .../HB6, add surcharge - For Group 7, suffix .../HB7, add surcharge - For Leather, suffix .../HBL, add surcharge





Luca

Upholstered Stool



This exciting range activates a fun and vibrant finish into the working environment. Perfect for use within breakout and reception areas, its stackable ability offers multiple seating additions, with a space saving solution when not in use.



Low Stool: Stackable units - Protective feet



Low Stool 590w x 480d x 480h x 465sh

LUC

Group 1 Group 2 Group 3 Group 4 Group 5 Group 6 Group 7

Accompanying Pages

Qualifies for Chair in a Box Delivery Service, see page ${\bf 8}$

Conference / Meeting Tables

Various Conference / Meeting Ranges, Storage and Accessories



Taking inspiration from our core desking ranges, the Conference / Meeting portfolio delivers solutions and options that offer full flexibility, modern finishes and budgets to suit. Each table within the collection can be specified with wire management options and surface mounted power, data, and USB charging modules.



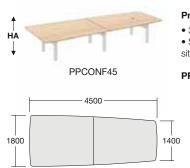
The introduction of timber framework into the portfolio with Lux Boardroom tables provides clients with a contemporary option to complement their workspace and make a lasting impression. The elegant Progress Plus Sit-Stand conference room table available in two configurations, with height adjustment of 650mm to 1280mm by use of a surface mounted touchpad, capable of accommodating up to 10 or 14 people.

Progress Plus Height Adjustable Conference Tables

MFC: Available in Ash, Autumn Cherry, Beech, Chester Oak, English Walnut, Grey, Grey Nebraska Oak, Laurentii Wenge, Natural Nebraska Oak and White Available in Black - Nanotech on 25mm Desktops only
Wenge, Black and Plywood Effect - Edging on 25mm White MFC and Black Nanotech only Nanotech:

Edging:

Available in Silver, Black Graphite and White Metalwork:

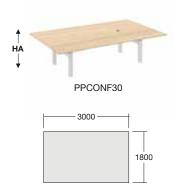


Progress Plus Electric Height Adjustable Half-Barrel Conference Table

- 3 week lead time. 2x 25mm top panels. Complete with horizontal cable trays.
- Sit / stand height adjustment of 650mm-1280mm via electronic up / down keypad situated on the desktop. • Anti-collision as standard.

PPCONF45 - 4500w x 1800/1400d x 650-1280h

2x 2250mm Sections - Seating up to 14 People



Progress Plus Electric Height Adjustable Rectangular Conference Table

- 3 week lead time. 2x 25mm top panels. Complete with horizontal cable trays.
- Sit / stand height adjustment of 650mm-1280mm via electronic up / down keypad situated on the desktop.
- Anti-collision as standard.

PPCONF30 - 3000w x 1800d x 650-1280h

1x 3000mm Sections - Seating up to 10 People



Conference / Meeting

Aerofoil Fixed Height Conference Tables

MFC: Available in Ash, Autumn Cherry, Beech, Chester Oak, English Walnut, Grey, Grey Nebraska Oak, Laurentii Wenge, Natural Nebraska Oak and White

Nanotech: Available in Black (3 Week Lead Time) - Nanotech on 25mm Desktops only

Available in Oak and Walnut (3 Week Lead Time) Veneer:

Edging:

Wenge, Black and Plywood Effect - Edging on 25mm White MFC and Black Nanotech only
Available in Silver, Black Graphite and White - Available in Blue, Coral, Green, Light Grey, Teal and Yellow Metalwork:



Aerofoil Boardroom Table

• Standard lead times. • 2x 25mm top panels. • Horizontal and vertical cable management.

 \bullet Barrel shaped top with elliptical base and silver extruded uprights.

ABT40 - 4000w x 1300d x 740h

2x 2000mm Sections - Seating up to 14 People

ABT38 - 3800w x 1300d x 740h

2x 1900mm Sections - Seating up to 12 People

ABT36 - 3600w x 1300d x 740h

2x 1800mm Sections - Seating up to 12 People

ABT34 - 3400w x 1300d x 740h

2x 1700mm Sections - Seating up to 10 People

ABT32 - 3200w x 1300d x 740h

2x 1600mm Sections - Seating up to 10 People





• Standard lead times. • 25mm top panel. • Horizontal and vertical cable management.

• Barrel shaped top with elliptical base and silver extruded uprights.

3000w x 1300d x 740h

1x 3000mm Section - Seating up to 10 People

ABT28 - 2800w x 1300d x 740h

1x 2800mm Section - Seating up to 8 People

ABT26 - 2600w x 1300d x 740h

1x 2600mm Section - Seating up to 8 People

Lux Conference and Meeting Tables

2 Week Lead Time

MFC: Available in Ash, Autumn Cherry, Beech, Chester Oak, English Walnut, Grey, Grey Nebraska Oak, Laurentii Wenge, Natural Nebraska Oak and White

Nanotech: Available in Black (3 Week Lead Time) - Nanotech on 25mm Desktops only

Veneer: Available in Oak and Walnut (3 Week Lead Time)

Edging: Wenge, Black and Plywood Effect - Edging on 25mm White MFC and Black Nanotech only

Available in Silver, Black Graphite and White

Additional: Standard corners (no suffix) - Add surcharge for radiused corners (suffix .../RC (page 218))



Metalwork:

Lux Octagonal Conference Table

• 2 week lead time. • 25mm top panel.

• Tapered legs with adjustable levelling feet and steel sub-frame.

LUXOCT2800... - 2800w x 1200d x 740h

1x 2800mm Section - Seating up to 10 People

LUXOCT2600... - 2600w x 1200d x 740h

1x 2600mm Section - Seating up to 8 People

LUXOCT2400... - 2400w x 1000d x 740h

1x 2400mm Section - Seating up to 8 People

Finishes: Ash (.../ASL) Legs

Add surcharge for Stained Walnut (.../WAL), Stained Espresso (.../ESL), Stained Wenge (.../WEL), Stained Black (.../BKL) and White (.../WHL) Legs



Lux Rectangular Meeting Table

- 2 week lead time. 2x 25mm top panels.
- Tapered legs with adjustable levelling feet and steel sub-frame.
- Available with radiused corners (see 'Additional' above).
 LUXMT48/14... 2x Sections 4800w x 1400d x 740h

LUXMT44/14... - 2x Sections - 4400w x 1400d x 740h LUXMT40/14... - 2x Sections -4000w x 1400d x 740h LUXMT36/14... - 2x Sections -3600w x 1400d x 740h LUXMT32/14... - 2x Sections -3200w x 1400d x 740h **LUXMT30/14...** - 2x Sections - 3000w x 1400d x 740h **LUXMT48/12...** - 2x Sections - 4800w x 1200d x 740h **LUXMT44/12...** - 2x Sections - 4400w x 1200d x 740h LUXMT40/12... - 2x Sections -4000w x 1200d x 740h LUXMT36/12... - 2x Sections -3600w x 1200d x 740h **LUXMT32/12...** - 2x Sections - 3200w x 1200d x 740h **LUXMT30/12...** - 2x Sections - 3000w x 1200d x 740h **LUXMT48/10...** - 2x Sections - 4800w x 1000d x 740h **LUXMT44/10...** - 2x Sections - 4400w x 1000d x 740h **LUXMT40/10...** - 2x Sections - 4000w x 1000d x 740h **LUXMT36/10...** - 2x Sections - 3600w x 1000d x 740h **LUXMT32/10...** - 2x Sections - 3200w x 1000d x 740h **LUXMT30/10...** - 2x Sections - 3000w x 1000d x 740h

Finishes: Ash (.../ASL) Legs

Add surcharge for Stained Walnut (.../WAL), Stained Espresso (.../ESL), Stained Wenge (.../WEL),

Stained Black (.../BKL) and White (.../WHL) Legs

Lux Meeting Tables 2 Week Lead Time

MFC: Available in Ash, Autumn Cherry, Beech, Chester Oak, English Walnut, Grey, Grey Nebraska Oak, Laurentii Wenge, Natural Nebraska Oak and White

Nanotech: Available in Black (3 Week Lead Time) - Nanotech on 25mm Desktops only

Veneer: Available in Oak and Walnut (3 Week Lead Time)

Edging: Wenge, Black and Plywood Effect - Edging on 25mm White MFC and Black Nanotech only

Available in Silver, Black Graphite and White

Additional: Standard corners (no suffix) - Add surcharge for radiused corners (suffix .../RC (page 218))



Metalwork:

Lux Rectangular Meeting Table

- 2 week lead time. 25mm top panel.
- Tapered legs with adjustable levelling feet and steel sub-frame.
- Available with radiused corners (see 'Additional' above).

LUXMT28/14... - 1x Section - 2800w x 1400d x 740h LUXMT26/14... - 1x Section -2600w x 1400d x 740h LUXMT24/14... -1x Section -2400w x 1400d x 740h **LUXMT22/14...** - 1x Section -2200w x 1400d x 740h LUXMT20/14... 1x Section 2000w x 1400d x 740h LUXMT18/14... - 1x Section 1800w x 1400d x 740h LUXMT16/14... - 1x Section -1600w x 1400d x 740h **LUXMT28/12...** - 1x Section -2800w x 1200d x 740h LUXMT26/12... - 1x Section -2600w x 1200d x 740h LUXMT24/12... -1x Section -2400w x 1200d x 740h LUXMT22/12... -1x Section 2200w x 1200d x 740h LUXMT20/12... -1x Section 2000w x 1200d x 740h LUXMT18/12... -1x Section 1800w x 1200d x 740h LUXMT16/12... -1x Section 1600w x 1200d x 740h LUXMT14/12... - 1x Section -1400w x 1200d x 740h **LUXMT28/10...** - 1x Section - 2800w x 1000d x 740h 1x Section -LUXMT26/10... -2600w x 1000d x 740h 2400w x 1000d x 740h **LUXMT24/10...** - 1x Section -LUXMT22/10... -1x Section -2200w x 1000d x 740h **LUXMT20/10...** - 1x Section -2000w x 1000d x 740h LUXMT18/10... -1x Section -1800w x 1000d x 740h LUXMT16/10... -1x Section -1600w x 1000d x 740h LUXMT14/10... 1400w x 1000d x 740h 1x Section LUXMT12/10... 1x Section -1200w x 1000d x 740h

Finishes: Ash (.../ASL) Legs

Add surcharge for Stained Walnut (.../WAL), Stained Espresso (.../ESL), Stained Wenge (.../WEL), Stained Black (.../BKL) and White (.../WHL) Legs



Lux Square Meeting Table

- 2 week lead time. 25mm top panel.
- Tapered legs with adjustable levelling feet and steel sub-frame.
- Available with radiused corners (see 'Additional' above).

 LUXMT20/20...
 2000w x 2000d x 740h

 LUXMT18/18...
 1800w x 1800d x 740h

 LUXMT16/16...
 1600w x 1600d x 740h

 LUXMT12/12...
 1400w x 1400d x 740h

 LUXMT10/10...
 1000w x 1000d x 740h

Finishes: Ash (.../ASL) Legs

Add surcharge for Stained Walnut (.../WAL), Stained Espresso (.../ESL), Stained Wenge (.../WEL), Stained Black (.../BKL) and White (.../WHL) Legs

Lux Meeting Tables 2 Week Lead Time

Available in Ash, Autumn Cherry, Beech, Chester Oak, English Walnut, Grey, Grey Nebraska Oak, Laurentii Wenge, Natural Nebraska Oak and White

Nanotech: Available in Black (3 Week Lead Time) - Nanotech on 25mm Desktops only

Veneer: Available in Oak and Walnut (3 Week Lead Time)

Edging: Wenge, Black and Plywood Effect - Edging on 25mm White MFC and Black Nanotech only

Metalwork: Available in Silver, Black Graphite and White



MFC:

Lux Circular Meeting Table

• 2 week lead time. • 25mm top panel.

• Tapered legs with adjustable levelling feet and steel sub-frame.

 LUXMT/CIR20...
 2000w (dia) x 740h

 LUXMT/CIR18...
 1800w (dia) x 740h

 LUXMT/CIR16...
 1600w (dia) x 740h

 LUXMT/CIR12...
 1400w (dia) x 740h

 LUXMT/CIR10...
 1200w (dia) x 740h

 LUXMT/CIR10...
 1000w (dia) x 740h

Finishes: Ash (.../ASL) Legs

Add surcharge for Stained Walnut (.../WAL), Stained Espresso (.../ESL), Stained Wenge (.../WEL), Stained Black (.../BKL) and White (.../WHL) Legs



Lux Optional Radiused Corners

- 2 week lead time. Adds a radius to 4 corners of specific Lux workstations.
- Suffix .../RC to the end of relevant Lux codes.

.../RC - Radiused Corners



Reflex Conference and Meeting Tables

MFC: Available in Ash, Autumn Cherry, Beech, Chester Oak, English Walnut, Grey, Grey Nebraska Oak, Laurentii Wenge, Natural Nebraska Oak and White

Nanotech: Available in Black (3 Week Lead Time) - Nanotech on 25mm Desktops only

Veneer: Available in Oak and Walnut (3 Week Lead Time)

Edging: Wenge, Black and Plywood Effect - Edging on 25mm White MFC and Black Nanotech only

Metalwork: Available in Silver, Black Graphite, White, Chrome Effect and Raw - Available in Blue, Coral, Green, Light Grey, Teal and Yellow



ROCT3000



Reflex Octagonal Conference Table

• 2 week lead time. • 25mm top panel. • Shared centre legs on ROCT3000.

• Tapered angled legs with steel sub-frame. • Adjustable levelling feet.

ROCT3000 - 3000w x 1400d x 740h

1x 3000mm Section - Seating up to 10 People

ROCT2800 - 2800w x 1200d x 740h

1x 2800mm Section - Seating up to 10 People

ROCT2600 - 2600w x 1200d x 740h

1x 2600mm Section - Seating up to 8 People

ROCT2400 - 2400w x 1000d x 740h

1x 2400mm Section - Seating up to 8 People



Reflex Rectangular Meeting Table

• 2 week lead time. • 2x 25mm top panels. • Shared centre legs.

• Tapered angled legs with steel sub-frame. • Adjustable levelling feet.

RMT48/14 -2x Sections - 4800w x 1400d x 740h RMT44/14 -2x Sections -4400w x 1400d x 740h RMT40/14 2x Sections -4000w x 1400d x 740h RMT36/14 2x Sections -3600w x 1400d x 740h RMT32/14 2x Sections -3200w x 1400d x 740h 2x Sections -3000w x 1400d x 740h RMT30/14

RMT48/12 -2x Sections - 4800w x 1200d x 740h RMT44/12 2x Sections -4400w x 1200d x 740h RMT40/12 4000w x 1200d x 740h 2x Sections -RMT36/12 2x Sections -3600w x 1200d x 740h RMT32/12 2x Sections -3200w x 1200d x 740h 2x Sections -RMT30/12 3000w x 1200d x 740h

RMT48/10 -2x Sections - 4800w x 1000d x 740h RMT44/10 2x Sections -4400w x 1000d x 740h 4000w x 1000d x 740h RMT40/10 2x Sections -**RMT36/10** 3600w x 1000d x 740h 2x Sections -RMT32/10 2x Sections -3200w x 1000d x 740h 2x Sections -RMT30/10 3000w x 1000d x 740h



Reflex Meeting Tables

MFC: Available in Ash, Autumn Cherry, Beech, Chester Oak, English Walnut, Grey, Grey Nebraska Oak, Laurentii Wenge, Natural Nebraska Oak and White

Nanotech: Available in Black (3 Week Lead Time) - Nanotech on 25mm Desktops only

Veneer: Available in Oak and Walnut (3 Week Lead Time)

Edging: Wenge, Black and Plywood Effect - Edging on 25mm White MFC and Black Nanotech only

Metalwork: Available in Silver, Black Graphite, White, Chrome Effect and Raw - Available in Blue, Coral, Green, Light Grey, Teal and Yellow



Reflex Rectangular Meeting Table

• 2 week lead time. • 25mm top panel.

• Tapered angled legs with steel sub-frame. • Adjustable levelling feet.

RMT28/14 -1x Section 2800w x 1400d x 740h RMT26/14 2600w x 1400d x 740h 1x Section RMT24/14 2400w x 1400d x 740h 1x Section RMT22/14 1x Section 2200w x 1400d x 740h RMT20/14 1x Section 2000w x 1400d x 740h RMT18/14 1x Section 1800w x 1400d x 740h RMT16/14 - 1x Section 1600w x 1400d x 740h 2800w x 1200d x 740h RMT28/12 -1x Section RMT26/12 1x Section 2600w x 1200d x 740h RMT24/12 1x Section 2400w x 1200d x 740h RMT22/12 1x Section 2200w x 1200d x 740h RMT20/12 1x Section 2000w x 1200d x 740h RMT18/12 1x Section 1800w x 1200d x 740h RMT16/12 1x Section 1600w x 1200d x 740h RMT14/12 1x Section 1400w x 1200d x 740h RMT28/10 - 1x Section 2800w x 1000d x 740h RMT26/10 1x Section 2600w x 1000d x 740h RMT24/10 1x Section 2400w x 1000d x 740h RMT22/10 2200w x 1000d x 740h 1x Section RMT20/10 1x Section 2000w x 1000d x 740h RMT18/10 1x Section 1800w x 1000d x 740h RMT16/10 1x Section 1600w x 1000d x 740h RMT14/10 1x Section 1400w x 1000d x 740h RMT12/10 - 1x Section 1200w x 1000d x 740h



Reflex Square Meeting Table

• 2 week lead time. • 25mm top panel.

• Tapered angled legs with steel sub-frame. • Adjustable levelling feet.

 RMT20/20
 2000w x 2000d x 740h

 RMT18/18
 1800w x 1800d x 740h

 RMT16/16
 1600w x 1600d x 740h

 RMT14/14
 1400w x 1400d x 740h

 RMT10/10
 1200w x 1200d x 740h

 RMT10/10
 1000w x 1000d x 740h



Reflex Circular Meeting Table

• 2 week lead time. • 25mm top panel.

• Tapered angled legs with steel sub-frame. • Adjustable levelling feet.

RMT/CIR20 - 2000w (dia) x 740h RMT/CIR18 - 1800w (dia) x 740h RMT/CIR14 - 1600w (dia) x 740h RMT/CIR12 - 1200w (dia) x 740h RMT/CIR10 - 1000w (dia) x 740h

Reflex and Lux Accessories

Metalwork:

Available in Silver, Black Graphite, White, Chrome Effect and Raw - Available in Blue, Coral, Green, Light Grey, Teal and Yellow



Lux and Reflex Meeting Cable Tray

- 2 week lead time. Compatible with all Lux and Reflex conference / meeting tables.
- High capacity cable management system neatly conceals power, data and telecom cables through a hinged cable management tray.
 Cable trays are 180mm deep and 80mm high.

LCTO30 LCTO28 LCTO26 LCTO24	For ROCT3000For LUXOCT2800 and ROCT2800For LUXOCT2600 and ROCT2600For LUXOCT2400 and ROCT2400	 1200w (2x) 1100w (2x) 1000w (2x) 900w (2x)
LCTR48 LCTR44 LCTR40 LCTR36 LCTR32 LCTR30 LCTR28 LCTR26 LCTR24 LCTR22 LCTR20 LCTR18 LCTR16 LCTR14 LCTR14	 For 4800w Rectangular Meeting For 4400w Rectangular Meeting For 4000w Rectangular Meeting For 3600w Rectangular Meeting For 3200w Rectangular Meeting For 3000w Rectangular Meeting For 2800w Rectangular Meeting For 2600w Rectangular Meeting For 2400w Rectangular Meeting For 2200w Rectangular Meeting For 1800w Rectangular Meeting For 1600w Rectangular Meeting For 1600w Rectangular Meeting For 1400w Rectangular Meeting For 1400w Rectangular Meeting For 1200w Rectangular Meeting For 1200w Rectangular Meeting 	900w (4x) 800w (4x) 1500w (2x) 1300w (2x) 1100w (2x) 1000w (2x) 1100w (2x) 1000w (2x) 900w (2x) 800w (2x) 1500w 1300w 1100w 900w 700w
LCTS20 LCTS18 LCTS16 LCTS14 LCTS12 LCTS10 LCTC18 LCTC16 LCTC14 LCTC14	 For 2000w Square Meeting For 1800w Square Meeting For 1600w Square Meeting For 1400w Square Meeting For 1200w Square Meeting For 1000w Square Meeting For 2000w and 1800w Circular Meeting For 1600w Circular Meeting For 1400w Circular Meeting For 1200w Circular Meeting For 1200w Circular Meeting 	 1500w 1300w 1100w 900w 700w 500w 900w 700w 600w 500w



Qube Fixed Height Meeting Tables

MFC: Available in Ash, Autumn Cherry, Beech, Chester Oak, English Walnut, Grey, Grey Nebraska Oak, Laurentii Wenge, Natural Nebraska Oak and White

Nanotech: Available in Black (3 Week Lead Time) - Nanotech on 25mm Desktops only

Veneer: Available in Oak and Walnut (3 Week Lead Time)

Edging: Wenge, Black and Plywood Effect - Edging on 25mm White MFC and Black Nanotech only

Metalwork: Available in Silver, Black Graphite and White



Qube Rectangular Meeting Table with Double Square Base

- Standard lead times. 2x 25mm top panels and 2x bases. Metal corner upright.
- Column base finished in the same MFC as specified for table top.
- Wire managed base, 2x 80mm apertures, located within the column.

QUBR32/16 - 3200w x 1600d x 740h

QUBR32/14 - 3200w x 1400d x 740h



Qube Rectangular Meeting Table with Triple Square Base

- Standard lead times. 2x 25mm top panels and 3x bases. Metal corner upright.
- Column base finished in the same MFC as specified for table top.
- Wire managed base, 3x 80mm apertures, located within the column.

QUBR32/12 - 3200w x 1200d x 740h **QUBR32/10** - 3200w x 1000d x 740h



Qube Rectangular Meeting Table with Double Square Base

- Standard lead times. 25mm top panel. Metal corner upright.
- Column base finished in the same MFC as specified for table top.
 Wire managed base, 2x 80mm apertures, located within the column.

QUBR28/16 - 2800w x 1600d x 740h **QUBR24/16** - 2400w x 1600d x 740h

QUBR28/14 - 2800w x 1400d x 740h **QUBR24/14** - 2400w x 1400d x 740h

QUBR28/12 - 2800w x 1200d x 740h **QUBR24/12** - 2400w x 1200d x 740h

QUBR28/10 - 2800w x 1000d x 740h **QUBR24/10** - 2400w x 1000d x 740h



Qube Rectangular Meeting Table

- Standard lead times. 25mm top panel. Metal corner upright.
- Column base finished in the same MFC as specified for table top.
- Wire managed base, 80mm aperture, located within the column.

 QUBR20/16
 2000w x 1600d x 740h

 QUBR20/14
 2000w x 1400d x 740h

 QUBR20/12
 2000w x 1200d x 740h

 QUBR20/10
 2000w x 1000d x 740h



Qube Square Meeting Table

- Standard lead times. 25mm top panel. Metal corner upright.
- Column base finished in the same MFC as specified for table top.
- Wire managed base, 80mm aperture, located within the column.

 QUBS16/16
 1600w x 1600d x 740h

 QUBS14/14
 1400w x 1400d x 740h

 QUBS12/12
 1200w x 1200d x 740h

 QUBS10/10
 1000w x 1000d x 740h

Flare Boardroom Storage Unit

Available in Ash, Autumn Cherry, Beech, Chester Oak, English Walnut, Grey, Grey Nebraska Oak, Laurentii Wenge, Natural Nebraska Oak and White MFC:

Nanotech: Available in Black (3 Week Lead Time)

Veneer: Available in Oak and Walnut (3 Week Lead Time)

Specific items available in Paraline, Petrol, Red, Sea Blue, Turquoise and Yellow (3 Week Lead Time) Coloured: Edging:

Wenge, Black and Plywood Effect - Edging on 25mm White MFC and Black Nanotech only





FLA7/5/D3



FLA7/5/D2

Flare Boardroom Storage Unit

• Orders processed from the 1st June 2022 will feature soft close hinged door mechanisms.

• Standard lead time. • 25mm top panel. • 2 / 3 / 4x soft close hinged door mechanisms. • Lockable, includes 2x keys. • All units supplied with 1 piece top and bottom. • Contrasting doors available on MFC and Black Nanotech only.

• Alternative handles available (see desking guide). • Additional shelves available (page 224).

4 Doors with 2x Adjustable Shelves

FLA9/6/D4... - 2000w x 600d x 900h **FLA9/5/D4...** - 2000w x 500d x 900h

FLA7/6/D4... - 2000w x 600d x 740h **FLA7/5/D4...** - 2000w x 500d x 740h

3 Doors with 2x Adjustable Shelves

FLA9/6/D3... - 1500w x 600d x 900h **FLA9/5/D3...** - 1500w x 500d x 900h

FLA7/6/D3... - 1500w x 600d x 740h **FLA7/5/D3...** - 1500w x 500d x 740h

2 Doors with 1x Adjustable Shelf

FLA9/6/D2... - 1000w x 600d x 900h **FLA9/5/D2...** - 1000w x 500d x 900h

FLA7/6/D2... - 1000w x 600d x 740h **FLA7/5/D2...** - 1000w x 500d x 740h

Finishes: Silver (.../SF), Black Graphite (.../BGF) and White (.../WF) Legs

Add surcharge for Raw Metalwork (.../RF), Black (.../BF), Blue (.../BUF), Coral (.../CRF), Green (.../GNF),

Light Grey (.../LGF), Teal (.../TLF) and Yellow (.../YEF) and Chrome Effect (.../CF) Legs

(on MFC and Nanotech) Per door for Standard MFC Contrasting Door Finish (.../CON) Finishes:

Add surcharge (on MFC and Nanotech) per door for Coloured MFC Contrasting Door Finish (.../CON) Add surcharge (on MFC and Nanotech) per door for Nanotech Contrasting Door Finish (.../CON)

Further information required, contact Customer Services for a specification form

Handles: Per door for Standard Handles

Add surcharge per door for Push release Open/Close Mechanism (.../PH)

Additional: Add surcharge per Fridge Cut-Out on 600d Double Door Sections only (.../FDG) (page 224)



Combined Boardroom Storage Unit and Accessories

MFC: Available in Ash, Autumn Cherry, Beech, Chester Oak, English Walnut, Grey, Grey Nebraska Oak, Laurentii Wenge, Natural Nebraska Oak and White

Nanotech: Available in Black (3 Week Lead Time)

Veneer: Available in Oak and Walnut (3 Week Lead Time)

Specific items available in Paraline, Petrol, Red, Sea Blue, Turquoise and Yellow (3 Week Lead Time) Coloured: **Edging:**

Wenge, Black and Plywood Effect - Edging on 25mm White MFC and Black Nanotech only



CSU7/5/D4



CSU7/5/D3



CSU7/5/D2

Combined Storage Unit

- Orders processed from the 1st June 2022 will feature soft close hinged door mechanisms.
- Standard lead time. 25mm top panel. 2 / 3 / 4x soft close hinged door mechanisms. Lockable, includes 2x keys.
- 1000w and 1500w units supplied with 1 piece top and bottom. 2000w units supplied with 1 piece top and 2 piece bottom.
- Contrasting doors available on MFC and Black Nanotech only.
- Alternative handles available (see desking guide). Additional shelves available (see below).

4 Doors with 2x Adjustable Shelves

CSU9/6/D4 - 2000w x 600d x 900h CSU9/5/D4 - 2000w x 500d x 900h

CSU7/6/D4 - 2000w x 600d x 740h **CSU7/5/D4** - 2000w x 500d x 740h

3 Doors with 2x Adjustable Shelves

CSU9/6/D3 - 1500w x 600d x 900h CSU9/5/D3 - 1500w x 500d x 900h

CSU7/6/D3 - 1500w x 600d x 740h CSU7/5/D3 - 1500w x 500d x 740h

2 Doors with 1x Adjustable Shelf

CSU9/6/D2 - 1000w x 600d x 900h **CSU9/5/D2** - 1000w x 500d x 900h

CSU7/6/D2 - 1000w x 600d x 740h **CSU7/5/D2** - 1000w x 500d x 740h

Finishes: (on MFC and Nanotech) Per door for Standard MFC Contrasting Door Finish (.../CON)

Add surcharge (on MFC and Nanotech) per door for Coloured MFC Contrasting Door Finish (.../CON) Add surcharge (on MFC and Nanotech) per door for Nanotech Contrasting Door Finish (.../CON)

Price

Further information required, contact Customer Services for a specification form

Handles: Per door for Standard Handles

Add surcharge per door for Push release Open/Close Mechanism (.../PH)

Additional: Add surcharge per Fridge Cut-Out on 600d Double Door Sections only (.../FDG) (see below)



FLA7/6/D2/FDG1

Flare Boardroom and Combined Storage Unit Cut-Out for Fridge

- Standard lead time. Applies a cut-out to the chosen back section of the 600d Double Door Section of the unit only.
- Extra panels are added to divide the remaining internal space.
- To apply a fridge cut-out to the 600d Flare Boardroom and Combined Storage Units, suffix .../FDG to your chosen unit and refer to the '123' guide below. • Section numbers always start from left-hand section.

/FDG1	-	Cut-Out in Section 1 on 2, 3 and 4 Door Units	£97
/FDG2	-	Cut-Out in Section 2 on 2, 3 and 4 Door Units	£97
/FDG3	-	Cut-Out in Section 3 on 4 Door Units	£97
/FDG4	-	Cut-Out in Section 4 on 4 Door Units	£97





Section 2

Section 3

Section 4



Flare Boardroom and Combined Storage Unit Adjustable Shelves

Standard lead time.	MFC	Nanotech	Veneer
CSU/5/S/D1 - For Single Section 3 Door 500d Units - 472w x 408d x 18h	£24	£38	£36
CSU/5/S/D2 - For 2 / 4 Door 500d Units - 963w x 408d x 18h -	£44	£72	£72
CSU/5/S/D3 - For Double Section 3 Door 500d Units - 972w x 408d x 18h	£44	£72	£72
CSU/6/S/D1 - For Single Section 3 Door 600d Units - 472w x 508d x 18h	£26	£40	£38
CSU/6/S/D2 - For 2 / 4 Door 600d Units - 963w x 508d x 18h -	£52	£79	£76
CSU/6/S/D3 - For Double Section 3 Door 600d Units - 972w x 508d x 18h	£52	£79	£76

Mobile Whiteboard Unit

Metalwork:

Available in Silver, Black Graphite and White - Available in Blue, Coral, Green, Light Grey, Teal and Yellow



Mobile Portrait Whiteboard Unit

- Standard lead time.
 Mobile drywipe whiteboard.
 Portrait (900w x 1200h) orientation.
 360 degree rotation.
 Magnetic.
 Storage tray.
 2x locking castors.

MWBP - 1000w x 620d x 1850h






Mobile Landscape Whiteboard Unit

- Standard lead time.
 Mobile drywipe whiteboard.
 Landscape (1200w x 900h) orientation.
 Magnetic.
 Storage tray.
 2x locking castors.

MWBL - 1300w x 620d x 1700h

Alto, Harmony, Loco, Cubeform, Lux and Forte Ranges



With the increase of employers seeking a more diverse, intelligent approach to desking and agile working, our Bench portfolio has been designed to provide an alternative place of working, meeting and collaborating with a range of solutions to suit all environments and requirements. For use as in-office touchdown points, a number of bench tables are offered at 740mm high with complementing bench seats.



Alto Bench

MFC: Available in Ash, Autumn Cherry, Beech, Chester Oak, English Walnut, Grey, Grey Nebraska Oak, Laurentii Wenge, Natural Nebraska Oak and White

Nanotech: Available in Black (3 Week Lead Time) - Undercut Edging detail option available (Contact Customer Services)

Veneer: Available in Oak and Walnut (3 Week Lead Time)

Solid Wood: Available in Oak (3 Week Lead Time) - Tops are 32mm thick

Edging: Wenge, Black and Plywood Effect - Edging on 25mm White MFC and Black Nanotech only

Metalwork: Available in Silver, Black Graphite, White, Chrome Effect and Raw - Available in Blue, Coral, Green, Light Grey, Teal and Yellow



Alto High Bench with Support Frame

• Standard lead times. • 3 week lead time on Benches with Nanotech, Veneer and Solid Oak.

- 25mm MFC, Nanotech and Veneer top panels and 32mm Solid Oak top panels.
- Heavy duty 'A' frame legs with cross bracing frame.
- Benches with MFC, Nanotech and Veneer are supplied 1050h with radiused corners.
- Benches with Solid Oak are supplied 1057h with 90 degree corners.
- Available with undercut edging detail (contact customer services).

 AB28/12
 2800w x 1200d x 1050/1057h

 AB26/12
 2600w x 1200d x 1050/1057h

 AB24/12
 2400w x 1200d x 1050/1057h

 AB22/12
 2200w x 1200d x 1050/1057h



Alto High Bench with Support Frame and Castors

- Standard lead times. 3 week lead time on Benches with Nanotech, Veneer and Solid Oak.
- 25mm MFC, Nanotech and Veneer top panels and 32mm Solid Oak top panels.
- Heavy duty 'A' frame legs with cross bracing frame. 75mm grey rubber castors with brakes.
- Benches with MFC, Nanotech and Veneer are supplied 1050h with radiused corners.
- Benches with Solid Oak are supplied 1057h with 90 degree corners.
- Available with undercut edging detail (contact customer services).

 AB28/12/C
 2800w x 1200d x 1050/1057h

 AB26/12/C
 2600w x 1200d x 1050/1057h

 AB24/12/C
 2400w x 1200d x 1050/1057h

 AB22/12/C
 2200w x 1200d x 1050/1057h



Alto Low Bench

- Standard lead times. 3 week lead time on Benches with Nanotech, Veneer and Solid Oak.
- 25mm MFC, Nanotech and Veneer top panels and 32mm Solid Oak top panels.
- Heavy duty 'A' frame legs.
- Benches with MFC, Nanotech and Veneer are supplied 740h with radiused corners.
- Benches with Solid Oak are supplied 747h with 90 degree corners.
- Available with undercut edging detail (contact customer services).

ABL28/12 -2800w x 1200d x 740/747h ABL26/12 2600w x 1200d x 740/747h ABL24/12 2400w x 1200d x 740/747h ABL22/12 2200w x 1200d x 740/747h ABL20/12 2000w x 1200d x 740/747h ABL18/12 1800w x 1200d x 740/747h ABL16/12 1600w x 1200d x 740/747h ABL14/12 1400w x 1200d x 740/747h ABL12/12 1200w x 1200d x 740/747h

ABL28/10 -2800w x 1000d x 740/747h ABL26/10 2600w x 1000d x 740/747h ABL24/10 2400w x 1000d x 740/747h ABL22/10 2200w x 1000d x 740/747h ABL20/10 2000w x 1000d x 740/747h ABL18/10 1800w x 1000d x 740/747h ABL16/10 1600w x 1000d x 740/747h ABL14/10 1400w x 1000d x 740/747h ABL12/10 - 1200w x 1000d x 740/747h

Alto Bench

MFC: Available in Ash, Autumn Cherry, Beech, Chester Oak, English Walnut, Grey, Grey Nebraska Oak, Laurentii Wenge, Natural Nebraska Oak and White

Nanotech: Available in Black (3 Week Lead Time) - Undercut Edging detail option available (Contact Customer Services)

Available in Oak and Walnut (3 Week Lead Time) Veneer:

Available in Oak (3 Week Lead Time) - Tops are 32mm thick
Wenge, Black and Plywood Effect - Edging on 25mm White MFC and Black Nanotech only Solid Wood:

Edging: Available in Silver, Black Graphite, White, Chrome Effect and Raw - Available in Blue, Coral, Green, Light Grey, Teal and Yellow Metalwork:



Alto Low Bench with Castors

• Standard lead times. • 3 week lead time on Benches with Nanotech, Veneer and Solid Oak.

• 25mm MFC, Nanotech and Veneer top panels and 32mm Solid Oak top panels.


Heavy duty 'A' frame legs.
 75mm grey rubber castors with brakes.

Benches with MFC, Nanotech and Veneer are supplied 740h with radiused corners.
Benches with Solid Oak are supplied 747h with 90 degree corners.

• Available with undercut edging detail (contact customer services).

ABL28/12/C - 2800w x 1200d x 740/747h 2600w x 1200d x 740/747h ABL26/12/C 2400w x 1200d x 740/747h ABL24/12/C ABL22/12/C 2200w x 1200d x 740/747h ABL20/12/C 2000w x 1200d x 740/747h ABL18/12/C 1800w x 1200d x 740/747h ABL16/12/C 1600w x 1200d x 740/747h ABL14/12/C 1400w x 1200d x 740/747h ABL12/12/C 1200w x 1200d x 740/747h

ABL28/10/C -2800w x 1000d x 740/747h ABL26/10/C 2600w x 1000d x 740/747h ABL24/10/C 2400w x 1000d x 740/747h ABL22/10/C 2200w x 1000d x 740/747h ABL20/10/C 2000w x 1000d x 740/747h ABL18/10/C 1800w x 1000d x 740/747h ABL16/10/C 1600w x 1000d x 740/747h ABL14/10/C 1400w x 1000d x 740/747h ABL12/10/C 1200w x 1000d x 740/747h



Edging:

Harmony Bench

MFC: Available in Ash, Autumn Cherry, Beech, Chester Oak, English Walnut, Grey, Grey Nebraska Oak, Laurentii Wenge, Natural Nebraska Oak and White

Nanotech: Available in Black (3 Week Lead Time)

Veneer: Available in Oak and Walnut (3 Week Lead Time)

Available in Oak (3 Week Lead Time) - Tops are 32mm thick Solid Wood: Wenge, Black and Plywood Effect - Edging on 25mm White MFC and Black Nanotech only

Available in Silver, Black Graphite, White, Chrome Effect and Raw - Available in Blue, Coral, Green, Light Grey, Teal and Yellow Metalwork:



Harmony Bench with Support Frame

- Standard lead times. 3 week lead time on Benches with Nanotech, Veneer and Solid Oak.
- 25mm MFC, Nanotech and Veneer top panels and 32mm Solid Oak top panels.
- 'A' frame legs with cross bracing frame.
- Benches with MFC, Nanotech and Veneer are supplied 1050h with radiused corners.
- Benches with Solid Oak are supplied 1057h with 90 degree corners.

HB20/9 - 2000w x 900d x 1050/1057h



Harmony Bench with Support Frame and Castors

- Standard lead times. 3 week lead time on Benches with Nanotech, Veneer and Solid Oak.
- 25mm MFC, Nanotech and Veneer top panels and 32mm Solid Oak top panels.
- 'A' frame legs with cross bracing frame. 75mm grey rubber castors with brakes.
- Benches with MFC, Nanotech and Veneer are supplied 1050h with radiused corners.
- Benches with Solid Oak are supplied 1057h with 90 degree corners.

HB20/9/C - 2000w x 900d x 1050/1057h



Harmony Bench

- Standard lead times. 3 week lead time on Benches with Nanotech, Veneer and Solid Oak.
- 'A' frame legs. 25mm MFC, Nanotech and Veneer top panels and 32mm Solid Oak top panels.
- Benches with MFC, Nanotech and Veneer are supplied 1050h with radiused corners.
- Benches with Solid Oak are supplied 1057h with 90 degree corners.

1800w x 900d x 1050/1057h **HB16/9** - 1600w x 900d x 1050/1057h **HB14/9** - 1400w x 900d x 1050/1057h



Harmony Bench with Castors

- Standard lead times. 3 week lead time on Benches with Nanotech, Veneer and Solid Oak.
- 'A' frame legs. 25mm MFC, Nanotech and Veneer top panels and 32mm Solid Oak top panels.
- 75mm grey rubber castors with brakes.
- Benches with MFC. Nanotech and Veneer are supplied 1050h with radiused corners.
- Benches with Solid Oak are supplied 1057h with 90 degree corners.

HB18/9/C - 1800w x 900d x 1050/1057h **HB16/9/C** - 1600w x 900d x 1050/1057h **HB14/9/C** - 1400w x 900d x 1050/1057h

Loco Bench and Desk Mounted Flexible Return Screens

MFC: Available in Ash, Autumn Cherry, Beech, Chester Oak, English Walnut, Grey, Grey Nebraska Oak, Laurentii Wenge, Natural Nebraska Oak and White

Nanotech: Available in Black (3 Week Lead Time)

Veneer: Available in Oak and Walnut (3 Week Lead Time)

Solid Wood:
Available in Oak (3 Week Lead Time) - Tops are 32mm thick
Wenge, Black and Plywood Effect - Edging on 25mm White MFC and Black Nanotech only

Metalwork: Available in Silver, Black Graphite, White, Chrome Effect and Raw - Available in Blue, Coral, Green, Light Grey, Teal and Yellow

Fabric: Fully upholstered with non-pinnable surface - See below for pricing groups



Loco Bench

• Standard lead times. • 3 week lead time on Benches with Nanotech, Veneer and Solid Oak.

- 'A' frame legs. 25mm MFC, Nanotech and Veneer top panels and 32mm Solid Oak top panels.
- Benches with MFC, Nanotech and Veneer are supplied 740h with radiused corners.
- Benches with Solid Oak are supplied 747h with 90 degree corners.

 LB20/8
 2000w x 800d x 740/747h

 LB18/8
 1800w x 800d x 740/747h

 LB16/8
 1600w x 800d x 740/747h

 LB14/8
 1400w x 800d x 740/747h



Loco Bench with Castors

- Standard lead times. 3 week lead time on Benches with Nanotech, Veneer and Solid Oak.
- 'A' frame legs. 25mm MFC, Nanotech and Veneer top panels and 32mm Solid Oak top panels.
- 75mm grey rubber castors with brakes.
- Benches with MFC, Nanotech and Veneer are supplied 740h with radiused corners.
- Benches with Solid Oak are supplied 747h with 90 degree corners.

 LB20/8/C
 2000w x 800d x 740/747h

 LB18/8/C
 1800w x 800d x 740/747h

 LB16/8/C
 1600w x 800d x 740/747h

 LB14/8/C
 1400w x 800d x 740/747h



ECSFR8/D

Alto, Harmony and Loco Desk Mounted Flexible Return Contract Screen for Benches

- 2 week lead time. Straight dividing screen with rounded corners.
- Screen slides onto the front of the desktop at desired position and can be moved at any time.
- Screens overhang the front of the desktop by 143mm.
- Use 2x screens to create full depth screen.

Straight Contract Screen

ECSFR6/D - 743w x 36d x 375h **ECSFR5/D** - 643w x 36d x 375h



Straight Acoustic Screen



Fabric Finish



Loco Seat

MFC: Available in Ash, Autumn Cherry, Beech, Chester Oak, English Walnut, Grey, Grey Nebraska Oak, Laurentii Wenge, Natural Nebraska Oak and White

Nanotech: Available in Black (3 Week Lead Time)

Veneer: Available in Oak and Walnut (3 Week Lead Time)

Available in Oak (3 Week Lead Time) - Tops are 32mm thick Solid Wood:

Wenge, Black and Plywood Effect - Edging on 25mm White MFC and Black Nanotech only Edging: Metalwork: Available in Silver, Black Graphite, White, Chrome Effect and Raw - Available in Blue, Coral, Green, Light Grey, Teal and Yellow

Fully upholstered seat pads - See individual items for pricing groups Fabric:



Loco Seat

- Standard lead times. 3 week lead time on Seats with Nanotech, Veneer and Solid Oak.
- 'A' frame legs.
 25mm MFC, Nanotech and Veneer seat panels and 32mm Solid Oak seat panels.
 Seats with MFC, Nanotech and Veneer are supplied 465h with radiused corners.
- Seats with Solid Oak are supplied 472h with 90 degree corners.

LBS19 - 1900w x 345d x 450/457h **LBS17** - 1700w x 345d x 450/457h **LBS15** - 1500w x 345d x 450/457h **LBS13** - 1300w x 345d x 450/457h



Loco Seat with Full Length Seat Pad

- Standard lead times. 3 week lead time on Seats with Nanotech, Veneer and Solid Oak.
- 'A' frame legs. 25mm MFC, Nanotech and Veneer seat panels and 32mm Solid Oak seat panels.
- Full length seat pads for the Loco seat.
- Seats with MFC, Nanotech and Veneer are supplied 495h with radiused corners.
- Seats with Solid Oak are supplied 502h with 90 degree corners.

LBS19/FSP - 1900w x 345d x 520/527h **LBS17/FSP** - 1700w x 345d x 520/527h **LBS15/FSP** - 1500w x 345d x 520/527h **LBS13/FSP** - 1300w x 345d x 520/527h



Loco Seat with Individual Seat Pads

- Standard lead times. 3 week lead time on Seats with Nanotech, Veneer and Solid Oak.
- 'A' frame legs. 25mm MFC, Nanotech and Veneer seat panels and 32mm Solid Oak seat panels.
- Individual seat pads for the Loco seat.
- Seats with MFC, Nanotech and Veneer are supplied 495h with radiused corners.
- Seats with Solid Oak are supplied 502h with 90 degree corners.

LBS19/ISP - 1900w x 345d x 520/527h LBS17/ISP -1700w x 345d x 520/527h LBS15/ISP 1500w x 345d x 520/527h **LBS13/ISP** - 1300w x 345d x 520/527h

Alto, Harmony and Loco Bench Accessories

Metalwork:

Available in Silver, Black Graphite, White, Chrome Effect and Raw - Available in Blue, Coral, Green, Light Grey, Teal and Yellow



Bench Cable Riser

• Standard lead times. • Single channel cable riser.

ABCR - For 1050/1057h Alto Benches

ABCR/C - For 1050/1057h Alto Benches with Castors

ABLCR - For 740/747h Alto Benches

ABLCR/C - For 740/747h Alto Benches with Castors

HBCR - For Harmony Benches

HBCR/C - For Harmony Benches with Castors

LBCR - For Loco Benches

LBCR/C - For Loco Benches with Castors



Horizontal Cable Tray

• Standard lead times. • Cable trays are 100mm deep and 110mm high.

• Tray can be positioned to the users side of the workstation or towards the rear.

For 2800w Alto Benches - 2000w ABCT28 For 2600w Alto Benches - 1800w ABCT26 ABCT24 For 2400w Alto Benches -1600w ABCT22 For 2200w Alto Benches - 1400w ABCT20 For 2000w Alto Benches -1200w ABCT18 For 1800w Alto Benches -1000w ABCT16 For 1600w Alto Benches -800w ABCT14 For 1400w Alto Benches -600w ABCT12 For 1200w Alto Benches

 HBCT20/9
 For HB20/9
 1600w

 HBCT18/9
 For HB18/9
 1400w

 HBCT16/9
 For HB16/9
 1200w

 HBCT14/9
 For HB14/9
 1000w





Horizontal Cable Tray

• Standard lead times. • High capacity cable management system neatly conceals power, data and telecom cables through a hinged cable management tray. • Cable trays are 130mm deep and 75mm high.

LBCT20 - For LB20/8 - 1600w LBCT18 - For LB18/8 - 1400w LBCT16 - For LB16/8 - 1200w LBCT14 - For LB14/8 - 1000w

Cubeform Bench

MFC: Nanotech: Edging: Metalwork: Available in Ash, Autumn Cherry, Beech, Chester Oak, English Walnut, Grey, Grey Nebraska Oak, Laurentii Wenge, Natural Nebraska Oak and White Available in Black (3 Week Lead Time)

Wenge, Black and Plywood Effect - Edging on 25mm White MFC and Black Nanotech only

Available in Silver, Black Graphite, White, Chrome Effect and Raw - Available in Blue, Coral, Green, Light Grey, Teal and Yellow



Cubeform Rectangular Bench

• Standard lead times. • 25mm top panel. • Central support rail.

 CF/RB16/8
 1600w x 800d x 740h

 CF/RB14/8
 1400w x 800d x 740h

 CF/RB12/8
 1200w x 800d x 740h

 CF/RB16/6 - 1600w x 600d x 740h **CF/RB14/6** - 1400w x 600d x 740h **CF/RB12/6** - 1200w x 600d x 740h



Cubeform Seat

MFC: Nanotech: Edging:

Available in Ash, Autumn Cherry, Beech, Chester Oak, English Walnut, Grey, Grey Nebraska Oak, Laurentii Wenge, Natural Nebraska Oak and White

Available in Black (3 Week Lead Time)

Wenge, Black and Plywood Effect - Edging on 25mm White MFC and Black Nanotech only

Metalwork: Fabric:

Available in Silver, Black Graphite, White, Chrome Effect and Raw - Available in Blue, Coral, Green, Light Grey, Teal and Yellow Fully upholstered seat pads - See individual items for pricing groups



Cubeform Rectangular Single Seat

• Standard lead times. • Complete with wooden seat or fully upholstered seat pad.

• Wooden seat with 25mm top panel.

Cubeform Rectangular Single Wooden Seat

- 800w x 350d x 465h - Wooden Seat - 475w x 350d x 465h - Wooden Seat CF/RSS8 CF/RSS5



 CF/RSS8/F
 800w x 350d x 530h
 Seat Pad
 Priced in Group 1

 CF/RSS5/F
 475w x 350d x 530h
 Seat Pad
 Priced in Group 1



CF/RSS8/F



CF/RDS14



Cubeform Rectangular Bench Seat

- Standard lead times. Complete with wooden seat or fully upholstered seat pad.
- Wooden seat with 25mm top panel.

Cubeform Rectangular Single Wooden Seat

- 1400w x 350d x 465h - Wooden Seat - 1200w x 350d x 465h - Wooden Seat - 1000w x 350d x 465h - Wooden Seat CF/RDS14 CF/RDS12 CF/RDS10

Cubeform Rectangular Single Fabric Seat

CF/RDS14/F - 1400w x 350d x 530h - Seat Pad - Priced in Group 1 1200w x 350d x 530h - Seat Pad - Priced in Group 1 1000w x 350d x 530h - Seat Pad - Priced in Group 1 CF/RDS12/F -CF/RDS10/F -

2 Week Lead Time

Lux High Bench Tables

MFC: Available in Ash, Autumn Cherry, Beech, Chester Oak, English Walnut, Grey, Grey Nebraska Oak, Laurentii Wenge, Natural Nebraska Oak and White

Nanotech: Available in Black (3 Week Lead Time) - Nanotech on 25mm Desktops only

Available in Oak and Walnut (3 Week Lead Time) Veneer:

Edging: Wenge, Black and Plywood Effect - Edging on 25mm White MFC and Black Nanotech only Metalwork:

Available in Silver, Black Graphite and White

Additional: Standard corners (no suffix) - Add surcharge for radiused corners (suffix .../RC (page 236))



Lux High Bench Table

• 2 week lead time. • 2x 25mm top panels.

- Tapered legs with adjustable levelling feet and steel sub-frame.
- Available with radiused corners (see 'Additional' above).

LUXHB40/12... - 2x Sections - 4000w x 1200d x 1050h **LUXHB36/12...** - 2x Sections - **LUXHB32/12...** - 2x Sections -3600w x 1200d x 1050h 3200w x 1200d x 1050h **LUXHB30/12...** - 2x Sections - 3000w x 1200d x 1050h

LUXHB40/10... - 2x Sections - 4000w x 1000d x 1050h **LUXHB36/10...** - 2x Sections - 3600w x 1000d x 1050h **LUXHB32/10...** - 2x Sections - 3200w x 1000d x 1050h **LUXHB30/10...** - 2x Sections - 3000w x 1000d x 1050h

Finishes: Ash (.../ASL) Legs

Add surcharge for Stained Walnut (.../WAL), Stained Espresso (.../ESL), Stained Wenge (.../WEL), Stained Black (.../BKL) and White (.../WHL) Legs



Metalwork:

2 Week Lead Time

Lux High Bench Tables

MFC: Available in Ash, Autumn Cherry, Beech, Chester Oak, English Walnut, Grey, Grey Nebraska Oak, Laurentii Wenge, Natural Nebraska Oak and White

Nanotech: Available in Black (3 Week Lead Time) - Nanotech on 25mm Desktops only

Veneer: Available in Oak and Walnut (3 Week Lead Time)

Edging: Wenge, Black and Plywood Effect - Edging on 25mm White MFC and Black Nanotech only

Available in Silver, Black Graphite and White

Additional: Standard corners (no suffix) - Add surcharge for radiused corners (suffix .../RC (see below))



Lux High Bench Table

- 2 week lead time. 25mm top panel.
- Tapered legs with adjustable levelling feet and steel sub-frame.
- Available with radiused corners, suffix .../RC (see below).

1x Section - 2400w x 1200d x 1050h LUXHB24/12... -LUXHB22/12... -1x Section - 2200w x 1200d x 1050h LUXHB20/12... 1x Section -2000w x 1200d x 1050h LUXHB18/12... - 1x Section - 1800w x 1200d x 1050h LUXHB16/12... 1x Section -1600w x 1200d x 1050h LUXHB14/12... 1x Section - 1400w x 1200d x 1050h LUXHB24/10... -1x Section -2400w x 1000d x 1050h LUXHB22/10... -1x Section -2200w x 1000d x 1050h **LUXHB20/10...** - 1x Section -2000w x 1000d x 1050h LUXHB18/10... 1x Section -1800w x 1000d x 1050h LUXHB16/10... -1x Section -1600w x 1000d x 1050h LUXHB14/10... 1x Section -1400w x 1000d x 1050h

Finishes: Ash (.../ASL) Legs

Add surcharge for Stained Walnut (.../WAL), Stained Espresso (.../ESL), Stained Wenge (.../WEL), Stained Black (.../BKL) and White (.../WHL) Legs



Lux Optional Radiused Corners

- 2 week lead time. Adds a radius to 4 corners of specific Lux tables.
- Suffix .../RC to the end of relevant Lux codes.

.../RC - Radiused Corners



Lux Cable Tray

- 2 week lead time. Compatible with all Lux tables.
- High capacity cable management system neatly conceals power, data and telecom cables through a hinged cable management tray.
 Cable trays are 180mm deep and 80mm high.

LCTR40-For 4000w Rectangular and High Bench Tables-1500w (2x)LCTR36-For 3600w Rectangular and High Bench Tables-1300w (2x)LCTR32-For 3200w Rectangular and High Bench Tables-1100w (2x)LCTR30-For 3000w Rectangular and High Bench Tables-1000w (2x)

 LCTR24
 For 2400w Rectangular and High Bench Tables
 900w (2x)

 LCTR22
 For 2200w Rectangular and High Bench Tables
 800w (2x)

 LCTR18
 For 1800w Rectangular and High Bench Tables
 1500w

 LCTR16
 For 1600w Rectangular and High Bench Tables
 1100w

 LCTR14
 For 1400w Rectangular and High Bench Tables
 900w



Forte Bench 2 Week Lead Time

MFC: Available in Ash, Autumn Cherry, Beech, Chester Oak, English Walnut, Grey, Grey Nebraska Oak, Laurentii Wenge, Natural Nebraska Oak and White

Available in Black (3 Week Lead Time) - Nanotech on 25mm Desktops only Nanotech:

Available in Oak and Walnut (3 Week Lead Time) Veneer:

Edging: Wenge, Black and Plywood Effect - Edging on 25mm White MFC and Black Nanotech only

Available in Silver Metalwork:



Forte High Bench Table

- 2 week lead time. 25mm top panel.
- Panel ended benches.
 Horizontal Cable tray included.
- Vertical cable management access within each panel end via a 80mm cable port.

FORHB22/10 -2200w x 1000d x 1050h FORHB20/10 2000w x 1000d x 1050h 1800w x 1000d x 1050h FORHB18/10 FORHB16/10 - 1600w x 1000d x 1050h

FORHB22/9 2200w x 900d x 1050h 2000w x 900d x 1050h FORHB20/9 1800w x 900d x 1050h **FORHB18/9** FORHB16/9 1600w x 900d x 1050h

Additional: For Contrasting Edge Finishes, see Contrasting Finish section on page 238

Further information required, contact Customer Services for specification form



Forte Bench Table

- 2 week lead time. 25mm top panel.
- Panel ended benches. Horizontal Cable tray included.
- Vertical cable management access within each panel end via a 80mm cable port.

2200w x 1000d x 740h FORB22/10 -FORB20/10 -2000w x 1000d x 740h FORB18/10 -1800w x 1000d x 740h FORB16/10 1600w x 1000d x 740h

FORB22/9 2200w x 900d x 740h FORB20/9 2000w x 900d x 740h FORB18/9 1800w x 900d x 740h FORB16/9 1600w x 900d x 740h

Additional:

For Contrasting Edge Finishes, see Contrasting Finish section on page 238 Further information required, contact Customer Services for specification form



MFC:

Forte Bench Accessories and Compatibility Breakdown

Available in Ash, Autumn Cherry, Beech, Chester Oak, English Walnut, Grey, Grey Nebraska Oak, Laurentii Wenge, Natural Nebraska Oak and White

Nanotech: Available in Black (3 Week Lead Time) - Nanotech on 25mm Desktops only

Veneer: Available in Oak and Walnut (3 Week Lead Time)

Edging: Wenge, Black and Plywood Effect - Edging on 25mm White MFC and Black Nanotech only


Metalwork: Available in Silver

Contrasting Finish

- Standard Top Panel Edge Detail applied as normal.
- Contrasting Finish to be chosen from Standard Dual Board MFC Finishes only.
- To apply a contrasting finish from the Desktop Surface (A) to the Leg (C), add **surcharge** and suffix **.../CONAC** to your chosen unit, and submit a Forte Specification Form.
- To apply a contrasting finish from the Legs Main Surface (C) to its Edge (D), add **surcharge** and suffix **.../CONCD** to your chosen unit, and submit a Forte Specification Form.
- To apply a contrasting finish from the Desktop Surface (A) to the Leg (C), and from the Legs Main Surface (C) to its Edge (D), add **surcharge** and suffix **.../CONACD** to your chosen unit, and submit a Forte Specification Form.

.../CONAC - 'A' contrasting to 'C' .../CONCD - 'C' contrasting to 'D'

.../CONACD - 'A' contrasting to 'C' and 'C' contrasting to 'D'

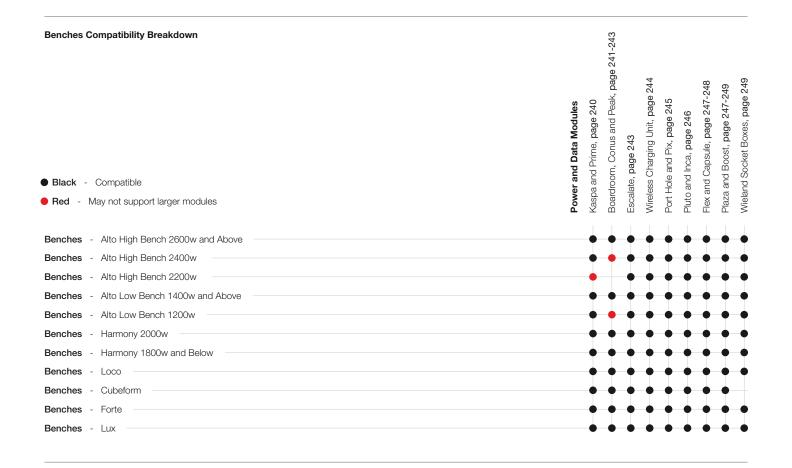


A Desktop Surface


B Desktop Edge

C Leg Main Surface

Leg Main Edge



Power Modules



We recognise that the use of smart technology has evolved and our electrical range provides a multitude of solutions to bring power, data and charging facilities to the surface of our desking and table units.



Power Modules

Finishes: Guarantee: Kaspa: Available in Silver with Black Inserts, Black with Black Inserts and Matt White with Black Inserts

Prime: Available in Silver with Black Inserts, Black with Black Inserts and Matt White with Black Inserts

1 Year Guarantee on Electrical Items



POW/KAS/1P1T/S

Kaspa Power and Media Module

- Standard lead time. 1x or 2x 3.15 amp individually fused sockets.
- 1x USB twin charger (type A+C). Integral colour coded fuse clips.
- 200mm power and connection lead to a Wieland connector.
- \bullet Fixing via 135w x 53d (1 gang) or 189w x 53d (2 gang) aperture.
- Requires a separate mains lead if connecting directly into a socket (page 250).

POW/KAS/1P1T... - 1x Power, 1x USB Twin Charger - 151w x 70d

POW/KAS/2P1T... - 2x Power, 1x USB Twin Charger - 204w x 70d

Finishes: Silver (.../S), Black (.../B) and White (.../W)



POW/KAS/1P1T/S Silver with Black Inserts



POW/KAS/1P1T/B Black with Black Inserts



POW/KAS/1P1T/W White with Black Inserts



POW/PRI/2P1T/S

Prime Power and Media Module

- Standard lead time. 2x 3.15 amp individually fused sockets. 1x USB twin charger (type A+C).
- 200mm power and connection lead to a Wieland connector. Fixing via 225w x 60d aperture.
- Requires a separate mains lead if connecting directly into a socket (page 250).

POW/PRI/2P1T... - 2x Power, 1x USB Twin Charger - Without Cover - 241w x 73d

Finishes: Silver (.../S), Black (.../B) and White (.../W)



POW/PRI/2P1T/S Silver with Black Inserts



POW/PRI/2P1T/B Black with Black Inserts



POW/PRI/2P1T/W White with Black Inserts



POW/PRI/2P1T/C/B

Prime Power and Media Module With Cover

- Standard lead time. 2x 3.15 amp individually fused sockets. 1x USB twin charger (type A+C).
- 200mm power and connection lead to a Wieland connector. Fixing via 225w x 60d aperture.
- Casing provided to discretely protect cables and sockets.
- Requires a separate mains lead if connecting directly into a socket (page 250).

POW/PRI/2P1T/C... - 2x Power, 1x USB Twin Charger - With Cover - 257w x 88d

Finishes: Silver (.../S), Black (.../B) and White (.../W)



POW/PRI/2P1T/C/S Silver with Black Inserts



POW/PRI/2P1T/C/B Black with Black Inserts



POW/PRI/2P1T/C/W White with Black Inserts

Power Modules 3 Week Lead Time

Finishes: Guarantee: **Boardroom:** Available in Silver with Grey Trim, Black with Black Trim and Matt White with Grey Trim (3 Week Lead Time on Black and White)

1 Year Guarantee on Electrical Items



Boardroom Power Module

• 3 week lead time on black and white power modules. • BS6396 compliant. • 2x or 4x 3.15 amp individually fused sockets.

• Fixing via 272w x 132d (2 gang) or 430w x 132d (4 gang) aperture.

• Requires a separate mains lead if connecting directly into a socket (page 250).

PPM2... - 2x Power - 300w x 150d

Finishes: Silver (.../S)

Add surcharge for Black (.../B) and White (.../W)



PPM4/S

PPM4... - 4x Power - 460w x 150d

Finishes: Silver (.../S)

Add surcharge for Black (.../B) and White (.../W)



PPMD2/S

Boardroom Power and Data Module

• 3 week lead time on black and white power modules. • BS6396 compliant.

• 2x or 4x 3.15 amp individually fused sockets. • 2x Cat5e data sockets, includes 3 metre data cable.

• Fixing via 272w x 132d (2 gang) or 430w x 132d (4 gang) aperture.

• Requires a separate mains lead if connecting directly into a socket (page 250).

PPMD2... - 2x Power, Data - 300w x 150d



PPMD4/S

Finishes: Silver (.../S)

Add surcharge for Black (.../B) and White (.../W)

PPMD4... - 4x Power, Data - 460w x 150d

Finishes: Silver (.../S)

Add surcharge for Black (.../B) and White (.../W)



PPMMD2/S

Boardroom Power, Media and Data Module

- 3 week lead time on black and white power modules. BS6396 compliant. 2x or 4x 3.15 amp individually fused sockets.
- 2x Cat5e data sockets, includes 3 metre data cable. 1x USB twin charger (type A+C).
- 1x VGA and 1x 3.5mm audio stereo connectors. 1x HDMI 1.3 connector.
- Includes ratchet clips and earthing kit. Fixing via 272w x 132d (2 gang) or 430w x 132d (4 gang) aperture.
- Requires a separate mains lead if connecting directly into a socket (page 250).

PPMMD2... - 2x Power, Media, Data - 300w x 150d



PPMMD4/S

Finishes: Silver (.../S)
Add surcharge for Black (.../B) and White (.../W)

PPMMD4... - 4x Power, Media, Data - 460w x 150d

Finishes: Silver (.../S)

Add surcharge for Black (.../B) and White (.../W)



PPM2/S Silver Body with Grey Trim



PPM2/B Black Body with Black Trim (3 Week Lead Time)



PPM2/W White Body with Grey Trim (3 Week Lead Time)

Power Modules

Finishes: Guarantee: Conus: Available in Silver with Black Inserts, Black with Black Inserts and Matt White with Black Inserts

1 Year Guarantee on Electrical Items



POW/CON/2P1D/S

Conus Boardroom Power Module

- Conus Data Options are required with this product (see below).
- Standard lead time. 2x or 4x 3.15 amp individually fused sockets.
- Available with 1x or 2x various additional data options (see below).
- Suffix 1x data option onto 2 Gang versions (e.g. POW/CON/2P1D/S/OP2) and 2x data options onto 4 Gang versions (e.g. POW/CON/4P2D/S/OP1/OP3).
 200mm power and connection lead to a Wieland connector.
- Fixing via 230w x 138d (2 gang) or 369w x 138d (4 gang) aperture.
- Requires a separate mains lead if connecting directly into a socket (page 250).

POW/CON/2P1D... - 2x Power, 1x Data Blank - 255w x 151d

POW/CON/4P2D... - 4x Power, 2x Data Blanks - 387w x 151d

Finishes: Silver (.../S), Black (.../B) and White (.../W)



POW/CON/2P1D/S Silver with Black Inserts



POW/CON/2P1D/B Black with Black Inserts



POW/CON/2P1D/W Matt White with Black Inserts



.../OP1



- Standard lead time. Suffix 1x data option onto 2 Gang versions (e.g. POW/CON/2P1D/S/OP2) and 2x data options onto 4 Gang versions (e.g. POW/CON/4P2D/S/OP1/OP3).
- .../OP1 - HDMI Module with 3m Tails
- .../OP2 VGA and 3.5mm Combined Audio Extension Module with 3m Tails
- .../OP3 - USB Twin Charger Module (Type A+C)
- 2x Cat6A Data Connector Module with 3m Tails .../OP4
- .../OP5 - Blank Module Plate



...OP2





.../OP4





Power Modules 3 Week Lead Time

Finishes: Peak: Available in Stainless Steel Silver with Black Inserts, Black with Black Inserts and Matt White with Grey Inserts (3 Week Lead Time)

Escalate: Available in Silver Only

Guarantee: 1 Year Guarantee on Electrical Items



PEAPM60/W



PEAPM80/B

Peak Power and Media Module

• 3 week lead time. • 4x or 6x 3.15 amp individually fused sockets. • 2x USB twin charger (type A+C).

- Integral colour coded fuse clips. Hardwired 800mm lead to Wieland connector. Includes 4x screw clamps.
- Fixing via 194w x 134d (4 gang) or 274w x 134d (6 gang) aperture.
- Requires a separate mains lead if connecting directly into a socket (page 250).

PEAPM60 - 4x Power, 2x USB Twin Charger - 220w x 155d

Finishes: Silver (.../S)

Add surcharge for Black (.../B) and White (.../W)

PEAPM80 6x Power, 2x USB Twin Charger - 300w x 155d

Finishes: Silver (.../S)

Add surcharge for Black (.../B) and White (.../W)



PEAPM60/S Stainless Steel Silver with Black Inserts



PEAPM80/B Black with Black Inserts



PEAPM80/W Matt White with Grey Inserts





POW/ESC/1P1T/S



Escalate Power and Media Module

- Standard lead time. 1x 3.15 amp individually fused socket. 1x USB twin charger (type A+A).
- 500mm power and connection lead to Wieland connector. Fixing via 80w (dia) porthole aperture.
- Requires a separate mains lead if connecting directly into a socket (page 250).

POW/ESC/1P1T/S - 1x Power, 1x USB Twin Charger - Silver - 95w (dia) x 230h

Power Modules

Finishes:

WCU: Available in Black, Black with Aluminium Trim, Black Glass, White, White with Aluminium Trim and White Glass (3 Week Lead Time) **Dual Pro WCU:** Available in Black Glass with Silver Base, White Glass with Silver Base, Black Glass with Black Base and White Glass with Black Base

Guarantee:

1 Year Guarantee on Electrical Items



WCU/BB

Wireless Charging Unit

- Standard lead time. Charge smartphones and tablets wirelessly. Fixing via 80w porthole aperture.
- Charging unit complete with USB power plug.
- Wireless Charging Receiver required when device does not support wireless charging.

WCU... - Charging Unit - 85w (dia)

Finishes: Black (.../BB) and White (.../WW)

Add surcharge for Aluminium Black (.../AB) and Aluminium White (.../AW) Add surcharge for Black Glass (.../BG) and White Glass (.../WG)



WCU/BB Black



WCU/AB
Black with Aluminium Trim



WCU/BG Black Glass



WCU/WW White



WCU/AW White with Aluminium Trim



WCU/WG White Glass



WCU/DP/BGB

Dual Pro Wireless Charging Unit

- Standard lead time. Lid cover slides to reveal 3x USB chargers (type A+A+C).
- Charge smartphones and tablets wirelessly. 65W laptop charging without a traditional brick power cord.
- Fixing via 80w porthole aperture. Charging unit complete with USB power plug.
- Wireless Charging Receiver required when device does not support wireless charging.

WCU/DP... - Dual Pro Charging Unit - 203w x 93d x 8h

Finishes:

Black Glass with Silver Base (.../WGS), White Glass with Silver Base (.../WGS), Black Glass with Black Base (.../WGB) and White Glass with Black Base (.../WGB)



WCU/DP/BGS Black Glass with Silver Base



WCU/DP/WGS White Glass with Silver Base



WCU/DP/BGB Black Glass with Black Base



WCU/DP/WGB White Glass with Black Base



Wireless Charging Receiver

- Standard lead time. Charge smartphones and tablets wirelessly.
- Wireless Charging Unit required to support wireless charging.

WCU/WCR - Wireless Charging Receiver

Power Modules

Finishes:

Port Hole: Available in Grey, Black and White
Pix: Available in Black with Silver Trim and White with White Trim

1 Year Guarantee on Electrical Items **Guarantee:**



PHPM/G

Port Hole Power and Media Module

- Standard lead time.
 1x 3.15 amp individually fused socket.
 1x USB twin charger (type A+C).
 1m connection lead.
 Fixing via 80w porthole aperture.
 Requires a separate mains lead if connecting directly into a socket (page 250).

PHPM - 1x Power, 1x USB Twin Charger - 95w (dia)

Grey (.../G), Black (.../B) and White (.../W) Finishes:



PHPM/G Grey



PHPM/B Black



PHPM/W White



POW/PIX/1P1T/B

Pix Power and Media Module

- Standard lead time. 1x 3.15 amp individually fused socket. 1x USB twin charger (type A+C).
- 800mm connection lead. Fixing via 80w porthole aperture.
- Requires a separate mains lead if connecting directly into a socket (page 250).

POW/PIX/1P1T... - 1x Power, 1x USB Twin Charger - 90w (dia) x 16h

Black (.../B) and White (.../W) Finishes:



POW/PIX/1P1T/B Black



POW/PIX/1P1T/W White



Power Modules

Finishes: Pluto: Available in Grey with Black Inserts, Black with Grey Inserts and White with Grey Inserts

Pluto Power Module

Inca: Available in Grey, Black and White 1 Year Guarantee on Electrical Items

Guarantee:



PLU/3P/G

PLU/2P/1USB/G



• Standard lead time. • 3.15 amp individually fused sockets. • Optional USB twin charger (type A+C).

• Fixing via 80w porthole aperture. • Requires a separate mains lead if connecting directly into a socket (page 250).

PLU/3P... - 3x Power - 140w (dia) x 73h

Finishes: Grey with Black Inserts (.../G), Black with Grey Inserts (.../B) and White with Grey Inserts (.../W)

PLU/2P/1USB... - 2x Power, 1x USB Twin Charger - 140w (dia) x 73h

Finishes: Grey with Black Inserts (.../G), Black with Grey Inserts (.../B) and White with Grey Inserts (.../W)



PLU/2P/1USB/G Grev



PLU/2P/1USB/B Black



PLU/2P/1USB/W White



IPM/G

Inca Power and Media Module

- Standard lead time. 2x 3.15 amp individually fused sockets. 2x USB twin chargers (type A+C). 1x Cat5e data socket, including 3m data cable. Fixing via 80w porthole aperture.
- Requires a separate mains lead if connecting directly into a socket (page 250).

IPM... - 2x Power, 2x USB Twin Charger - 140w x 140d x 72h

Finishes: Grey (.../G), Black (.../B) and White (.../W)



IPM/G Grey



IPM/B Black



IPM/W White



Power Modules

Finishes: Flex: Available in Grey Aluminium with Grey Plastic Ends, Black Plastic with Black Plastic Ends and White Plastic with White Plastic Ends

Boost: Available in Black only

Guarantee: 1 Year Guarantee on Electrical Items



FDT/2P/W



FDT/1P/2USB/G



FDT/2P/2USB/B

Flex Desktop Power and Media Module

- Standard lead time. 3.15 amp individually fused sockets.
- USB twin charger (type A+C).

 Power and connection lead to 3 pole connector.

 Cables exit from unit back.

 Optional desktop clamps available (see below).
- Requires a separate mains lead if connecting directly into a socket (page 319).

FDT/2P... - 2x Power

Finishes: Black (.../B) and White (.../W) Add surcharge for Grey (.../G)

FDT/1P/2USB... - 1x Power, 1x USB Twin Charger

Finishes: Black (.../B) and White (.../W) Add surcharge for Grey (.../G)

FDT/2P/2USB... - 2x Power, 1x USB Twin Charger

Finishes: Black (.../B) and White (.../W) Add surcharge for Grey (.../G)



FDT/1P/2USB/G Grey Aluminium with Grey Plastic Ends



FDT/2P/2USB/B Black Plastic with Black Plastic Ends



FDT/1P/2USB/W White Plastic with White Plastic Ends



Adhesive Fixing Kit

- Standard lead time. Enables freestanding power modules to be attached to the desk top.
- 1x kit required per module.



POW/BOO/2P1T/S

Boost Desktop Power and Media Module

- Standard lead time. 2x 3 amp switched sockets with resettable thermal fuses. 1x USB twin charger (type A+A).
- 500mm power and connection lead to 3 pole connector. Cables exit from unit back.
- Fixed desktop clamp. Requires a separate mains lead if connecting directly into a socket (page 250).

POW/BOO/2P1T/S - 2x Power, 1x USB Twin Charger - Silver

Power Modules

Finishes:

Capsule: Available in Black and White Capsule Plus: Available in Black and White

Guarantee:

1 Year Guarantee on Electrical Items



Capsule Desktop Power and Media Module - 18w USB Twin Charger

- Standard lead time. 2x 3 amp switched sockets with resettable thermal fuses. 1x 18w USB twin charger (type A+C).
- Able to charge a range of mobile devices.
 2x data blanks.
 Power and connection lead to 3 pole connector.
- Cables exit from unit back.
 Optional desktop clamps available (see below).
- Requires a separate mains lead if connecting directly into a socket (page 250).

CAP/2P... - 2x Power, 1x USB Twin Charger, 2x Blanks

Finishes:

Black (.../B) and White (.../W)







White





CAPP/2P/W

Capsule Plus Desktop Power and Media Module - 65w USB Twin Charger

- Standard lead time. 2x 3 amp switched sockets with resettable thermal fuses. 1x 65w USB twin charger (type A+C).
- Able to charge power laptops, tablets and smart phones. 2x data blanks. Power and connection lead to 3 pole connector.
- Cables exit from unit back. Optional desktop clamps available (see below).
- Requires a separate mains lead if connecting directly into a socket (page 250).

CAPP/2P... - 2x Power, 1x USB Twin Charger, 2x Blanks

Finishes:

Black (.../B) and White (.../W)



Black



CAPP/2P/W White



Adhesive Fixing Kit

- Standard lead time. Enables freestanding power modules to be attached to the desk top.
- 1x kit required per module.

AFK

Power Modules

Guarantee:

Finishes: Plaza: Available in Black and White

Wieland: Available in Black Only 1 Year Guarantee on Electrical Items



POW/PLA/2P1T/B

Plaza Desktop Power and Media Module

- Standard lead time. 2x 3 amp sockets with resettable thermal fuses. 1x USB twin charger (type A+C).
- 500mm power and connection lead to 3 pole connector. Cables exit from unit back. Fixed desktop clamp.
- Requires a separate mains lead if connecting directly into a socket (page 250).

POW/PLA/2P1T... - 2x Power, 1x USB Twin Charger

Finishes: Black (.../B) and White (.../W)



POW/PLA/2P1T/B Black



POW/PLA/2P1T/W White



Adhesive Fixing Kit

- Standard lead time. Enables freestanding power modules to be attached to the desk top.
- 1x kit required per module.

AFK



SK3/U

Wieland Socket Box

- Standard lead time. 3.15 amp Individually fused unswitched black sockets.
- Complete with 250mm earth lead to M5 ring terminal.
- Requires a separate mains lead if connecting directly into a socket (page 250).

SK2/U - 2 Gang - 262w x 60d x 50h

SK3/U - 3 Gang - 262w x 60d x 50h

SK4/U - 4 Gang - 315w x 60d x 50h

Power Modules



Adhesive Fixing Kit

- Standard lead time. Enables freestanding power modules to be attached to the desk top.
- 1x kit required per module.

AFK



2 Way Adaptor

• Standard lead time. • Allows power supply to be split between multiple power modules.

2WA



3 Way Adaptor

• Standard lead time. • Allows power supply to be split between multiple power modules.

3WA



Wieland Mains Cable

• Standard lead time. • Black cable and plug. • 13amp fused.

7M - 7000w **5M** - 5000w **3M** - 3000w **2M** - 2000w



Wieland Interconnection Cable

• Standard lead time. • Black cable and interconnection plugs. • Male and female connectors.

CL20 - 2000w CL10 - 1000w CL5 - 500w



How to Specify Cubeform

Vertical Frame

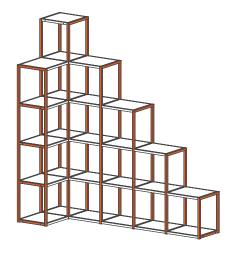
The code is for a Single Vertical Frame that is represented by a full uninterrupted orange vertical line. These Vertical Frames will be joined together when Shelves are specified.

Cubeforms specified 1 cube wide can be 1 or 2 cubes high only.

To create a configuration 2 cubes wide, 3 Vertical Frames are required, to create a configuration 3 cubes wide, 4 Vertical Frames are required, and so on.

These can be used on standard or corner configurations.

The Vertical Frames are represented in orange.

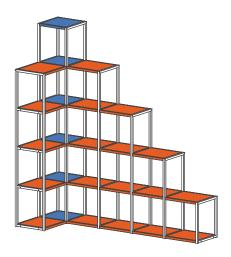


Shelves

The code is for shelves that are represented by the uninterrupted orange an blue horizontal lines. The Shelves also connect the Vertical Frames together at regular intervals on the unit. These provide the structural link for the overall unit.

Standard and Corner shelves must be specified separately.

The Standard shelves are represented in orange and the Corner shelves are represented in blue.



Accessories

A range of optional accessories are compatible with Cubeform delivering a number of flexible storage solutions.

All accessories can be retro-fitted.

Specific items have the option of different back styles. This includes a standard back, magnetic whiteboard back or fabric back.



No Suffix Standard Back



.../WB
Magnetic Whiteboard Back Panel



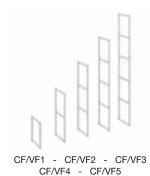
.../FB Fabric Back

Cubeform

MFC: Available in Ash, Autumn Cherry, Beech, Chester Oak, English Walnut, Grey, Grey Nebraska Oak, Laurentii Wenge, Natural Nebraska Oak and White

Nanotech: Available in Black (3 Week Lead Time)

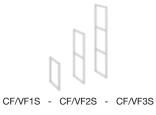
Metalwork: Available in Silver, Black Graphite, White and Raw - Available in Blue, Coral, Green, Light Grey, Teal and Yellow (2 Week Lead Time)



Cubeform Vertical Frame - Floor Standing


- Shelves are required with this product (see below).
- Standard lead time. Includes feet. If only 1 column is required, unit must be 1 or 2 sections high only.
- 3x Vertical Frames are required for the first 2 columns. 1x Vertical Frame is required for all subsequent columns.
- Each standard cube measures 425w x 425h x 400d. Each corner cube measures 350w x 425h x 400d.

CF/VF5 - 5 Sections High - Floor Standing - 25w x 400d x 2280h - Minimum 2 Columns Wide
 CF/VF4 - 4 Sections High - Floor Standing - 25w x 400d x 1830h - Minimum 2 Columns Wide
 CF/VF3 - 3 Sections High - Floor Standing - 25w x 400d x 1380h - Minimum 2 Columns Wide
 CF/VF2 - 2 Sections High - Floor Standing - Floor Standing - 25w x 400d x 930h - Minimum 2 Columns Wide
 CF/VF1 - 1 Section High - Floor Standing - 25w x 400d x 480h - Minimum 2 Columns Wide



Cubeform Vertical Frame - Suspended

- Shelves are required with this product (see below).
- Standard lead time. Does not include feet. To be used between Floor Standing Vertical Frames only.
- Maximum of 2x Suspended Vertical Frames to be specified side by side.
- Each standard cube measures 425w x 425h x 400d. Each corner cube measures 350w x 425h x 400d.



Cubeform Shelf

- Vertical Frames are required with this product (see above).
- Standard lead time. 18mm top panel. 1x Shelf per level is required for all columns including the bases.
- Acts as structural support for the Cubeform frame.
- Each standard cube measures 425w x 425h x 400d.
- Each corner cube measures 350w x 425h x 400d.

 CF/SS
 Standard Shelf
 425w x 395d x 25h

 CF/CS
 Corner Shelf
 350w x 395d x 25h



CF/EFCC/BGR



CF/EFCC...

Cubeform End Frame Cover Caps

• Standard lead time. • Fills exposed flow drill holes on the ends of the framework.

CF/EFCC/S-Silver-Sold in Packs of 24CF/EFCC/BGR-Black Graphite-Sold in Packs of 24CF/EFCC/WH-White-Sold in Packs of 24

Cubeform

MFC: Nanotech: Available in Ash, Autumn Cherry, Beech, Chester Oak, English Walnut, Grey, Grey Nebraska Oak, Laurentii Wenge, Natural Nebraska Oak and White

Available in Black (3 Week Lead Time)
Wenge, Black and Plywood Effect - Edging on 25mm White MFC and Black Nanotech only Edging: Metalwork:

Available in Silver, Black Graphite, White and Raw - Available in Blue, Coral, Green, Light Grey, Teal and Yellow (2 Week Lead Time)



Cubeform Pre-Configured Structures - 4 by 5

- Standard lead time. Includes feet. Each standard cube measures 425w x 425h x 400d.
- Extra Cubeform Vertical Frames and Shelves can be added to this item.

CF/PCS45 - 1825w x 400d x 2280h



Cubeform Pre-Configured Structures - 3 by 5

- Standard lead time. Includes feet. Each standard cube measures 425w x 425h x 400d.
- Extra Cubeform Vertical Frames and Shelves can be added to this item.

CF/PCS35 - 1375w x 400d x 2280h



CF/PCS35

Cubeform Pre-Configured Structures - 2 by 5

- Standard lead time. Includes feet. Each standard cube measures 425w x 425h x 400d.
- Extra Cubeform Vertical Frames and Shelves can be added to this item.

CF/PCS25 - 925w x 400d x 2280h



CF/PCS25

Cubeform Pre-Configured Structures - 4 by 4

- Standard lead time. Includes feet. Each standard cube measures 425w x 425h x 400d.
- Extra Cubeform Vertical Frames and Shelves can be added to this item.

CF/PCS44 - 1825w x 400d x 1830h



CF/PCS44

Cubeform Pre-Configured Structures - 3 by 4

- Standard lead time. Includes feet. Each standard cube measures 425w x 425h x 400d.
- Extra Cubeform Vertical Frames and Shelves can be added to this item.

CF/PCS34 - 1375w x 400d x 1830h



CF/PCS34

CF/PCS24

Cubeform Pre-Configured Structures - 2 by 4

- Standard lead time. Includes feet. Each standard cube measures 425w x 425h x 400d.
- Extra Cubeform Vertical Frames and Shelves can be added to this item.

CF/PCS24 - 925w x 400d x 1830h

Cubeform

MFC: Nanotech: Edging:

Available in Ash, Autumn Cherry, Beech, Chester Oak, English Walnut, Grey, Grey Nebraska Oak, Laurentii Wenge, Natural Nebraska Oak and White

Available in Black (3 Week Lead Time)

Wenge, Black and Plywood Effect - Edging on 25mm White MFC and Black Nanotech only

Metalwork:



Available in Silver, Black Graphite, White and Raw - Available in Blue, Coral, Green, Light Grey, Teal and Yellow (2 Week Lead Time)

Cubeform Pre-Configured Structures - 4 by 3

- Standard lead time. Includes feet. Each standard cube measures 425w x 425h x 400d.
- Extra Cubeform Vertical Frames and Shelves can be added to this item.

CF/PCS43 - 1825w x 400d x 1380h



CF/PCS33

Cubeform Pre-Configured Structures - 3 by 3

- Standard lead time. Includes feet. Each standard cube measures 425w x 425h x 400d.
- Extra Cubeform Vertical Frames and Shelves can be added to this item.

CF/PCS33 - 1375w x 400d x 1380h



CF/PCS23

Cubeform Pre-Configured Structures - 2 by 3

- Standard lead time. Includes feet. Each standard cube measures 425w x 425h x 400d.
- Extra Cubeform Vertical Frames and Shelves can be added to this item.

CF/PCS23 - 925w x 400d x 1380h



Cubeform Pre-Configured Structures - 4 by 2

- Standard lead time. Includes feet. Each standard cube measures 425w x 425h x 400d.
- Extra Cubeform Vertical Frames and Shelves can be added to this item.

CF/PCS42 - 1825w x 400d x 930h



Cubeform Pre-Configured Structures - 3 by 2

- Standard lead time. Includes feet. Each standard cube measures 425w x 425h x 400d.
- Extra Cubeform Vertical Frames and Shelves can be added to this item.

CF/PCS32 - 1375w x 400d x 930h



CF/PCS22

Cubeform Pre-Configured Structures - 2 by 2

- Standard lead time. Includes feet. Each standard cube measures 425w x 425h x 400d.
- Extra Cubeform Vertical Frames and Shelves can be added to this item.

CF/PCS22 - 925w x 400d x 930h

Cubeform

Metalwork:


Available in Silver, Black Graphite, White and Raw - Available in Blue, Coral, Green, Light Grey, Teal and Yellow (2 Week Lead Time)



Cubeform Bracket for Back to Back Units

- Required on back to back structures, 2x columns wide only.
 Not needed for standard Cubeform Structures.
 Standard lead time.
 Connects 2x Cubeform structures to increase stability on deeper versions.
 Brackets placed at either end of the Cubeform structure.

CF/BKT - Bracket - Sold in Pairs



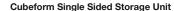
Cubeform

MFC: Available in Ash, Autumn Cherry, Beech, Chester Oak, English Walnut, Grey, Grey Nebraska Oak, Laurentii Wenge, Natural Nebraska Oak and White Nanotech: Available in Black (3 Week Lead Time)

Available in Silver, Black Graphite, White and Raw - Available in Blue, Coral, Green, Light Grey, Teal and Yellow (2 Week Lead Time) Metalwork:



CF/NSC32 Storage Unit / Shelf Only



• Storage Unit / Shelf only, Cubeform structure needs to be specified separately.

• Mandatory Shelves need to be quoted along with Storage Units. • Shelves can also be used when specifying a Bridging Cube and Floor Standing Storage Unit, and a Vertical Frame is not viable.

Standard lead time.
For use on straight structures only.
400mm deep.
1x or 2x hinged doors.
Push release open/close mechanism.
Relevant shelf required for support.

CF/NSC32 - To fit within 3 Sections Wide and 2 Sections High - 1325w x 400d x 875h

CF/SS3 - Mandatory for the Above Unit - Shelf for 3 Sections Wide - 1325w x 400d x 25h

 $\textbf{CF/NSC22} \quad \text{-} \quad \text{To fit within 2 Sections Wide and 2 Sections High} \quad \text{-} \quad 875\text{w x } 400\text{d x } 875\text{h}$

CF/SS2 Mandatory for the Above Unit - Shelf for 2 Sections Wide - 875w x 400d x 25h

 $\textbf{CF/NSC12} \quad \text{-} \quad \text{To fit within 1 Section Wide and 2 Sections High} \quad \text{-} \quad \text{425w x 400d x 875h}$


- Mandatory for the Above Unit - Shelf for 1 Sections Wide - 425w x 400d x 25h CF/SS1



CF/NSC22 Storage Unit / Shelf Only



CF/NSC12 Storage Unit / Shelf Only



Cubeform

MFC: Available in Ash, Autumn Cherry, Beech, Chester Oak, English Walnut, Grey, Grey Nebraska Oak, Laurentii Wenge, Natural Nebraska Oak and White Nanotech: Available in Black (3 Week Lead Time)

Metalwork:

Available in Silver, Black Graphite, White and Raw - Available in Blue, Coral, Green, Light Grey, Teal and Yellow (2 Week Lead Time)



CF/BC4 Illustrated in red



CF/BC3 Illustrated in red



CF/BC2 Illustrated in red




CF/BC1 Illustrated in red



Cubeform Bridging Cube

- This unit is not compatible with associated storage cubes, standard shelf only.
- Standard lead time. 18mm top panels. Allows a connection between 2 tall Cubeform Structures.
- Uses a mixture of shelves and vertical frames to create the Bridging Cube.

CF/BC4 - 4 Sections Wide - Creates 1775w x 875h Void - 1775w x 400d x 475h **CF/BC3** - 3 Sections Wide - Creates 1325w x 875h Void - 1325w x 400d x 475h **CF/BC2** - 2 Sections Wide - Creates 875w x 875h Void - 875w x 400d x 475h CF/BC1 - 1 Section Wide - Creates 425w x 875h Void - 425w x 400d x 475h



- For use when specifying a Bridging Cube and Floor Standing Storage Unit and a Vertical Frame is not viable.
- Vertical Frames are required either side of this product (page 246).
- Standard lead time. 18mm top panel. Acts as structural support for the Cubeform frame.

 CF/SS3
 Standard Shelf
 3 Sections Wide
 1325w x 395d x 25h

 CF/SS2
 Standard Shelf
 2 Sections Wide
 875w x 395d x 25h

Cubeform

MFC: Nanotech: Available in Ash, Autumn Cherry, Beech, Chester Oak, English Walnut, Grey, Grey Nebraska Oak, Laurentii Wenge, Natural Nebraska Oak and White Available in Black (3 Week Lead Time)



CF/STV4



CF/STV4

Cubeform Single Sided TV Storage Unit

- This unit is compatible with standard shelves only.
- Standard lead time. 100mm void at the rear for cable access and concealment.
- One piece back panel, allowing bespoke drilling for cable access. TV not included.





CF/DTV4

Cubeform Double Sided TV Storage Unit

- This unit is compatible with standard shelves only.
- Standard lead time. 100mm void in the centre for cable access and concealment.
- \bullet One piece back panel, allowing bespoke drilling for cable access. $\,\bullet$ TV not included.



CF/DTV4

Cubeform

MFC: Coloured MFC: Available in Ash, Autumn Cherry, Beech, Chester Oak, English Walnut, Grey, Grey Nebraska Oak, Laurentii Wenge, Natural Nebraska Oak and White

Available in Paraline, Petrol, Red, Sea Blue, Turquoise and Yellow (3 Week Lead Time)

Nanotech: Available in Black (3 Week Lead Time)

Edging:

Wenge, Black and Plywood Effect - Edging on 25mm White MFC and Black Nanotech only
Available in Silver, Black Graphite, White and Raw - Available in Blue, Coral, Green, Light Grey, Teal and Yellow (2 Week Lead Time) Metalwork:



Cubeform Open Fronted Box

• Standard lead time. • 18mm top panel. • Can be specified on standard shelves only (not corner shelves).

• Available with Standard, Whiteboard or Fabric back (page 252).

- 425w x 400d x 425h CF/OFB - Standard Back CF/OFB/WB - Whiteboard Back - 425w x 400d x 425h

CF/OFB/FB - Fabric Back - 425w x 400d x 425h - Priced in Group 1



CF/SDB

Cubeform Single Door Box

• Standard lead time. • 18mm top panel. • Can be specified on standard shelves only (not corner shelves).

• Available with Standard, Combination or Digital Keypad Lock (see below).

• Available with Standard, Whiteboard or Fabric back (page 252).

• For coloured MFC finishes on door fronts only, see 'Coloured MFC' price and suffix .../CON.

- Standard Back - 425w x 400d x 425h CF/SDB CF/SDB/WB - Whiteboard Back - 425w x 400d x 425h

- Fabric Back CF/SDB/FB - 425w x 400d x 425h - Priced in Group 1

Additional: Standard Key Lock (No Suffix)

Add surcharge for Combination Lock (.../CL) and Digital Keypad Lock (.../DKL)



CF/DU1

Cubeform 1 Drawer Unit

- Standard lead time. 18mm top panel. Can be specified on standard shelves only (not corner shelves).
- Lockable, includes 2x keys. Available with Standard, Whiteboard or Fabric back (page 252).
- Alternative handles available (page 252).
- For coloured MFC finishes on drawer fronts only, see 'Coloured MFC' price and suffix .../CON.

 CF/DU1
 Standard Back
 425w x 400d x 425h

 CF/DU1/WB
 Whiteboard Back
 425w x 400d x 425h

CF/DU1/FB - Fabric Back - 425w x 400d x 425h - Priced in Group 1



CF/DU2

Cubeform 2 Drawer Unit

- Standard lead time. 18mm top panel. Can be specified on standard shelves only (not corner shelves).
- Lockable, includes 2x keys. Available with Standard, Whiteboard or Fabric back (page 252).
- Alternative handles available (page 252).
- For coloured MFC finishes on drawer fronts only, see 'Coloured MFC' price and suffix .../CON.

CF/DU2 - Standard Back - 425w x 400d x 425h

 CF/DU2/WB
 Whiteboard Back
 425w x 400d x 425h

 CF/DU2/FB
 Fabric Back
 425w x 400d x 425h
 Priced in Group 1

Cubeform

MFC: Coloured MFC: Available in Ash, Autumn Cherry, Beech, Chester Oak, English Walnut, Grey, Grey Nebraska Oak, Laurentii Wenge, Natural Nebraska Oak and White

Available in Paraline, Petrol, Red, Sea Blue, Turquoise and Yellow (3 Week Lead Time)

Nanotech: Available in Black (3 Week Lead Time)

Fabric: Fully upholstered - See below for pricing groups



CF/SPB



- 2 week lead time on Plants, standard lead time on Planter Boxes. This unit is supplied without plants, plant tray or liner.
- 18mm top panel. Planter boxes can be used on standard shelves only (not corner shelves).
- 389w x 364d x 152h internal dimensions.
 This unit is supplied without plants, plant tray or liner.
 The units require a waterproof membrane liner to protect against moisture and water ingress.
- For coloured MFC finishes, see 'Coloured MFC' price and suffix .../CON.

CF/SPB - Single Planter Box with No Plants - 425w x 400d x 170h



CF/SPB/PLT1 - Plants Only



CF/DPB



CF/DPB/PLT1

Cubeform Double Planter Box and Plants

- 2 week lead time on Plants, standard lead time on Planter Boxes. This unit is supplied without plants, plant tray or liner.
- 18mm top panel. Planter boxes can be used on standard shelves only (not corner shelves).
- 839w x 314d x 152h internal dimensions. This unit is supplied without plants, plant tray or liner.
- The units require a waterproof membrane liner to protect against moisture and water ingress
- For coloured MFC finishes, see 'Coloured MFC' price and suffix .../CON.

CF/DPB - Double Planter Box with No Plants - 875w x 350d x 170h

CF/DPB/PLT1 - Plants Only



CF/MS

Cubeform Stool

- Standard lead time. Modular seating system. Fully upholstered. Hardwood frame.
- Fire retardant CMHR foam. Protective feet.

CF/MS - 395w x 395d x 410h

Cubeform Home Study Station

Available in Ash, Autumn Cherry, Beech, Chester Oak, English Walnut, Grey, Grey Nebraska Oak, Laurentii Wenge, Natural Nebraska Oak and White Available in Paraline, Petrol, Red, Sea Blue, Turquoise and Yellow (3 Week Lead Time)

Available in Black (3 Week Lead Time) MFC:

Coloured MFC:

Nanotech:

Edging: Metalwork:

Wenge, Black and Plywood Effect - Edging on 25mm White MFC and Black Nanotech only

Available in Silver, Black Graphite, White and Raw - Available in Blue, Coral, Green, Light Grey, Teal and Yellow (2 Week Lead Time)



CF/HSS15/6RH

Cubeform Home Study Station

- This item must be securely fixed to a solid wall using the anti-tip device provided.
 Standard lead time.
 25mm top panel.
 Includes a wall fixing kit.

CF/HSS15/6... (LH or RH) - 1500w x 550d x 2070h



Cubeform Home Study Station

MFC: Available in Ash, Autumn Cherry, Beech, Chester Oak, English Walnut, Grey, Grey Nebraska Oak, Laurentii Wenge, Natural Nebraska Oak and White

Coloured MFC: Available in Paraline, Petrol, Red, Sea Blue, Turquoise and Yellow (3 Week Lead Time)

Nanotech: Available in Black (3 Week Lead Time)

Edging: Wenge, Black and Plywood Effect - Edging on 25mm White MFC and Black Nanotech only

Metalwork: Available in Silver, Black Graphite, White and Raw - Available in Blue, Coral, Green, Light Grey, Teal and Yellow (2 Week Lead Time)



Cubeform Home Study Station Open Fronted Box

• Standard lead time. • 18mm top panel. • Can be specified on the Cubeform Home Study Stations overhead shelf only (not standard or corner shelves).

CF/HSSOFB - Standard Back - 1000w x 400d x 425h



Cubeform Home Study Station Double Door Box

• Standard lead time. • 18mm top panel. • Can be specified on the Cubeform Home Study Stations overhead shelf only (not standard or corner shelves).

• For coloured MFC finishes on door fronts only, see 'Coloured MFC' price and suffix .../CON.

CF/HSSDDB/NL - Standard Back - 1000w x 400d x 425h



CF/HSSDPB



CF/HSSDPB/PLT1

Cubeform Home Study Station Double Planter Box and Plants

- Standard lead time. 18mm top panel. 964w x 364d x 152h internal dimensions.
- Can be specified on the Cubeform Home Study Stations overhead shelf only (not standard or corner shelves).
- This unit is supplied without plants, plant tray or liner.
- The units require a waterproof membrane liner to protect against moisture and water ingress.
- For coloured MFC finishes, see 'Coloured MFC' price and suffix .../CON.

CF/HSSDPB - Double Planter Box with No Plants - 1000w x 400d x 170h

CF/HSSDPB/PLT1 - Plants Only



CF/SDB/NLRH

Cubeform Home Study Station Single Door Box

- Standard lead time. 18mm top panel.
- Can be specified on the Cubeform Home Study Stations
- For coloured MFC finishes on door fronts only,

see 'Coloured MFC' price and suffix .../CON. • No lock version.

 $\textbf{CF/SDB/NL...} \; \textbf{(LH or RH)} \; \; - \; \; \text{Standard Back} \; \; - \; \; 425\text{w} \times 400\text{d} \times 425\text{h}$

Cubeform Bench and Seats

MFC: Nanotech: Edging: Metalwork: Fabric:

Available in Ash, Autumn Cherry, Beech, Chester Oak, English Walnut, Grey, Grey Nebraska Oak, Laurentii Wenge, Natural Nebraska Oak and White Available in Black (3 Week Lead Time)

Wenge, Black and Plywood Effect - Edging on 25mm White MFC and Black Nanotech only

Available in Silver, Black Graphite, White, Chrome Effect and Raw - Available in Blue, Coral, Green, Light Grey, Teal and Yellow (2 Week Lead Time) Fully upholstered seat pads - See individual items for pricing groups



Cubeform Rectangular Bench

• Standard lead times. • 25mm top panel. • Central support rail.

CF/RB16/8 - 1600w x 800d x 740h **CF/RB14/8** - 1400w x 800d x 740h **CF/RB12/8** - 1200w x 800d x 740h **CF/RB16/6** - 1600w x 600d x 740h **CF/RB14/6** - 1400w x 600d x 740h **CF/RB12/6** - 1200w x 600d x 740h



CF/RSS8

Cubeform Rectangular Single Seat

- Standard lead times. Complete with wooden seat or fully upholstered seat pad.
- Wooden seat with 25mm top panel.

Cubeform Rectangular Single Wooden Seat

CF/RSS8 - 800w x 350d x 465h - Wooden Seat - 475w x 350d x 465h - Wooden Seat CF/RSS5



CF/RSS8/F

Cubeform Rectangular Single Fabric Seat

 CF/RSS8/F
 800w x 350d x 530h
 Seat Pad
 Priced in Group 1

 CF/RSS5/F
 475w x 350d x 530h
 Seat Pad
 Priced in Group 1



Cubeform Rectangular Bench Seat

- Standard lead times. Complete with wooden seat or fully upholstered seat pad.
- Wooden seat with 25mm top panel.

Cubeform Rectangular Single Wooden Seat

CF/RDS14 - 1400w x 350d x 465h - Wooden Seat CF/RDS12 1200w x 350d x 465h - Wooden Seat CF/RDS10 - 1000w x 350d x 465h - Wooden Seat



Cubeform Rectangular Single Fabric Seat

CF/RDS14/F - 1400w x 350d x 530h - Seat Pad - *Priced in Group 1* **CF/RDS12/F** - 1200w x 350d x 530h - Seat Pad - *Priced in Group 1* CF/RDS10/F - 1000w x 350d x 530h - Seat Pad - Priced in Group 1

Cubeform Coffee Tables

MFC: Nanotech: Edging: Metalwork:

Available in Ash, Autumn Cherry, Beech, Chester Oak, English Walnut, Grey, Grey Nebraska Oak, Laurentii Wenge, Natural Nebraska Oak and White Available in Black (3 Week Lead Time)

Wenge, Black and Plywood Effect - Edging on 25mm White MFC and Black Nanotech only

Available in Silver, Black Graphite, White and Raw - Available in Blue, Coral, Green, Light Grey, Teal and Yellow (2 Week Lead Time)



Cubeform Rectangular Coffee Table

• Standard lead times. • 25mm top panel.

CF/RCT1 - 900w x 475d x 400h



Cubeform Square Coffee Table

• Standard lead times. • 25mm top panel.

CF/SCT1 - 475w x 475d x 400h **CF/SCT2** - 900w x 900d x 400h



Rectangular Top

Cubeform Rectangular Coffee Table with Base Panel

• Standard lead times. • 25mm top panel and 18mm base panel.

CF/RCT1/BP - 900w x 475d x 400h



Cubeform Square Coffee Table with Base Panel

• Standard lead times. • 25mm top panel and 18mm base panel.

CF/SCT1/BP - 475w x 475d x 400h **CF/SCT2/BP** - 900w x 900d x 400h





Floor Standing Screens

Oases, Guardian, Park and Hush



Floor standing screens are an excellent way to break up working environments, maximising the functionality of the space and surroundings. A range of floor standing screens are available to segregate open areas into flexible work environments that can be reconfigured easily, as the requirement of the space changes. The acoustic properties of the panels support the reduction of noise pollution and transfer to other areas.



Contact Customer Services for more information

Oases Introduction

As workspaces evolve, there has been a rapid transition towards agile and hybrid working. This developing concept focusses on providing flexible environments for employees, allowing them to choose from a variety of settings according to the nature of what they are doing.

Oases' diverse range of flexible configurations offer modular solutions for single workspaces, one-to-one zones, instant dropdown points and soft seating for developing agile and focused workspaces.



Contact Customer Services for more information



Style A
Open Booth
1, 2, 3 or 4 Person Desking Booths
Seating Booth with 1, 2, 3 or 4 Sofas



Style B
Open Booth
1, 2, 3 or 4 Person Desking Booths
Seating Booth with 1, 2, 3 or 4 Sofas



Open Booth 2, 4, 6 or 8 Person Desking Booths Seating Booth with 2, 4, 6 or 8 Sofas



Style D
Open Booth
1 Person Desking Booth
Seating Booth with 1 Sofa



Style E
Open Booth
2 Person Desking Booth
Seating Booth with 2 Sofas



Style F
Open Booth
2 or 4 Person Desking Booths
Seating Booth with 2 or 4 Sofas



Style G Open Booth 3 Person Desking Booth Seating Booth with 3 Sofas



Style H
Open Booth
4 Person Desking Booth
Seating Booth with 4 Sofas



Style J Open Booth 2, 3, 4 or 5 Person Desking Booths



Style K Open Booth 2, 3, 4 or 5 Person Desking Booths



Style L Open Booth 3 Person Desking Booth





Agile Working Solutions

MFC: Metalwork: Fabric:

Available in Ash, Autumn Cherry, Beech, Chester Oak, English Walnut, Grey, Grey Nebraska Oak, Laurentii Wenge, Natural Nebraska Oak and White Add 0% for Silver, Black Graphite and White

Screens are fully upholstered with pinnable surface



OAS/MTVU



OAS/MTVU TV not included

Oases Mobile TV and Whiteboard Unit

- 4 week lead time.
 TV mounted by special hinged bracket.
 18mm panels for whiteboard surround.
 Whiteboard is 1180w x 890h.
 Accommodates power and cables within whiteboard cavity.
 Locking castors.
 TV not included (see below for compatible TV).

OAS/MTVU - 1305w x 510d x 1805h





UE50TU7020

TV for Oases Mobile TV and Whiteboard Unit

- Standard lead time. TV mounted by special hinged bracket.
- Samsung UE50TU7020, LED 50" Smark 4K Ultra HD TV.
- Elite price will be current market price.

UE50TU7020 - 50" TV

Guardian Floor Standing Screens

Fabric: Fully upholstered with and without base - See items for pricing groups

Fabric Groups: Group A: Camira Cara, Carlow and Xtreme

Group B: Camira Blazer Lite, Synergy, Blazer, Main Line Flax, Main Line Plus and Xtreme CS Group C: Camira Blazer Crib5, Synergy Crib5, Main Line Flax Crib5 and Main Line Plus Crib5



Guardian Straight Floor Standing Screens with Base

• 8 week lead time. • Composite panel / acoustic / fabric finish.

• Black painted or silver steel base.

 SCR/GUA11/18S/BB
 Black Painted Base
 1080w x 400d x 1800h

 SCR/GUA11/18S/SB
 Silver Steel Base
 1080w x 400d x 1800h





Fabric Finish



SCR/GUA11/18S



Fabric Finish

Guardian Straight Floor Standing Screens without Base

- To guarantee the stability of this product, pair with the below unit and contact customer services for further guidance.
- 8 week lead time. Composite panel / acoustic / fabric finish.

SCR/GUA11/18S - 1000w x 170d x 1800h



SCR/GUA11/18C60



Fabric Finish

Guardian 60 Degree Curved Floor Standing Screens without Base

- To guarantee the stability of this product, pair with the above unit and contact customer services for further guidance.
- 8 week lead time. Composite panel / acoustic / fabric finish.
- No base.

SCR/GUA11/18C60 - 170d x 1800h (1310 rad)



Fabric:

Fully upholstered with pinnable surface - See items for pricing groups



PAR/S



Fabric Finish

Park Single Small Acoustic Screen

• 6-10 week lead time. • Small acoustic panel with Oak support frame.

PAR/S - 990w x 290d x 1260h







Fabric Finish

Park Single Large Acoustic Screen

• 6-10 week lead time. • Large acoustic panel with Oak support frame.

PAR/L - 990w x 290d x 1660h



Park Fabric Finishes

• The 4 finishes below are available on the Park acoustic screens above.



Ochre (Melange)



Yellow (Melange)



Green (Melange)



Dark Green (Melange)

Hush Wall Mounted Acoustic Panels

Fabric:

Fully upholstered with pinnable surface - See items for pricing groups



HUS/WM



Fabric Finish

Hush Single Wall Mounted Acoustic Panel

- 6-10 week lead time. Reversible acoustic wall panels with timber centre.
- Fixing kit included for wall mounting.

HUS/WM - 590w x 590h



Hush Fabric Finishes

• The 5 finishes below are available on the Hush acoustic panels above.



Yellow - Orange



Green - Dark Green








Red - Cream

Grey - Cream

Modular Meeting, Bar and Coffee Tables and Meeting Additions



Collaboration and agile working environments are an important aspect of the modern workspace, where flexible ways of working drive business requirements. Elite's modular table portfolio provides flexible solutions with modular fliptop tables for transient meeting spaces. A wide range of coffee tables, varying in style, has been designed to compliment Elite's breakout seating creating a more cohesive environment.



Tilt Fliptop Tables

MFC: Available in Ash, Autumn Cherry, Beech, Chester Oak, English Walnut, Grey, Grey Nebraska Oak, Laurentii Wenge, Natural Nebraska Oak and White

Nanotech: Available in Black (3 Week Lead Time) - Nanotech on 25mm Desktops only

Available in Oak and Walnut (3 Week Lead Time) Veneer:

Edging:

Wenge, Black and Plywood Effect - Edging on 25mm White MFC and Black Nanotech only

Available in Silver, Black Graphite, White and Raw - Available in Blue, Coral, Green, Light Grey, Teal and Yellow (2 Week Lead Time) Metalwork:



Tilt Fliptop Rectangular Table

• 2 week lead time. • 25mm top panel. • Chevron leg frame.

• Folds via quick release lever. • Enables horizontal nesting of frames.

TIL18/7 - 1800w x 750d x 755h **TIL15/7** - 1500w x 750d x 755h **TIL12/7** - 1200w x 750d x 755h

TIL18/6 - 1800w x 600d x 755h **TIL15/6** - 1500w x 600d x 755h TIL12/6 - 1200w x 600d x 755h









Tilt Fliptop Modesty Panel Option

- 2 week lead time. Can be retro-fitted.
- Folds into vertical position when the release lever is activated.

TIL/MP18 - 1400w x 300h **TIL/MP15** - 1100w x 300h **TIL/MP12** - 800w x 300h



Tilt Table Link Plate

- Standard lead time. Table tops are pre-drilled for ease of fitting.
- The red markers below indicate the pre-drilled positions on the above tables.

FTLP







600d Rectangular Table

Fliptop Tables

Available in Ash, Autumn Cherry, Beech, Chester Oak, English Walnut, Grey, Grey Nebraska Oak, Laurentii Wenge, Natural Nebraska Oak and White Available in Black (3 Week Lead Time) - Nanotech on 25mm Desktops only
Available in Oak and Walnut (3 Week Lead Time) MFC:

Nanotech:

Veneer:

Edging: Metalwork: Wenge, Black and Plywood Effect - Edging on 25mm White MFC and Black Nanotech only Available in Silver



Fliptop Rectangular Table

Standard lead time.
25mm top panel.
Silver tubular upright and cross frame.
Brushed aluminium support feet.
Heavy duty release and flip mechanism.
2x lockable castors.
Available in Silver RAL 9006 only.

FTT16 - 1600w x 800d x 740h FTT14 - 1400w x 800d x 740h FTT12 - 1200w x 800d x 740





Fliptop Circular Table

- \bullet Standard lead time. $\,\bullet$ 25mm top panel. $\,\bullet$ Silver tubular upright and cross frame.
- Brushed aluminium support feet.
 Heavy duty release and flip mechanism.
 Protective glides.
 Available in Silver RAL 9006 only.

FTT08C - 800w (dia) x 740h

Fliptop and Folding Tables

MFC: Available in Ash, Autumn Cherry, Beech, Chester Oak, English Walnut, Grey, Grey Nebraska Oak, Laurentii Wenge, Natural Nebraska Oak and White

Nanotech: Available in Black (3 Week Lead Time) - Nanotech on 25mm Desktops only

Available in Oak and Walnut (3 Week Lead Time) Veneer:

Edging: Wenge, Black and Plywood Effect - Edging on 25mm White MFC and Black Nanotech only

Available in Silver Metalwork:



Fliptop Semi-circular Table

- Standard lead time. 25mm top panel. Silver tubular upright and cross frame.
- Brushed aluminium support feet.
 Heavy duty release and flip mechanism.
 2x lockable castors.
 Available in Silver RAL 9006 only.

FTT16SC - 1600w (dia) x 800d x 725h



FTLP

Tilt Table Link Plate

- 2 week lead time. Table tops are pre-drilled for ease of fitting.
- The red markers below indicate the pre-drilled positions on the above tables.

FTLP





Rectangular Table



Semi-circular Table



Folding Rectangular Table

- Standard lead time. 25mm top panel. 30mm diameter leg frames. Folded height 130mm.
- Adjustable feet for levelling purposes. Available in Silver RAL 9006 only.

Straight Leg -1800w x 800d x 735h FT16 Straight Leg -1600w x 800d x 735h Straight Leg -FT14 1400w x 800d x 735h FT12 Straight Leg 1200w x 800d x 735h



Training Tables

MFC: Available in Ash, Autumn Cherry, Beech, Chester Oak, English Walnut, Grey, Grey Nebraska Oak, Laurentii Wenge, Natural Nebraska Oak and White

Nanotech: Available in Black (3 Week Lead Time) - Nanotech on 25mm Desktops only

Veneer: Available in Oak and Walnut (3 Week Lead Time)

Edging: Wenge, Black and Plywood Effect - Edging on 25mm White MFC and Black Nanotech only

Metalwork: Available in Silver, Black Graphite, White, Chrome Effect and Raw - Available in Blue, Coral, Green, Light Grey, Teal and Yellow (2 Week Lead Time)



Rectangular Training Table

• Standard lead time. • 25mm top panel. • Welded underframe on 40mm diameter tubular legs.

• Adjustable feet for levelling purposes.

 TR18
 - 1800w x 800d x 740h (Space between legs: 1682w and 682d)

 TR16
 - 1600w x 800d x 740h (Space between legs: 1482w and 682d)

 TR14
 - 1400w x 800d x 740h (Space between legs: 1282w and 682d)

 TR12
 - 1200w x 800d x 740h (Space between legs: 1082w and 682d)

 TR10
 - 1000w x 800d x 740h (Space between legs: 882w and 682d)

 TR08
 - 800w x 800d x 740h (Space between legs: 682w and 682d)

 TR18/6
 1800w x 600d x 740h (Space between legs: 1682w and 482d)

 TR16/6
 1600w x 600d x 740h (Space between legs: 1482w and 482d)

 TR14/6
 1400w x 600d x 740h (Space between legs: 1282w and 482d)

 TR10/6
 1200w x 600d x 740h (Space between legs: 1082w and 482d)

 TR08/6
 800w x 600d x 740h (Space between legs: 682w and 482d)



Semi-circular Training Table

- Standard lead time. 25mm top panel. Welded underframe on 40mm diameter tubular legs.
- Adjustable feet for levelling purposes.

TSC16 - 1600w x 800d x 740h (Space between legs: 1477w, 782w and 654d)



Trapezoidal Training Table

- Standard lead time. 25mm top panel. Welded underframe on 40mm diameter tubular legs.
- Angled ends are 800mm wide. Adjustable feet for levelling purposes

TT16 - 1600w x 690d x 740h (Space between legs: 1477w, 782w and 654d)
TT14 - 1400w x 690d x 740h (Space between legs: 1277w, 782w and 654d)

Training Tables

MFC: Available in Ash, Autumn Cherry, Beech, Chester Oak, English Walnut, Grey, Grey Nebraska Oak, Laurentii Wenge, Natural Nebraska Oak and White

Nanotech: Available in Black (3 Week Lead Time) - Nanotech on 25mm Desktops only

Veneer: Available in Oak and Walnut (3 Week Lead Time)

Edging: Wenge, Black and Plywood Effect - Edging on 25mm White MFC and Black Nanotech only

Metalwork: Available in Silver, Black Graphite, White, Chrome Effect and Raw - Available in Blue, Coral, Green, Light Grey, Teal and Yellow (2 Week Lead Time)



Rectangular Training Table with Square Legs

- Standard lead time. 25mm top panel. Welded underframe on 35mm x 35mm square legs.
- Adjustable feet for levelling purposes.

 TRSQ18
 - 1800w x 800d x 740h (Space between legs: 1685w and 682d)

 TRSQ16
 - 1600w x 800d x 740h (Space between legs: 1485w and 682d)

 TRSQ14
 - 1400w x 800d x 740h (Space between legs: 1285w and 682d)

 TRSQ19
 - 1200w x 800d x 740h (Space between legs: 1085w and 682d)

 TRSQ10
 - 1000w x 800d x 740h (Space between legs: 885w and 682d)

 TRSQ08
 - 800w x 800d x 740h (Space between legs: 685w and 682d)

 TRSQ18/6
 1800w x 600d x 740h (Space between legs: 1685w and 482d)

 TRSQ16/6
 1600w x 600d x 740h (Space between legs: 1485w and 482d)

 TRSQ14/6
 1400w x 600d x 740h (Space between legs: 1285w and 482d)

 TRSQ12/6
 1200w x 600d x 740h (Space between legs: 1085w and 482d)

 TRSQ10/6
 1000w x 600d x 740h (Space between legs: 885w and 482d)


 TRSQ08/6
 800w x 600d x 740h (Space between legs: 685w and 482d)



Semi-circular Training Table with Square Legs

- Standard lead time. 25mm top panel. Welded underframe on 35mm x 35mm square legs.
- Adjustable feet for levelling purposes.

TSCSQ16 - 1600w x 800d x 740h (Space between legs: 1480w, 785w and 657d)



Trapezoidal Training Table with Square Legs

- Standard lead time. 25mm top panel. Welded underframe on 35mm x 35mm square legs.
- Angled ends are 800mm wide. Adjustable feet for levelling purposes.

TTSQ16 - 1600w x 690d x 740h (Space between legs: 1480w, 785w and 657d) **TTSQ14** - 1400w x 690d x 740h (Space between legs: 1280w, 785w and 657d)



Vista Tables

Available in Ash, Autumn Cherry, Beech, Chester Oak, English Walnut, Grey, Grey Nebraska Oak, Laurentii Wenge, Natural Nebraska Oak and White Available in Black (3 Week Lead Time) - Nanotech on 25mm Desktops only MFC:

Nanotech:

Veneer: Available in Oak and Walnut (3 Week Lead Time)

Wenge, Black and Plywood Effect - Edging on 25mm White MFC and Black Nanotech only Available in Brushed Aluminium Edging: Metalwork:



Vista Rectangular Training Table

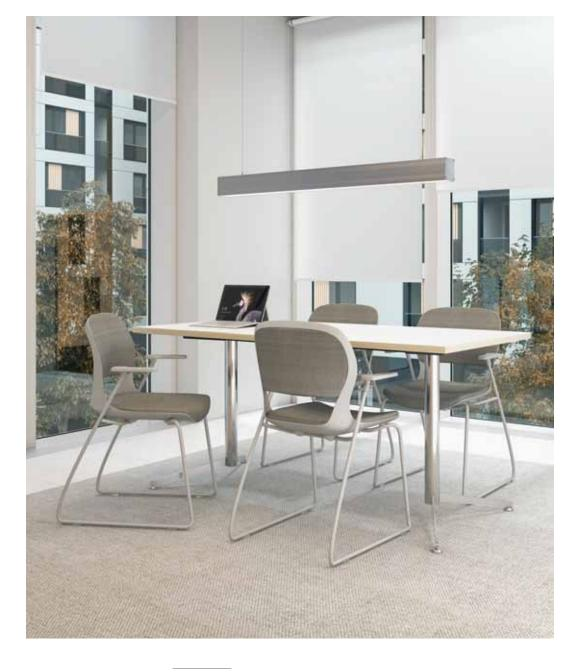
• Standard lead time. • 25mm top panel.

Brushed aluminium chevron leg frames supported by black steel subframe.
Adjustable feet for levelling purposes.

VISR18/9 - 1800w x 900d x 750h **VISR16/9** - 1600w x 900d x 750h 1400w x 900d x 750h VISR14/9 -**VISR12/9** - 1200w x 900d x 750h

VISR18/8 - 1800w x 800d x 750h **VISR16/8** - 1600w x 800d x 750h VISR14/8 - 1400w x 800d x 750h VISR12/8 - 1200w x 800d x 750h

 $VISR18/7 - 1800w \times 700d \times 750h$ **VISR16/7** - 1600w x 700d x 750h **VISR14/7** - 1400w x 700d x 750h VISR12/7 - 1200w x 700d x 750h



Piazza Tables

MDF:

Available in White with undercut edge



Piazza Rectangular Meeting Table

- 3 week lead time. 30mm top panel. Solid ash square legs with protective glides.
- White epoxy powder coated leg plates.

PIA/REC16/09... - 1600w x 900d x 725h

Finishes: Ash (.../ASL) Legs

Add surcharge for Stained Walnut (.../WAL), Stained Espresso (.../ESL), Stained Wenge (.../WEL),

Stained Black (.../BKL) and White (.../WHL) Legs



Piazza Square Meeting Table

• 3 week lead time. • 30mm top panel. • Solid ash square legs with protective glides.

• White epoxy powder coated leg plates.

PIA/SQR09... - 900w x 900d x 725h

Finishes:

Ash (.../ASL) Legs
Add surcharge for Stained Walnut (.../WAL), Stained Espresso (.../ESL), Stained Wenge (.../WEL),
Stained Black (.../BKL) and White (.../WHL) Legs



Piazza Circular Meeting Table

• 3 week lead time. • 30mm top panel. • Solid ash square legs with protective glides.

• White epoxy powder coated leg plates.

 PIA/CIR12...
 1200w (dia) x 725h

 PIA/CIR10...
 1000w (dia) x 725h

 PIA/CIR08...
 800w (dia) x 725h

Finishes: Ash (.../ASL) Legs

Add surcharge for Stained Walnut (.../WAL), Stained Espresso (.../ESL), Stained Wenge (.../WEL), Stained Black (.../BKL) and White (.../WHL) Legs



Tondo Tables

MDF:

Available in White with undercut edge



Tondo Rectangular Meeting Table

- 3 week lead time. 30mm top panel. Solid beech round legs with protective glides.
- White epoxy powder coated leg plates.

TON/REC16/09... - 1600w x 900d x 720h

Finishes: Beech (.../BEL) Legs

Add surcharge for Stained Walnut (.../WAL), Stained Espresso (.../ESL), Stained Wenge (.../WEL),

Stained Black (.../BKL) and White (.../WHL) Legs



Tondo Square Meeting Table

- 3 week lead time. 30mm top panel. Solid beech round legs with protective glides.
- White epoxy powder coated leg plates.

TON/SQR09... - 900w x 900d x 720h

Finishes:

Beech (.../BEL) Legs Add surcharge for Stained Walnut (.../WAL), Stained Espresso (.../ESL), Stained Wenge (.../WEL), Stained Black (.../BKL) and White (.../WHL) Legs



Tondo Circular Meeting Table

- 3 week lead time. 30mm top panel. Solid beech round legs with protective glides.
- White epoxy powder coated leg plates.

 TON/CIR12...
 1200w (dia) x 720h

 TON/CIR10...
 1000w (dia) x 720h

 TON/CIR08...
 800w (dia) x 720h

Finishes: Beech (.../BEL) Legs

Add surcharge for Stained Walnut (.../WAL), Stained Espresso (.../ESL), Stained Wenge (.../WEL), Stained Black (.../BKL) and White (.../WHL) Legs



Meeting Tables

MFC: Available in Ash, Autumn Cherry, Beech, Chester Oak, English Walnut, Grey, Grey Nebraska Oak, Laurentii Wenge, Natural Nebraska Oak and White

Nanotech: Available in Black (3 Week Lead Time) - Nanotech on 25mm Desktops only

Veneer: Available in Oak and Walnut (3 Week Lead Time)

Edging: Wenge, Black and Plywood Effect - Edging on 25mm White MFC and Black Nanotech only

Metalwork: MT01..., MT02..., MT03... and MT04...: Available in Silver, Black Graphite and White

Available in Blue, Coral, Green, Light Grey, Teal and Yellow (2 Week Lead Time)



Square / Circular Meeting Table

- Standard lead time. 25mm top panel. Wire managed base, 80mm aperture, located within the column.
- 100mm square column. Heavy duty weighted 505mm square x 15mm deep base.
- Levelling feet.

 MT01/SQR10
 Square Top
 1000w x 1000d x 740h

 MT01/SQR08
 Square Top
 800w x 800d x 740h

 MT01/CIR12
 Circular Top
 1200w (dia) x 740h

 MT01/CIR08
 Circular Top
 1000w (dia) x 740h

 MT01/CIR08
 Circular Top
 800w (dia) x 740h



Square / Circular Meeting Table

- Standard lead time. 25mm top panel. 80mm diameter column.
- 500mm square x 5mm deep base.

MT02/SQR08 - Square Top - 800w x 800d x 740h **MT02/SQR06** - Square Top - 600w x 600d x 740h

 MT02/CIR10
 Circular Top
 1000w (dia) x 740h

 MT02/CIR08
 Circular Top
 800w (dia) x 740h

 MT02/CIR06
 Circular Top
 600w (dia) x 740h



Square / Circular Meeting Table

- Standard lead time. 25mm top panel. 80mm diameter column.
- 600mm diameter x 5mm deep base.

 MT03/SQR08
 Square Top
 800w x 800d x 740h

 MT03/SQR06
 Square Top
 600w x 600d x 740h

 MT03/CIR10
 Circular Top Circular Top



Square / Circular Meeting Table

- Standard lead time. 25mm top panel. 120mm diameter column.
- Heavy duty weighted 685mm diameter domed base with rolled edge.

 MT04/SQR10
 Square Top
 1000w x 1000d x 740h

 MT04/SQR08
 Square Top
 800w x 800d x 740h

 MT04/CIR12
 Circular Top
 1200w (dia) x 740h

 MT04/CIR08
 Circular Top
 1000w (dia) x 740h

 MT04/CIR08
 Circular Top
 800w (dia) x 740h

Meeting Tables

Metalwork:

MFC: Available in Ash, Autumn Cherry, Beech, Chester Oak, English Walnut, Grey, Grey Nebraska Oak, Laurentii Wenge, Natural Nebraska Oak and White

Nanotech: Available in Black (3 Week Lead Time) - Nanotech on 25mm Desktops only

Veneer: Available in Oak and Walnut (3 Week Lead Time)

Edging: Wenge, Black and Plywood Effect - Edging on 25mm White MFC and Black Nanotech only

MT05...: Available in Chrome

MT06..., MT07... and MT08...: Available in Silver, Black Graphite and White Available in Blue, Coral, Green, Light Grey, Teal and Yellow (2 Week Lead Time)



Square / Circular Chrome Trumpet Based Meeting Table

- Standard lead time. 25mm top panel. 60mm diameter column.
- Weighted 490mm diameter trumpet base. Protective feet.
- Available in Chrome only.

 MT05/SQR08
 Square Top
 800w x 800d x 725h

 MT05/SQR06
 Square Top
 600w x 600d x 725h

 MT05/CIR10
 Circular Top
 1000w (dia) x 725h

 MT05/CIR08
 Circular Top
 800w (dia) x 725h

 MT05/CIR06
 Circular Top
 600w (dia) x 725h



Square / Circular Pyramid Based Meeting Table

- Standard lead time. 25mm top panel. 60mm diameter column.
- 490mm square x 8mm deep pyramid base. Levelling feet.

MT06/SQR08 - Square Top - 800w x 800d x 725h **MT06/SQR06** - Square Top - 600w x 600d x 725h

 MT06/CIR10
 Circular Top
 1000w (dia) x 725h

 MT06/CIR08
 Circular Top
 800w (dia) x 725h

 MT06/CIR06
 Circular Top
 600w (dia) x 725h



Square / Circular Trumpet Based Meeting Table

- Standard lead time. 25mm top panel. 60mm diameter column.
- Weighted 470mm diameter x 5mm deep base.
 Protective feet.

MT07/SQR08 - Square Top - 800w x 800d x 725h **MT07/SQR06** - Square Top - 600w x 600d x 725h

 MT07/CIR10
 Circular Top
 1000w (dia) x 725h

 MT07/CIR08
 Circular Top
 800w (dia) x 725h

 MT07/CIR06
 Circular Top
 600w (dia) x 725h



Square / Circular Trumpet Based Meeting Table

- Standard lead time. 25mm top panel. 50mm diameter column.
- Weighted 480mm diameter trumpet base. Levelling feet.

MT08/SQR08 - Square Top - 800w x 800d x 725h **MT08/SQR06** - Square Top - 600w x 600d x 725h

 MT08/CIR10
 Circular Top
 1000w (dia) x 725h

 MT08/CIR06
 Circular Top
 800w (dia) x 725h

 MT08/CIR06
 Circular Top
 600w (dia) x 725h

Meeting Tables

Available in Ash, Autumn Cherry, Beech, Chester Oak, English Walnut, Grey, Grey Nebraska Oak, Laurentii Wenge, Natural Nebraska Oak and White MFC:

Nanotech: Available in Black (3 Week Lead Time) - Nanotech on 25mm Desktops only

Available in Oak and Walnut (3 Week Lead Time) Veneer:

Edging: Wenge, Black and Plywood Effect - Edging on 25mm White MFC and Black Nanotech only MT09HA... and MT10HA...: Available in Silver and White

Metalwork:



Circular Sit / Stand Meeting Table

• Standard lead time. • 25mm top panel. • 725mm-1050mm height adjustment. • 95mm diameter gas lift column.

Heavy duty weighted 675mm diameter domed base with rolled edge.

Available in Silver RAL 9006 or White RAL 9003 only.

 MT09HA/CIR12...
 Circular Top
 1200w (dia) x 725-1050h

 MT09HA/CIR10...
 Circular Top
 1000w (dia) x 725-1050h

Finishes: Silver (no suffix) and White (.../W)



Circular Mobile Sit / Stand Meeting Table

• Standard lead time. • 25mm top panel. • 725mm-1050mm height adjustment. • 95mm diameter gas lift column.

 \bullet Mobile 920mm diameter four-legged base with locking castors.

• Available in Silver RAL 9006 or White RAL 9003 only.

 MT10HA/CIR12...
 Circular Top
 1200w (dia) x 725-1050h

 MT10HA/CIR10...
 Circular Top
 1000w (dia) x 725-1050h

Finishes: Silver (no suffix) and White (.../W)



Meeting Tables

MFC: Available in Ash, Autumn Cherry, Beech, Chester Oak, English Walnut, Grey, Grey Nebraska Oak, Laurentii Wenge, Natural Nebraska Oak and White

Nanotech: Available in Black (3 Week Lead Time) - Nanotech on 25mm Desktops only

Veneer: Available in Oak and Walnut (3 Week Lead Time)

Edging: Wenge, Black and Plywood Effect - Edging on 25mm White MFC and Black Nanotech only

Metalwork: MT11... and MT12...: Available in Chrome

CTB...: Polished Base - Add surcharge for Black Base

MT13...: Available in Silver, Black Graphite and White - Available in Blue, Coral, Green, Light Grey, Teal and Yellow (2 Week Lead Time)



Square / Circular Meeting Table for Cascara and Myla

• Standard lead time. • 25mm top panel. • 50mm diameter column.

• 655mm four-star base. • Available in Chrome only.

• Complements Cascara and Myla seating range (See the Elite Seating Guide).

 MT11/SQR10 NT11/SQR08
 - Square Top Sq



Canterbury Square / Circular Meeting Table

• Standard lead time. • 25mm top panel. • Polished or black aluminium four-star base.

Complements Tempo, Elipsa, Cascara, Myla and Luma seating ranges
 (See the Elite Seating Cuida)

(See the Elite Seating Guide).

 CTB/SQR10/7...
 Square Top
 1000w x 1000d x 750h

 CTB/SQR08/7...
 Square Top
 800w x 800d x 750h

CTB/CIR10/7... - Circular Top - 1000w (dia) x 750h **CTB/CIR08/7...** - Circular Top - 800w (dia) x 750h

Finishes: Polished Base (.../P4S)

Add surcharge for a Black Base (.../B4S)



Square / Circular Meeting Table

• Standard lead time. • 25mm top panel. • 50mm diameter column.

• 680mm four-star base. • Levelling feet. • Available in Chrome only.

 MT12/SQR10
 Square Top
 1000w x 1000d x 725h

 MT12/SQR08
 Square Top
 800w x 800d x 725h

 MT12/CIR10
 - Circular Top - 1000w (dia) x 725h

 MT12/CIR08
 - Circular Top - 800w (dia) x 725h



Circular Meeting Table

• Standard lead time. • 25mm top panel. • 60mm diameter post legs.

• Fully welded four-legged frame. • Levelling feet.

MT13/CIR15 - Circular Top - 1500w (dia) x 725h

Bar Tables

MFC: Nanotech: Veneer: Available in Ash, Autumn Cherry, Beech, Chester Oak, English Walnut, Grey, Grey Nebraska Oak, Laurentii Wenge, Natural Nebraska Oak and White

Available in Black (3 Week Lead Time) - Nanotech on 25mm Desktops only

er: Available in Oak and Walnut (3 Week Lead Time)

Edging: Wenge, Black and Plywood Effect - Edging on 25mm White MFC and Black Nanotech only

Metalwork: BT02..., BT03... and BT06...: Available in Silver, Black Graphite and White

BT02..., BT03... and BT06...: Available in Silver, Black Graphite and White Available in Blue, Coral, Green, Light Grey, Teal and Yellow (2 Week Lead Time)

BT05...: Available in Chrome



Square Bar Table

- Standard lead time. 25mm top panel. 80mm diameter column.
- 500mm square x 5mm deep base.

BT02/SQR08 - Square Top - 800w x 800d x 1100h **BT02/SQR06** - Square Top - 600w x 600d x 1100h



Circular Top

Circular Bar Table

- Standard lead time. 25mm top panel. 80mm diameter column.
- 600mm diameter x 5mm deep base.

 BT03/CIR08
 - Circular Top - 800w (dia) x 1100h

 BT03/CIR06
 - Circular Top - 600w (dia) x 1100h



Square / Circular Trumpet Based Bar Table

- Standard lead time. 25mm top panel. 60mm diameter column.
- Weighted 490mm circular base. Protective feet. Available in Chrome only.

BT05/SQR06 - Square Top - 600w x 600d x 1095h

BT05/CIR06 - Circular Top - 600w (dia) x 1095h



Square and Circular Top

Square / Circular Pyramid Based Bar Table

- Standard lead time. 25mm top panel. 60mm diameter column.
- 475mm square x 8mm deep pyramid base. Levelling feet.

BT06/SQR06 - Square Top - 600w x 600d x 1095h

BT06/CIR06 - Circular Top - 600w (dia) x 1095h

Bar Tables

Available in Ash, Autumn Cherry, Beech, Chester Oak, English Walnut, Grey, Grey Nebraska Oak, Laurentii Wenge, Natural Nebraska Oak and White Available in Black (3 Week Lead Time) - Nanotech on 25mm Desktops only MFC:

Nanotech:

Available in Oak and Walnut (3 Week Lead Time) Veneer:

Edging: Metalwork:

Wenge, Black and Plywood Effect - Edging on 25mm White MFC and Black Nanotech only

BT07... and BT08...: Available in Silver, Black Graphite and White - Available in Blue, Coral, Green, Light Grey, Teal and Yellow (2 Week Lead Time)



Square / Circular Bar Table

• Standard lead time. • 25mm top panel. • 60mm diameter column.

• Weighted 470mm diameter x 5mm deep base. • Protective feet.

BT07/SQR06 - Square Top - 600w x 600d x 1095h

BT07/CIR06 - Circular Top - 600w (dia) x 1095h



Square and Circular Top

Square / Circular Bar Table

• Standard lead time. • 25mm top panel. • 50mm diameter column.

• Weighted 480mm diameter trumpet base. • Levelling feet.

BT08/SQR06 - Square Top - 600w x 600d x 1095h

BT08/CIR06 - Circular Top - 600w (dia) x 1095h



Coffee Tables

MFC: Available in Ash, Autumn Cherry, Beech, Chester Oak, English Walnut, Grey, Grey Nebraska Oak, Laurentii Wenge, Natural Nebraska Oak and White

Nanotech: Available in Black (3 Week Lead Time) - Nanotech on 25mm Desktops only

Available in Oak and Walnut (3 Week Lead Time) Veneer:

Edging:

Wenge, Black and Plywood Effect - Edging on 25mm White MFC and Black Nanotech only

CT02... and CT03...: Available in Silver, Black Graphite and White - Available in Blue, Coral, Green, Light Grey, Teal and Yellow (2 Week Lead Time) Metalwork:

CT11... and CT12...: Available in Chrome



Square Coffee Table

- Standard lead time. 25mm top panel. 80mm diameter column.
- 500mm square x 5mm deep base.

 CT02/SQR10
 Square Top
 1000w x 1000d x 425h

 CT02/SQR08
 Square Top
 800w x 800d x 425h



Circular Coffee Table

- Standard lead time. 25mm top panel. 80mm diameter column.
- 600mm diameter x 5mm deep base.

CT03/CIR10 - Circular Top - 1000w (dia) x 425h **CT03/CIR08** - Circular Top - 800w (dia) x 425h



Squircle / Circular Coffee Table for Cascara and Myla

- Standard lead time. 25mm top panel. 50mm diameter column.
- 655mm four-star base. Available in Chrome only.
- Complements Cascara and Myla seating range (See the Elite Seating Guide).

CT11/SQC08 - Squircle Top - 800w x 800d x 425h CT11/SQC06 - Squircle Top - 600w x 600d x 425h

CT11/CIR08 - Circular Top - 800w (dia) x 425h



Squircle / Circular Coffee Table

- Standard lead time.
 25mm top panel.
 50mm diameter column.
 680mm four-star base.
 Levelling feet.
 Available in Chrome only.

CT12/SQC08 - Squircle Top - 800w x 800d x 425h CT12/SQC06 - Squircle Top - 600w x 600d x 425h

CT12/CIR08 - Circular Top - 800w (dia) x 425h

Coffee Tables

MFC: Available in Ash, Autumn Cherry, Beech, Chester Oak, English Walnut, Grey, Grey Nebraska Oak, Laurentii Wenge, Natural Nebraska Oak and White

Nanotech: Available in Black (3 Week Lead Time) - Nanotech on 25mm Desktops only

Available in Oak and Walnut (3 Week Lead Time) Veneer:

Edging:

Wenge, Black and Plywood Effect - Edging on 25mm White MFC and Black Nanotech only

ESC...: Available in Silver, Black Graphite and White - Available in Blue, Coral, Green, Light Grey, Teal and Yellow (2 Week Lead Time) Metalwork:

CTB...: Polished Base - Add surcharge for a Black Base



Squircle / Circular Coffee Table for Escape

- Standard lead time.
 25mm top panel.
 12mm chromed wire sled base.
 Chrome as standard.
- Complements Escape seating range.

ESCSCT - Squircle Top - 600w x 600d x 415h

ESCCCT - Circular Top - 700w (dia) x 415h



Canterbury Squircle / Circular Coffee Table

• Standard lead time. • 25mm top panel. • Polished or black aluminium four-star base.

• Complements Tempo, Elipsa, Cascara, Myla and Luma seating ranges.

CTB/SQC08/5... - Squircle Top - 800w x 800d x 500h CTB/SQC06/5... - Squircle Top - 600w x 600d x 500h

CTB/CIR08/5... - Circular Top - 800w (dia) x 500h

 CTB/SQC08/4...
 Squircle Top
 800w x 800d x 400h

 CTB/SQC06/4...
 Squircle Top
 600w x 600d x 400h

CTB/CIR08/4... - Circular Top - 800w (dia) x 400h

Finishes: Polished Base (.../P4S)

Add surcharge for a Black Base (.../B4S)



Coffee Tables

MFC: Available in Ash, Autumn Cherry, Beech, Chester Oak, English Walnut, Grey, Grey Nebraska Oak, Laurentii Wenge, Natural Nebraska Oak and White

Nanotech: Available in Black (3 Week Lead Time) - Nanotech on 25mm Desktops only

Available in Oak and Walnut (3 Week Lead Time) Veneer:

Wenge, Black and Plywood Effect - Edging on 25mm White MFC and Black Nanotech only **Edging:** Metalwork:

EVOP... and ELL...: Detailed below



EVOPRCT

Rectangular / Square Coffee Table for Evo Plus

• 25mm top panel. • Chromed legs.

• Complements Evo Plus seating range (See the Elite Seating Guide).

EVOPSCTL... - Square Top - 700w x 700d x 405h EVOPSCT... - 550w x 550d x 405h Square Top EVOPRCT...



EVOPRCT/CFL/SF

Square and Rectangular Top

For Standard Leg

Chrome Effect (no suffix)

Add surcharge for Silver (.../SF), Black Graphite (.../BGF), White (.../WF), Black Chrome (.../BCF), Black (.../BF), Blue (.../BUF), Coral (.../CRF), Green (.../GNF), Light Grey (.../LGF),

Teal (.../TLF) and Yellow (.../YEF)

For Cubeform Leg

Add surcharge for Silver (.../CFL/SF), Black Graphite (.../CFL/BGF), White (.../CFL/WF), Chrome Effect (.../CFL/CF), Black (.../CFL/BF), Blue (.../BUF), Coral (.../CFL/CRF), Green (.../CFL/GNF), Light Grey (.../CFL/LGF), Teal (.../CFL/TLF) and Yellow (.../CFL/YEF)





Rectangular / Square Coffee Table for Ella

• Standard lead time. • 25mm top panel. • 5mm steel sled legs.

• Chrome effect paint as standard. • Epoxy powder coated finish.

• Complements Ella seating range (See the Elite Seating Guide).

ELLSCTL... - Square Top - 800w x 800d x 405h ELLSCT... - Square Top - 550w x 550d x 405h
 ELLRCTL...
 Rectangular Top
 1200w x 550d x 405h

 ELLRCT...
 Rectangular Top
 800w x 550d x 405h

Finishes: Chrome Effect (no suffix)

Add surcharge for Silver (.../SF), Black Graphite (.../BGF), White (.../WF), Black (.../BF), Blue (.../BUF),

Coral (.../CRF), Green (.../GNF), Light Grey (.../LGF), Teal (.../TLF) and Yellow (.../YEF)

Coffee Tables

MFC: Nanotech: Edging: Metalwork: Available in Ash, Autumn Cherry, Beech, Chester Oak, English Walnut, Grey, Grey Nebraska Oak, Laurentii Wenge, Natural Nebraska Oak and White

Available in Black (3 Week Lead Time) - Nanotech on 25mm Desktops only
Wenge, Black and Plywood Effect - Edging on 25mm White MFC and Black Nanotech only

Available in Silver, Black Graphite, White and Raw - Available in Blue, Coral, Green, Light Grey, Teal and Yellow (2 Week Lead Time)



Cubeform Rectangular Coffee Table

• Standard lead times. • 25mm top panel.

CF/RCT1 - 900w x 475d x 400h



Square Top

Cubeform Square Coffee Table

• Standard lead times. • 25mm top panel.

CF/SCT1 - 475w x 475d x 400h **CF/SCT2** - 900w x 900d x 400h



Cubeform Rectangular Coffee Table with Base Panel

• Standard lead times. • 25mm top panel and 18mm base panel.

CF/RCT1/BP - 900w x 475d x 400h



Rectangular Top

CF/SCT2/BP

Square Top

Cubeform Square Coffee Table with Base Panel

• Standard lead times. • 25mm top panel and 18mm base panel.

CF/SCT1/BP - 475w x 475d x 400h **CF/SCT2/BP** - 900w x 900d x 400h



Coffee Tables

Nanotech:

MFC:

Available in Ash, Autumn Cherry, Beech, Chester Oak, English Walnut, Grey, Grey Nebraska Oak, Laurentii Wenge, Natural Nebraska Oak and White

Available in Black (3 Week Lead Time) - Nanotech on 25mm Desktops only

Available in Oak and Walnut (3 Week Lead Time) Veneer:

Wenge, Black and Plywood Effect - Edging on 25mm White MFC and Black Nanotech only SCT800, CCT750L and TCT900: Available in Silver, Black Graphite, White and Chrome Effect Edging: Metalwork:

Available in Blue, Coral, Green, Light Grey, Teal and Yellow (2 Week Lead Time)



Rectangular Panel Ended Coffee Table

- Standard lead time.
 25mm top panel.
 25mm panel end base.
 Middle support panel.

RCT900 - Rectangular Top - 900w x 530d x 385h



Circular Coffee Table

• Standard lead time. • 25mm top panel. • 25mm panelled cross base.

CCT750 - Circular Top - 750w (dia) x 400h



Squircle / Circular / Triangular Coffee Table

- Standard lead time. 25mm top panel. Squircle and circular table has 4 tapered legs.
- Triangular table has 3 tapered legs.

- Squircle Top - 800w x 800d x 400h

CCT750L - Circular Top - 750w (dia) x 400h - Triangular Top - 900w (dia) x 400h TCT900





Squircle, Circular and Triangular Top

Coffee Tables

MFC: Available in Ash, Autumn Cherry, Beech, Chester Oak, English Walnut, Grey, Grey Nebraska Oak, Laurentii Wenge, Natural Nebraska Oak and White

Nanotech: Available in Black (3 Week Lead Time) - Nanotech on 25mm Desktops only

Available in Oak and Walnut (3 Week Lead Time) Veneer:

Wenge, Black and Plywood Effect - Edging on 25mm White MFC and Black Nanotech only Edging:



Henley Squircle / Circular Coffee Table

Standard lead time.
25mm top panel.
Wooden 4 star pyramid base.
Available at 500h and 400h.
Complements Elipsa, Cascara, Myla and Luma seating ranges

(See the Elite Seating Guide).

HEN/SQC08/5... - Squircle Top - 800w x 800d x 500h **HEN/SQC06/5...** - Squircle Top - 600w x 600d x 500h

HEN/CIR08/5... - Circular Top - 800w (dia) x 500h **HEN/CIR06/5...** - Circular Top - 600w (dia) x 500h

HEN/SQC08/4... - Squircle Top - 800w x 800d x 400h **HEN/SQC06/4...** - Squircle Top - 600w x 600d x 400h

 HEN/CIR08/4...
 Circular Top
 800w (dia) x 400h

 HEN/CIR06/4...
 Circular Top
 600w (dia) x 400h

Ash (.../ASL) Legs Finishes:

Add surcharge for Stained Walnut (.../WAL), Stained Espresso (.../ESL), Stained Wenge (.../WEL), Stained Black (.../BKL) and White (.../WHL) Legs



Coffee Tables

MFC: Available in Ash, Autumn Cherry, Beech, Chester Oak, English Walnut, Grey, Grey Nebraska Oak, Laurentii Wenge, Natural Nebraska Oak and White

Nanotech: Available in Black (3 Week Lead Time) - Nanotech on 25mm Desktops only

Available in Oak and Walnut (3 Week Lead Time) Veneer:

Wenge, Black and Plywood Effect - Edging on 25mm White MFC and Black Nanotech only **Edging:**

GCT...: Detailed below Metalwork:



Oxford Rounded Rectangular Coffee Table

• 3 week lead time. • 25mm top panel. • Below finishes apply to whole unit on veneered items.

• Complements Kouch seating range.

OXFRCT... - Rounded Rectangular Top - 1100w x 700d x 330h

Finishes: Beech (.../BEL) Legs

Add surcharge for Stained Walnut (.../WAL), Stained Espresso (.../ESL), Stained Wenge (.../WEL), Stained Black (.../BKL) and White (.../WHL) Legs



Cambridge Circular Coffee Table

• 3 week lead time. • 25mm top panel. • Below finishes apply to whole unit on veneered items.

• Complements Kouch seating range.

CBGCCT... - Circular Top - 600w (dia) x 400h

Finishes: Beech (.../BEL) Legs

Add surcharge for Stained Walnut (.../WAL), Stained Espresso (.../ESL), Stained Wenge (.../WEL),

Stained Black (.../BKL) and White (.../WHL) Legs



GCT9



Clear Glass Rectangular Coffee Table

• Standard lead time. • 10mm polished toughened glass. • Brushed steel and silver rod design.

GCT9 - Rectangular Top - 1200w x 600d x 420h



Circular Top

Clear Glass Circular Coffee Table

• Standard lead time. • 8mm polished toughened glass. • Silver tubular base.

GCT10 - Circular Top - 500w (dia) x 590h

TV and Computer Tables

MFC: Veneer: Edging: Metalwork: Available in Ash, Autumn Cherry, Beech, Chester Oak, English Walnut, Grey, Grey Nebraska Oak, Laurentii Wenge, Natural Nebraska Oak and White

Available in Ash, Autumn Cherry, Beech, Chester Oak, English Walnut, Grey, Grey, Available in Oak and Walnut (3 Week Lead Time)

Wenge, Black and Plywood Effect - Edging on 25mm White MFC only

MTVU: Available in Silver, Black Graphite, White and Chrome Effect

LUN.: Available in Silver, Black Graphite, White, Chrome Effect and Raw

Available in Blue, Coral, Green, Light Grey, Teal and Yellow (2 Week Lead Time)



Mobile TV Unit

- Standard lead time. 25mm top panel.
- Horizontal wire management tray (accommodates optional power modules).
- Vertical wire management access via removal of leg upright cover plates.
 Compatible with a TV up to 56".
 Maximum TV weight of 50KG.
 Locking castors.
 Universal bracket fixing.

MTVU - 900w x 800d x 1785h





Trapezoidal and Oval Top

- Standard lead time. 18mm top panel. 50mm tubular column.
- 10mm laser cut steel base. Protective glides.

LUNT - Trapezoidal Top - 520w x 425d x 630h

- 600w x 500d x 630h **LUNO** - Oval Top

Mobile Whiteboard Unit

Metalwork:

Available in Silver, Black Graphite and White - Available in Blue, Coral, Green, Light Grey, Teal and Yellow (2 Week Lead Time)



Mobile Portrait Whiteboard Unit

- Standard lead time.
 Mobile drywipe whiteboard.
 Portrait (900w x 1200h) orientation.
 360 degree rotation.
 Magnetic.
 Storage tray.
 2x locking castors.

MWBP - 1000w x 620d x 1850h





Mobile Landscape Whiteboard Unit

- Standard lead time.
 Mobile drywipe whiteboard.
 Landscape (1200w x 900h) orientation.
 Magnetic.
 Storage tray.
 2x locking castors.

MWBL - 1300w x 620d x 1700h

Coffee - Cubeform Coffee - All Others

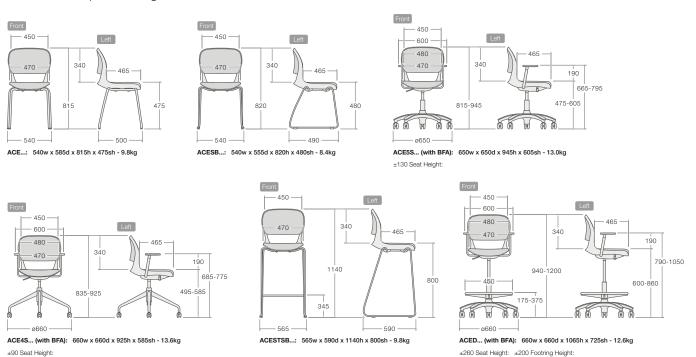
ΤV Laptop Whiteboard

Compatibility Breakdown

Modular Tables Compatibility Breakdown Boardroom, Conus and Peak, page 241-243 Wieland Socket Boxes, page 249 Wireless Charging Unit, page 244 Flex and Capsule, page 247-248 Plaza and Boost, page 247-249 Kaspa and Prime, page 240 Port Hole and Pix, page 245 Power and Data Modules Pluto and Inca, page 246 Escalate, page 243 Black - Compatible Fliptop Rectangular and Semi-circular Fliptop Circular Folding Training Vista Piazza and Tondo Meeting - MT01 Meeting - MT13 Meeting - All Others Bar Coffee - ESC, ELL, EVOP, CCT750L, SCT800 and TCT900

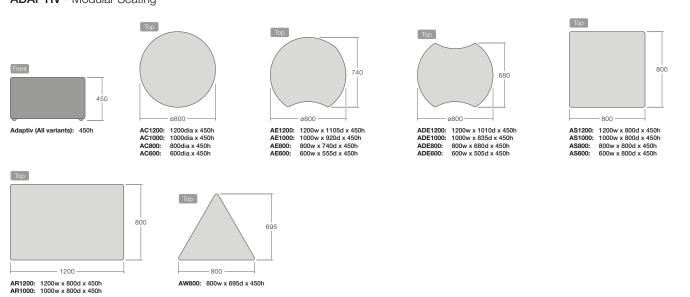


ACE - Multi-Purpose Seating and Stools

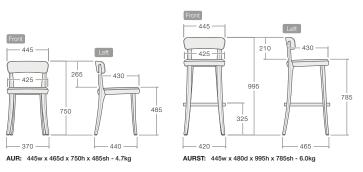


ADAPTIV - Modular Seating

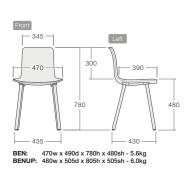
±90 Seat Height:



AURA - Multi-Purpose Seating and Stools

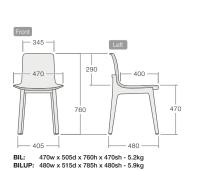


BEN - Multi-Purpose Seating



The dimensions illustrated in this document are not to scale. For accurate dimensions of any Elite product, please contact customer services.

BILL - Multi-Purpose Seating and Stools



345 Left

470 290 400 400

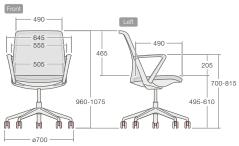
1035 745

BILST: 470 w x 520d x 1035h x 745sh - 6.9kg
BILSTUP: 480 w x 530d x 1060h x 755sh - 7.0kg

1085 10851: 520w x 515d x 1085h x 755sh - 6.7kg
BOBST: 520w x 525d x 1110h x 765sh - 7.4 kg

BOB - Stools

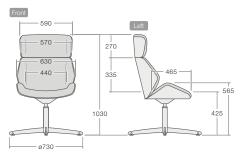
BREEZE - Agile Seating



BRE/... (with BA): 700w x 700d x 1075h x 610sh - 11.2kg

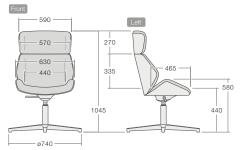


CASCARA - Visitor and Lounge Seating



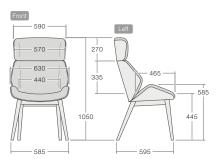
CASHBSW... (WA and WH): CASHBSWFU: CASSW... (WA and WH): CASSWFU:

730w x 730d x 1030h x 425sh - 22.0kg 730w x 730d x 1030h x 425sh - 20.8kg 730w x 730d x 810h x 425sh - 18.4kg 730w x 730d x 810h x 425sh - 17.2kg



CASHB4S... (WA and WH): CASHB4SFU: CAS4S... (WA and WH): CAS4SFU:

740w x 740d x 1045h x 440sh - 21.4kg 740w x 740d x 1045h x 440sh - 20.2kg 740w x 740d x 825h x 440sh - 17.8kg 740w x 740d x 825h x 440sh - 16.6kg

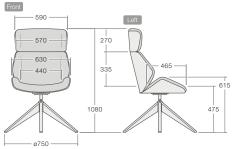


 CASHBWL... (WA and WH):
 630w x 680d x 1050h x 445sh - 22.0kg

 CASHBWLFU:
 630w x 680d x 1050h x 445sh - 20.8kg

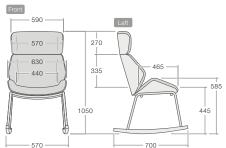
 CASWL... (WA and WH):
 630w x 640d x 830h x 445sh - 18.4kg

 630w x 640d x 830h x 445sh - 17.2kg



CASHBSWWL... (WA and WH): 750w x 750d x 1035h x 475sh - 20.8kg CASHBSWFWLU: CASSWWL... (WA and WH): CASSWFWLU:

750w x 750d x 1035h x 475sh - 19.6kg 750w x 750d x 815h x 475sh - 17.2kg 750w x 750d x 815h x 475sh - 16.0kg

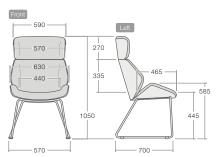


 CASHBRB... (WA and WH):
 630w x 700d x 1050h x 445sh - 21.2kg

 CASHBRBFU:
 630w x 700d x 1050h x 445sh - 20.0kg

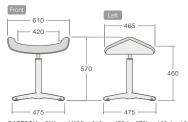
 CASRB... (WA and WH):
 630w x 700d x 830h x 445sh - 17.6kg

 CASRBFU:
 630w x 700d x 830h x 445sh - 16.4kg

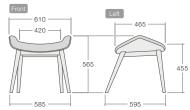


CASHBSB... (WA and WH): CASHBSBFU: CASSB... (WA and WH): CASSBFU:

630w x 700d x 1050h x 445sh - 21.2kg 630w x 700d x 1050h x 445sh - 20.0kg 630w x 700d x 830h x 445sh - 17.6kg 630w x 700d x 830h x 445sh - 16.2kg

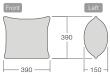


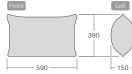
CASFSCH... (WA and WH): 610w x 475d x 570h x 460sh - 10.4kg CASFSCHFU: 610w x 475d x 570h x 460sh - 10.4kg





CUSHIONS - Soft Seating

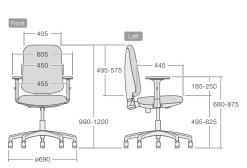




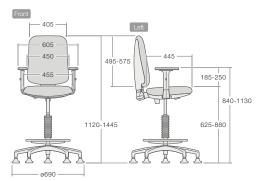
SQC: 390w x 150d x 390h - 0.4kg

REC: 590w x 150d x 390h - 0.6kg

EDEN - Operator Seating

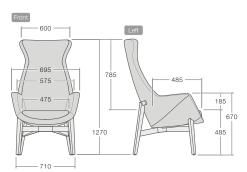


EDE (with 2D): 690w x 690d x 1200h x 625sh - 15.4kg
EDEW (with 2D): 690w x 690d x 1200h x 625sh - 00.0kg
±80 Back Height: ±130 Seat Height: ±65 Arm Height:

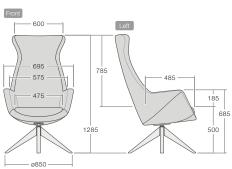


EDED (with 2D): 690w x 690d x 1445h x 880sh - 00.0kg EDEWD (with 2D): 690w x 690d x 1445h x 880sh - 00.0kg ±80 Back Height: ±255 Seat Height: ±65 Arm Height:

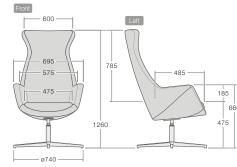
ELIPSA - Visitor and Lounge Seating



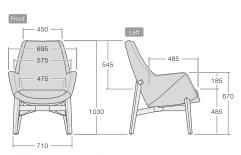
ELIHBWL: 710w x 890d x 1270h x 485sh - 23.2kg



ELIHBSWWL: 850w x 910d x 1285h x 500sh - 23.0kg

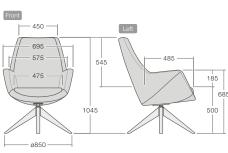


ELIHBSW: 740w x 890d x 1260h x 475sh - 24.2kg

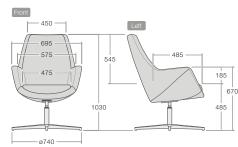


ELIMBWL: 710w x 850d x 1030h x 440sh - 19.4kg

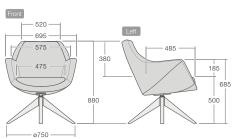
ELILBSWWL: 750w x 850d x 870h x 500sh - 18.4kg

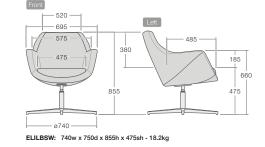


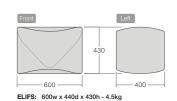
ELIMBSWWL: 750w x 860d x 1045h x 500sh - 19.2 kg



ELIMBSW: 740w x 810d x 1030h x 485sh - 22.0kg

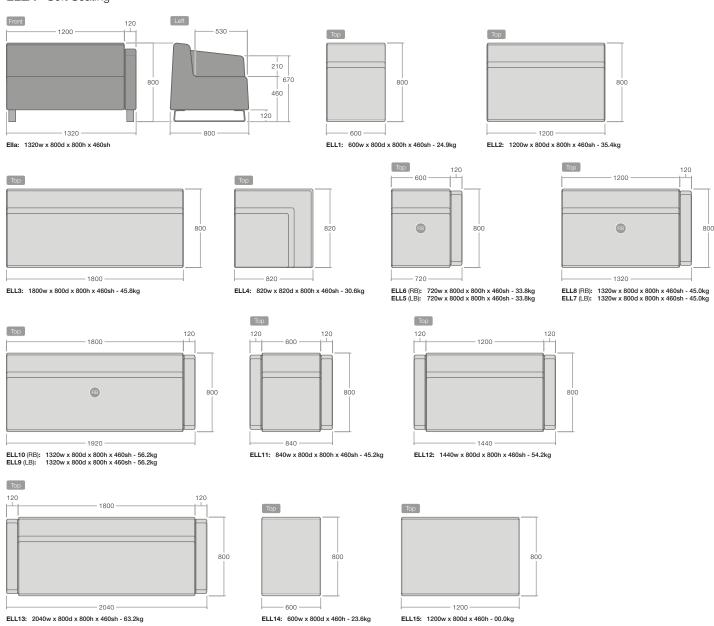




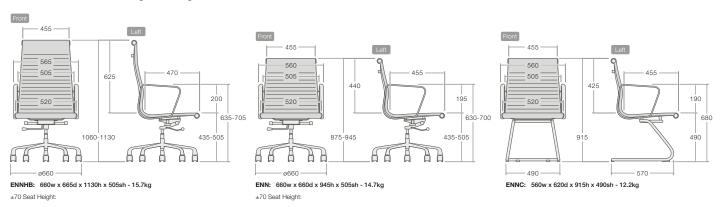


The dimensions illustrated in this document are not to scale. For accurate dimensions of any Elite product, please contact customer services.

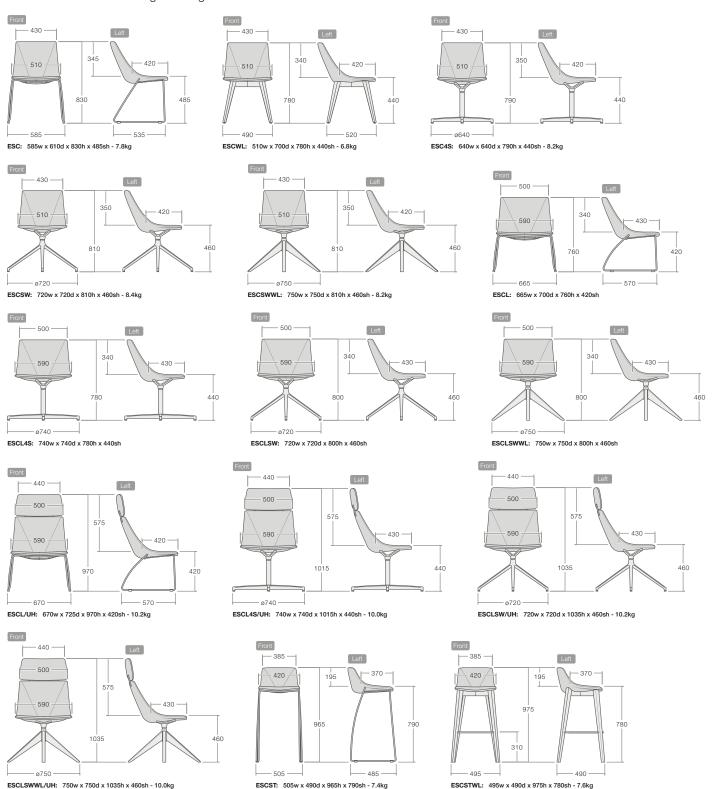
ELLA - Soft Seating




ENNA - Visitor and Lounge Seating




ESCAPE - Visitor and Lounge Seating and Stools



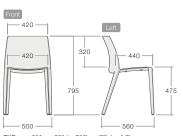
EVO PLUS - Soft Seating

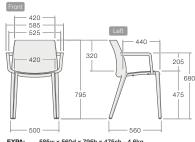


EVO PLUS - Soft Seating



EXPLORER - Multi-Purpose Seating

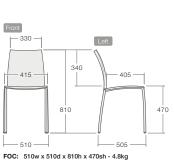


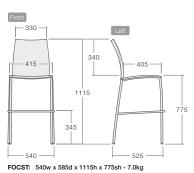


EXP: 500w x 550d x 795h x 475sh - 3.7kg **EXPUS:** 500w x 550d x 795h x 480sh

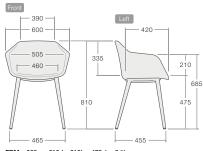
EXPA: 585w x 560d x 795h x 475sh - 4.6kg **EXPAUS:** 585w x 560d x 795h x 480sh

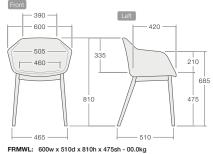
FOCUS - Multi-Purpose Seating and Stools





FORM - Breakout Chair

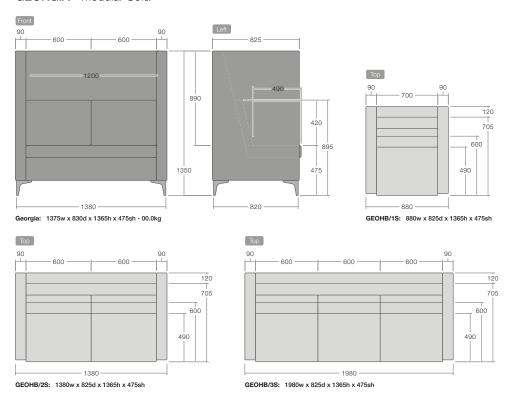




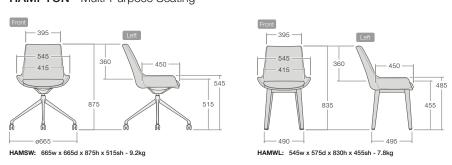
FRM: 600w x 515d x 810h x 475sh - 6.1kg



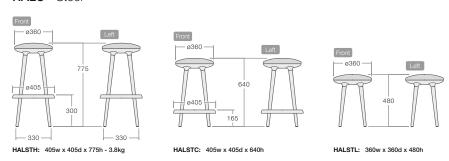
GEORGIA - Modular Sofa



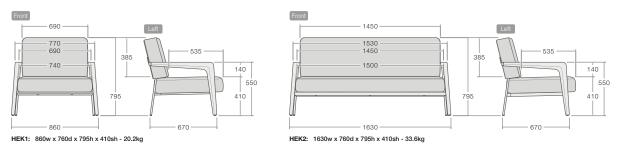
HAMPTON - Multi-Purpose Seating



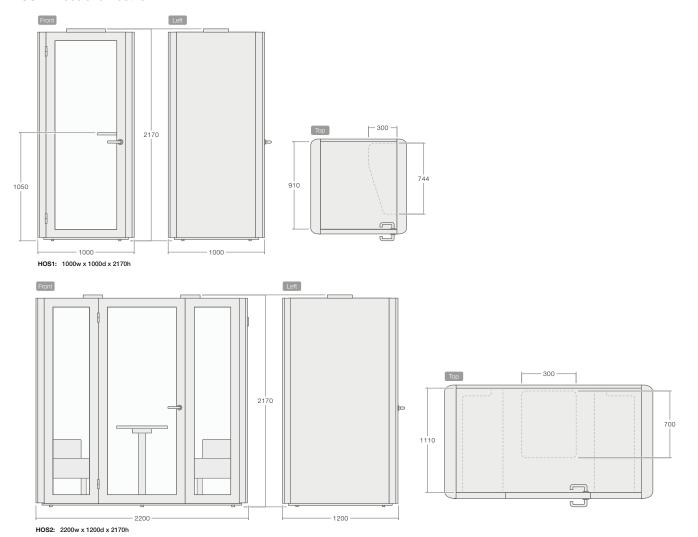
HALO - Stool



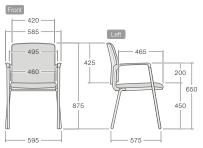
HEKTOR - Soft Seating



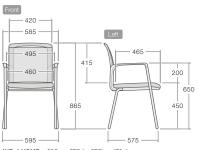
HOST - Pods and Booths



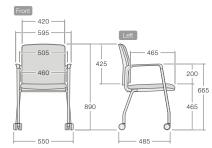
INFINITY - Agile and Meeting Seating



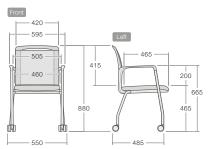
INF...LUSUB: 595w x 575d x 875h x 470sh



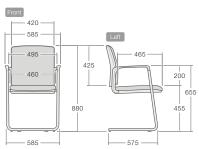
INF...LUSMB: 595w x 575d x 875h x 470sh



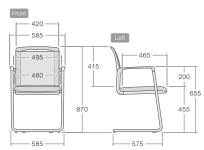
INF...LUSUB/C: 595w x 575d x 890h x 470sh - 9.6kg



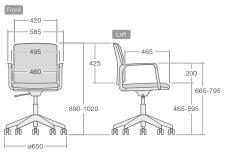
INF...LUSMB/C: 595w x 575d x 885h x 470sh - 8.6kg



INF...CUSUB: 585w x 580d x 880h x 455sh - 9.6kg

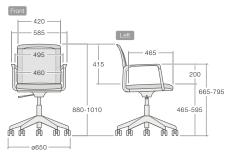


INF...CUSMB: 585w x 575d x 875h x 455sh - 8.6kg



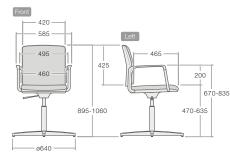
±130 Seat Height:

INF...5SUSUB: 650w x 650d x 1015h x 590sh - 11.2kg



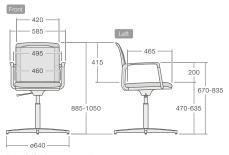
INF...5SUSMB: 650w x 650d x 1020h x 590sh - 10.2kg

±130 Seat Height:



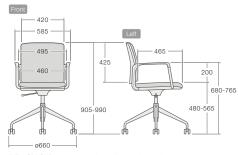
INF...4SUSUB: 640w x 640d x 1060h x 635sh

±165 Seat Height:



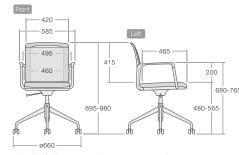
INF...4SUSMB: 640w x 640d x 1050h x 635sh

±165 Seat Height:



INF...4SPUSUB: 660w x 660d x 990h x 565sh - 12.2kg

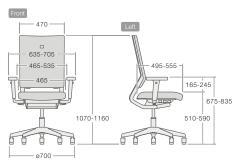
±85 Seat Height:



INF...4SPUSMB: 660w x 660d x 995h x 565sh - 11.2kg

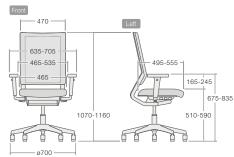
±85 Seat Height:

ISIT LITE - Task Seating



ISITLI (with 4DL): 700w x 700d x 1160h x 590sh - 21.0kg

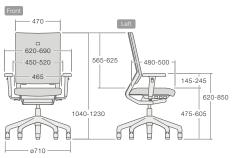
±60 Seat Depth: ±80 Seat Height: ±70 Arm Width: ±80 Arm Height:



ISITML (with 4DL): 700w x 700d x 1160h x 590sh - 20.8kg

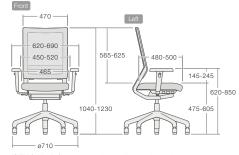
±60 Seat Depth: ±80 Seat Height: ±70 Arm Width: ±80 Arm Height:

ISIT - Task and Meeting Seating



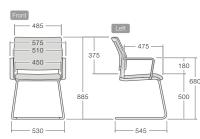
ISIT (with 4D2): 710w x 710d x 1230h x 605sh - 18.6kg

±60 Seat Depth: ±130 Seat Height: ±100 Arm Height: ±60 Back Height: ±70 Arm Width:

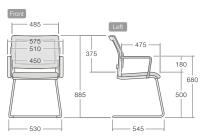


ISITM (with 4D2): 710w x 710d x 1230h x 605sh - 17.5kg

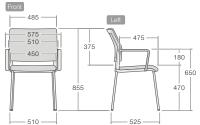
±60 Back Height: ±60 Seat Depth: ±130 Seat Height: ±70 Arm Width: ±100 Arm Height:



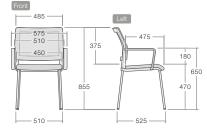
ISITC (with CA): 575w x 595d x 885h x 500sh - 9.0kg



ISITCM (with CA): $575w \times 595d \times 885h \times 500sh - 8.6kg$

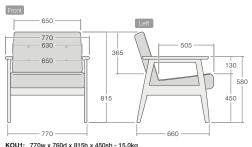


ISITL (with CA): 575w x 580d x 855h x 470sh - 7.8kg

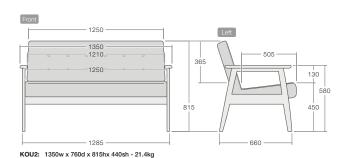


ISITLM (with CA): 575w x 580d x 855h x 470sh - 8.6kg

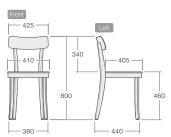
KOUCH - Soft Seating



KOU1: 770w x 760d x 815h x 450sh - 15.0kg

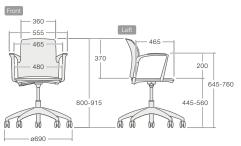


LATTE - Multi-Purpose Seating

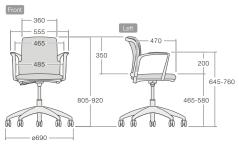


LAT: 425w x 470d x 800h x 460sh - 4.8kg

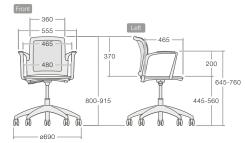
LEOLA - Multi-Purpose Seating



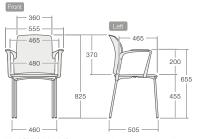
L5...PSPB (with ...LA): 690w x 690d x 915h x 560sh - 4.8kg L5...USPB (with ...LA): 690w x 690d x 915 x 580sh - 4.9kg



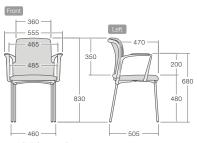
L5...USUB (with ...LA): 690w x 690d x 920h x 580sh - 4.8kg



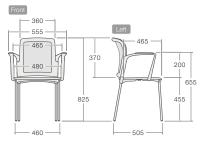
L5...PSMB (with ...LA): 690w x 690d x 915h x 560sh - 8.8kg L5...USMB (with ...LA): 690w x 690d x 915h x 580sh - 9.4kg



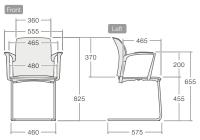
LL...PSPB (with ...LA): 555w x 525d x 825h x 455sh - 4.8kg LL...USPB (with ...LA): 555w x 535d x 825h x 480sh - 4.9kg



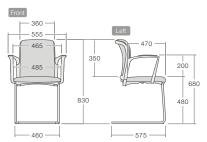
LL...USUB (with ...LA): 555w x 535d x 830h x 480sh - 5.0kg



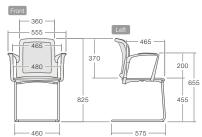
LL...PSPB (with ...LA): 555w x 525d x 825h x 455sh - 3.8kg LL...USPB (with ...LA): 555w x 535d x 825h x 480sh - 3.9kg



LC...PSPB (with ...CA): 555w x 575d x 825h x 455sh - 7.8kg LC...USPB (with ...CA): 555w x 575d x 825h x 480sh - 7.9kg

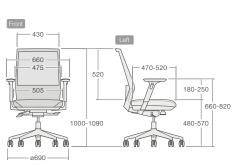


LC...USUB (with ...CA): 555w x 575d x 830h x 480sh - 8.0kg

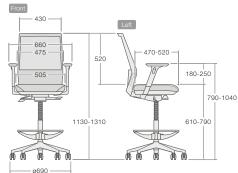


LC...PSPB (with ...CA): 555w x 575d x 825h x 455sh - 6.7kg LC...USPB (with ...CA): 555w x 575d x 825h x 480sh - 6.8kg

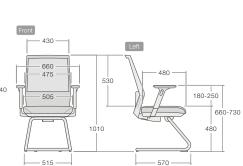
LOOP - Task and Meeting Seating



LOO (with 1D): 690w x 670d x 1090h x 570sh - 18.5kg ±50 Seat Depth: ±90 Seat Height: ±70 Arm Height:

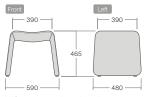


LOOD (with 1D): 670w x 670d x 1320h x 605sh ±50 Seat Depth: ±180 Seat Height: ±70 Arm Height:



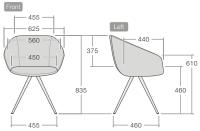
LOOC (with 1D): 660w x 570d x 1010h x 475sh - 15.4kg ±70 Arm Height:

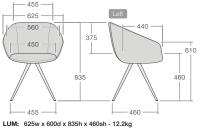
LUCA - Modular Seating



LUC: 590w x 480d x 465h - 6.0kg

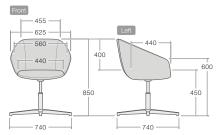
LUMA - Visitor and Lounge Seating



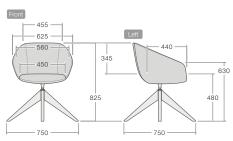


625 -450 -

LUMWL: 620w x 600d x 825h x 455sh - 12.2kg



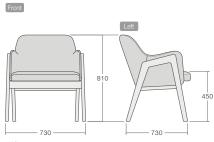
LUM4S: 740w x 740d x 810h x 450sh - 12.0kg



LUMSWWL: 750w x 750d x 825h x 480sh - 11.8kg

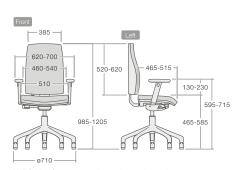


LUSSO - Visitor and Lounge Seating



LUS: 730w x 730d x 810h x 450sh

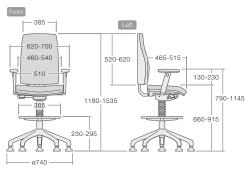
MATCH - Task and Meeting Seating



 MAT (with 2D):
 710w x 710d x 1205h x 585sh - 17.4kg

 ±100 Back Height:
 ±50 Seat Depth:
 ±120 Seat Height:

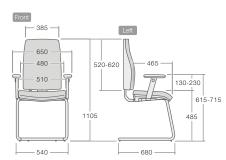
 ±80 Arm Width:
 ±100 Arm Height:



 MATD (with 2D):
 740w x 740d x 1530h x 915sh - 19.6kg

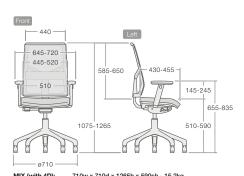
 ±100 Back Height:
 ±50 Seat Depth:
 ±255 Seat Height:

 ±80 Arm Width:
 ±100 Arm Height:
 ±65 Footring Height:

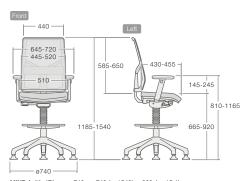


MATC (with 2D): $650w \times 680d \times 1105h \times 485sh - 19.6kg$ ± 100 Back Height: ± 100 Arm Height:

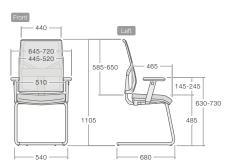
MIX - Task and Meeting Seating



MIX (with 4D): 710 w x 710d x 1265h x 590sh - 15.2kg
MIXW (with 4DW): 710 w x 710d x 1265h x 590sh - 15.2kg
±65 Back Height: ±50 Seat Depth: ±80 Seat Height:
±76 Arm Width: ±100 Arm Height:



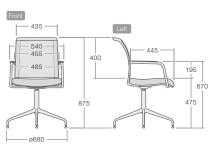
MIXD (with 4D): 740w x 740d x 1540h x 920sh - 15.4kg MIXDW (with 4DW): 740w x 740d x 1540h x 920sh - 15.4kg ±65 Back Height: ±50 Seat Depth: ±25 Seat Height: ±100 Arm Height:



MIXC (with 4D): 540 w x 680d x 1105h x 485sh - 10.4kg MIXCW (with 4DW): 540 w x 680d x 1105h x 485sh - 10.4kg

±65 Back Height: ±75 Arm Width: ±100 Arm Height:

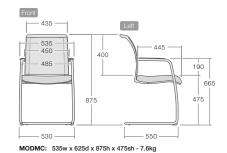
MODA - Meeting Seating



MODMSW: 680w x 680d x 875h x 475sh - 9.8kg

450

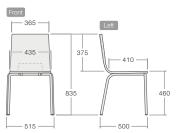
460



190 650 460

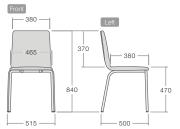
450 Left 440 440 455 460 460 460 460

MULTIPLY - Multi-Purpose Seating and Stools

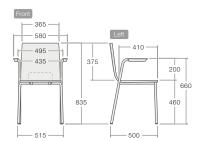


MUL: 515w x 540d x 835h x 460sh - 5.8kg
MULUP: 515w x 540d x 835h x 470sh - 6.4kg
MULO: 515w x 540d x 835h x 470sh - 5.4kg
MULOUP: 515w x 540d x 835h x 470sh - 6.0kg

220w x 80h Open Back Dimensions:

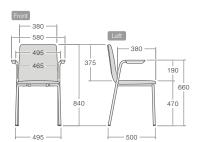


MULFUP: 515w x 540d x 840h x 470sh - 6.6kg

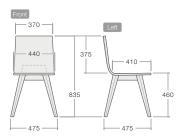


MULA: 580w x 540d x 835h x 460sh - 5.8kg
MULAUP: 580w x 540d x 835h x 470sh - 6.4kg
MULOAUP: 580w x 540d x 835h x 470sh - 5.4kg
MULOAUP: 580w x 540d x 835h x 470sh - 6.0kg

220w x 80h Open Back Dimensions:



MULAFUP: 580w x 540d x 840h x 470sh - 6.6kg



 MULWL:
 475w x 540d x 835h x 460sh - 6.2kg

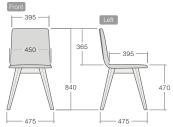
 MULUPWL:
 475w x 540d x 835h x 470sh - 6.6kg

 MULOWL:
 475w x 540d x 835h x 460sh - 5.8kg

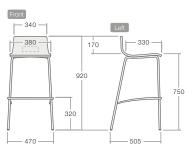
 MULOUPWL:
 475w x 540d x 835h x 470sh - 6.2kg

 MULOUPWL:
 475w x 540d x 835h x 470sh - 6.2kg

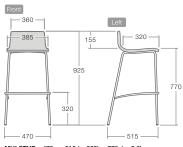
220w x 80h Open Back Dimensions:



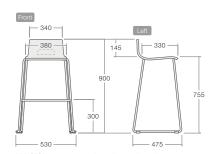
MULFUPWL: 475w x 540d x 840h x 470sh - 7.0kg



190w x 65h Open Back Dimensions:

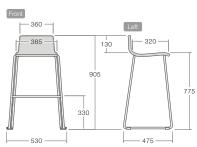


MULSTUP: 470w x 515d x 925h x 770sh - 5.6kg

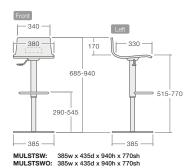


MULSTSB: 530w x 475d x 900h x 755sh - 5.8kg MULSTSBO: 530w x 475d x 900h x 755sh - 5.6kg

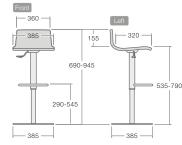
190w x 65h Open Back Dimensions:



MULSTSBUP: 530w x 475d x 905h x 775sh - 6.2kg



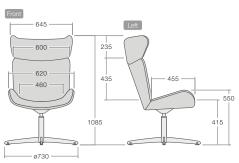
±255 Seat Height: 190w x 65h Open Back Dimensions



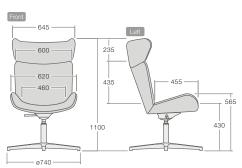
MULSTSWUP: 385w x 445d x 945h x 790sh

±255 Seat Height:

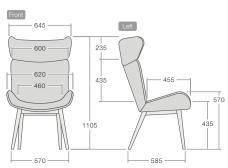
MYLA - Visitor and Lounge Seating



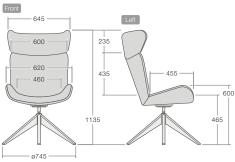
MYLHBSW: 730w x 800d x 1085h x 415sh - 21.0kg MYLSW: 730w x 770d x 850h x 415sh - 17.6kg



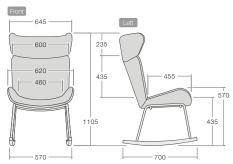
MYLHB4S: 740w x 740d x 1100h x 430sh - 19.2kg MYL4S: 740w x 740d x 865h x 430sh - 15.8kg



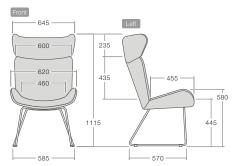
MYLHBWL: 645w x 600d x 1105h x 435sh - 17.8kg MYLWL: 620w x 585d x 870h x 435sh - 14.4kg



MYLHBSWWL: 745w x 800d x 1135h x 465sh - 18.8kg MYLSWWL: 745w x 770d x 900h x 465sh - 15.4kg

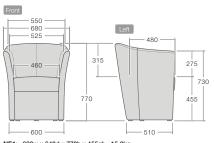


MYLHBRB: 645w x 700d x 1105h x 435sh - 18.6kg MYLRB: 620w x 700d x 870h x 435sh - 15.2kg

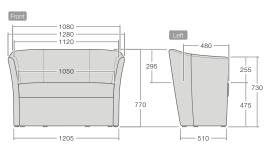


MYLHBSB: 645w x 600d x 1115h x 445sh - 18.2kg MYLSB: 620w x 600d x 880h x 445sh - 14.8kg

NERO - Soft Seating

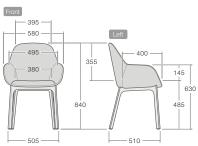


NE1: 680w x 640d x 770h x 455sh - 15.2kg

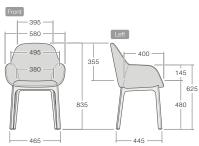


NE2: 1280w x 640d x 770h x 475sh - 26.2kg

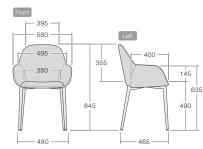
NORDEN - Multi-Purpose Seating



NOR: 580w x 555d x 840h x 480sh - 7.0kg

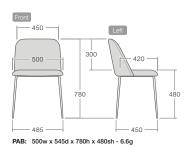


NORWL: 580w x 550d x 835h x 480sh - 7.4kg

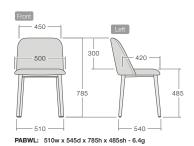


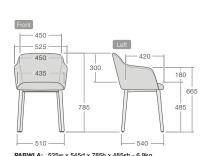
NORML: 580w x 550d x 845h x 490sh - 7.6kg

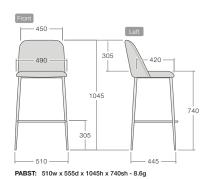
PABLO - Multi-Purpose Seating and Stools

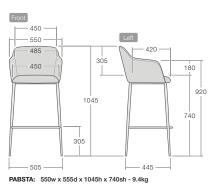


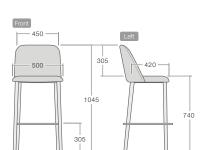
Left - 525 450 300 435 **PABA:** 525w x 545d x 780h x 480sh - 7.1kg

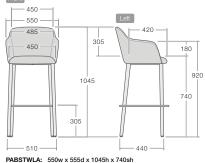


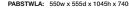






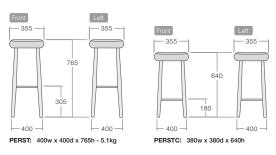








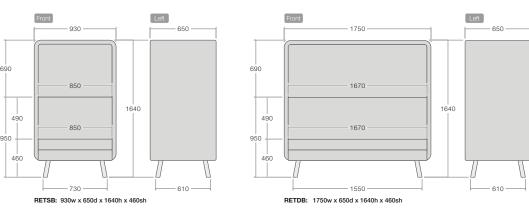
PERCH - Stools

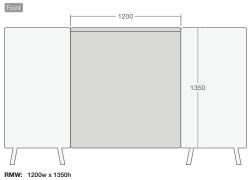


PILL - Modular Seating

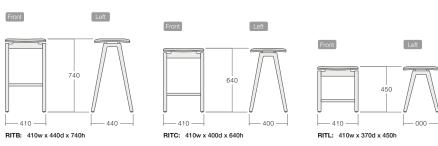


RETREAT - Pods and Booths

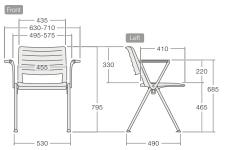




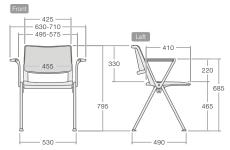
 $\mbox{\bf RITZ}$ - Stools



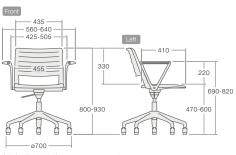
SALTO - Agile and Multi-Purpose Seating



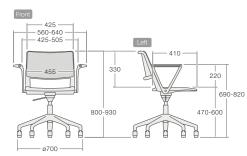
SAL (with PA): 710w x 550d x 795h x 465sh SALUS (with PA): 710w x 550d x 795h x 485sh SALUSUB (with PA): 710w x 550d x 795h x 485sh




SALMB (with PA): 710w x 550d x 795h x 465sh SALMBUS (with PA): 710w x 555d x 795h x 485sh



SALSW (with PBA): SALSWUS (with PBA): SALSWUSUB (with PBA): 700w x 700d x 930h x 600sh 700w x 700d x 930h x 620sh 700w x 700d x 930h x 620sh



SALMBSW (with PBA): 700w x 700d x 930h x 600sh SALMBSWUS (with PBA): 700w x 700d x 930h x 620sh



SALBE... (.../2S and .../1S1T): SALBE... (.../3S and .../2S1T): SALBE... (.../4S, .../3S1T and .../2S2T): SALBE... (.../5S, .../4S1T and .../3S2T):

1020w x 565d x 815h x 485sh 1600w x 565d x 815h x 485sh 2040w x 565d x 815h x 485sh 2550w x 565d x 815h x 485sh SALBEUS... (.../2S and .../1S1T): SALBEUS... (.../3S and .../2S1T): SALBEUS... (.../4S, .../3S1T and .../2S2T): SALBEUS... (.../5S, .../4S1T and .../3S2T): 1020w x 565d x 815h x 505sh 1600w x 565d x 815h x 505sh 2040w x 565d x 815h x 505sh 2550w x 565d x 815h x 505sh

SALBEUSUB... (.../2S and .../1S1T): SALBEUSUB... (.../3S and .../2S1T): SALBEUSUB... (.../4S, .../3S1T and .../2S2T): SALBEUSUB... (.../5S, .../4S1T and .../3S2T):

1020w x 565d x 815h x 505sh 1600w x 565d x 815h x 505sh 2040w x 565d x 815h x 505sh 2550w x 565d x 815h x 505sh

SEGMENT - Modular Seating



Segment (All variants): 450h



SEGA: 410w x 410d x 450h - 7.6kg



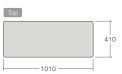
SEGB: 410dia x 450h - 6.4kg



SEGC: 420w x 370d x 450h

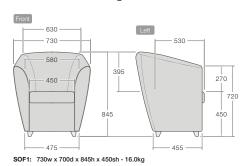


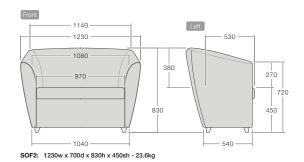
SEGD: 410w x 365d x 450h - 6.4kg



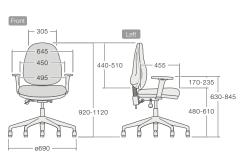
SEGE: 1010w x 1010d x 450h - 14.4kg

SOFIA - Soft Seating

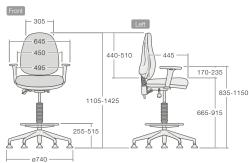




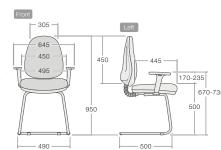
TEAM PLUS - Operator Seating



TEP (with 1D): 690w x 690d x 1165h x 605sh - 10.8kg ±70 Back Height: ±130 Seat Height: ±65 Arm Height:

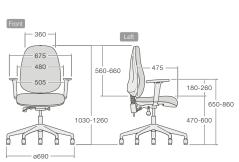


TEPD (with 1D): 740w x 740d x 1420h x 920sh - 12.8kg ±250 Seat Height: ±65 Arm Height:

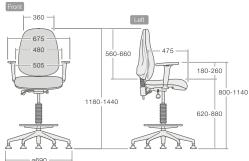


TEPC (with 1D): 645w x 600d x 950h x 500sh - 10.5kg

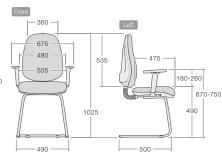
TEAM PLUS GRANDE - Operator Seating



TPG (with 1D): 690w x 690d x 1260h x 600sh - 11.3kg ±100 Back Height: ±130 Seat Height: ±80 Arm Height:

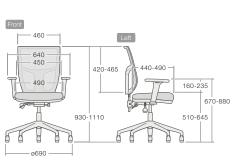


TPGD (with 1D): 690w x 690d x 1440h x 880sh - 16.2kg ±100 Back Height: ±260 Seat Height: ±80 Arm Height:



TPGC (with 1D): 675w x 640d x 1025h x 490sh - 10.3kg ±110 Arm Height

TEAM PLUS MESH - Operator and Meeting Seating

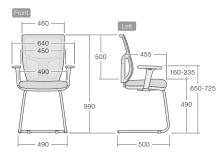


TPM (with 1D): 690w x 690d x 1110h x 645sh - 14.6kg ±45 Back Height: ±135 Seat Height: ±75 Arm Height:

Left 490 160-235 800-1130 1095-1370 640-895

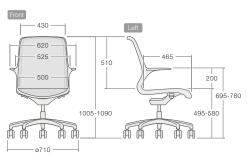
TPMD (with 1D): 690w x 690d x 1370h x 895sh - 12.8kg

±45 Back Height: ±255 Seat Height: ±75 Arm Height:



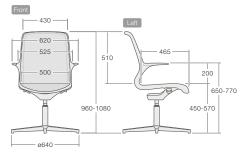
TPMC (with 1D): 640w x 575d x 990h x 490sh - 10.3kg ±75 Arm Height:

TEMPO - Agile Seating



TEM...: 710w x 710d x 1090h x 580sh - 9.0kg TEM.../PB: 710w x 710d x 1090h x 580sh - 9.4kg

±85 Seat Height:

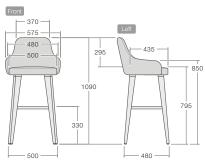


TEM4S...: 640w x 640d x 1080h x 570sh - 9.2kg
TEM4S.../PB: 640w x 640d x 1080h x 570sh - 9.6kg

±120 Seat Height:

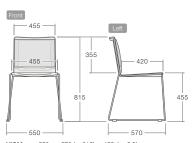


VEGAS - Stools

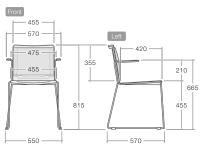


VEGST: 570w x 560d x 1090h x 795sh - 10.6kg

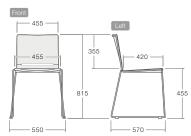
VICE VERSA - Multi-Purpose Seating and Stools



VICM: 550w x 570d x 815h x 455sh - 5.8kg VICMUS: 550w x 570d x 815h x 465sh - 6.6kg

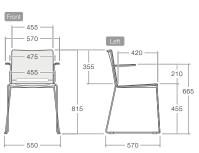


VICMA: 570w x 570d x 815h x 455sh - 7.0kg VICMAUS: 570w x 570d x 815h x 465sh - 7.8kg



VIC: 550w x 570d x 815h x 455sh - 5.7kg VICUS: 550w x 570d x 815h x 465sh - 6.9kg VICUSUB: 550w x 570d x 815h x 465sh - 7.4kg

340w x 30h Open Back Dimensions:

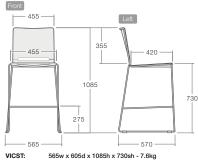


 VICA:
 570w x 570d x 815h x 455sh - 7.0kg

 VICAUS:
 570w x 570d x 815h x 465sh - 8.1kg

 VICAUSUB:
 570w x 570d x 815h x 465sh - 8.6kg

340w x 30h Open Back Dimensions:

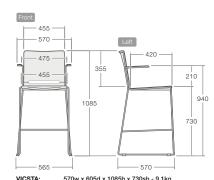


 VICST:
 565w x 605d x 1085h x 730sh - 7.6kg

 VICSTUS:
 565w x 605d x 1085h x 740sh - 8.7kg

 VICSTUSUB:
 565w x 605d x 1085h x 740sh - 9.2kg

340w x 30h Open Back Dimensions:



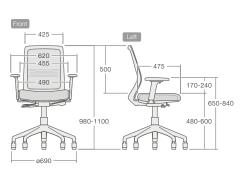
 VICSTA:
 570w x 605d x 1085h x 730sh - 9.1kg

 VICSTAUS:
 570w x 605d x 1085h x 740sh - 10.2kg

 VICSTAUSUB:
 570w x 605d x 1085h x 740sh - 10.7kg

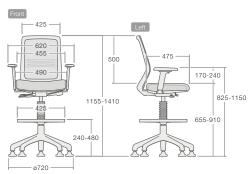
340w x 30h Open Back Dimensions:

VIDA - Task and Meeting Seating

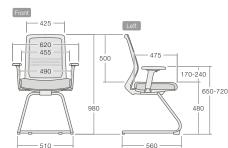


VID (with 1D): 690w x 690d x 1100h x 600sh - 16.6kg

±120 Seat Height: ±70 Arm Height:

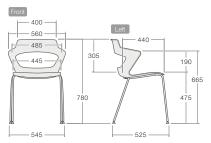


VIDD (with 1D): 720w x 720d x 1410h x 910sh - 18.6kg ±255 Seat Height: ±70 Arm Height: ±240 Footring Height:

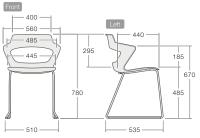


VIDC (with 1D): $620w \times 560d \times 980h \times 480sh - 11.2kg$ ± 70 Arm Height:

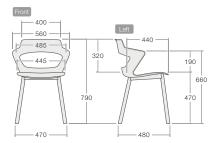
ZEN - Multi-Purpose Seating



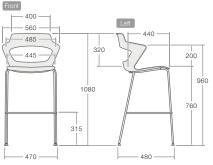
ZEN: 560w x 525d x 780h x 475sh - 4.8kg **ZENUS:** 560w x 525d x 780h x 485sh - 5.6kg



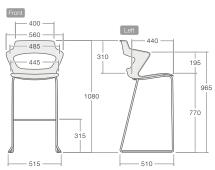
ZENSB: 560w x 555d x 780h x 480sh - 6.6kg **ZENSBUS:** 560w x 555d x 780h x 490sh - 7.4kg



ZENWL: 560w x 510d x 790h x 470sh - 5.0kg **ZENWLUS:** 560w x 510d x 790h x 480sh - 5.8kg



ZENST: 560w x 530d x 1090h x 760sh - 6.8kg **ZENSTUS:** 560w x 530d x 1090h x 770sh - 7.6kg



ZENSTSB: 560w x 520d x 1080h x 770sh - 7.8kg **ZENSTSBUS:** 560w x 520d x 1080h x 780sh - 8.6kg



Terms and Conditions

INTERPRETATION

- In these Conditions, the following definitions apply:
 "Business Day" means a day (other than a Saturday, Sunday or public
 - "Business Day" means a day (other than a Saturday, Sunday or public holiday) when banks in London are open for business;
 "Conditions" means the terms and conditions set out in this
 - "Conditions" means the terms and conditions set out in this document as amended from time to time in accordance with clause 52:

"Contract" means the contract between EOF and the Customer for the sale and purchase of the Goods in accordance with these Conditions;

"Customer" means the person or firm who purchases the Goods from

"EOF" means Elite Office Furniture (UK) Ltd. a company incorporated in England and Wales with company number 03365655; "Force Majeure Event" means has the meaning given in clause 46;

"Force Majeure Event" means has the meaning given in clause 46; "Goods" means the goods (or any part of them) set out in the Order; "Order" means the Customer's order for the Goods, as set out [in the Customer's purchase order form OR overleaf OR in the Customer's written acceptance of the EOF's quotation OR in the Customer's purchase order form, the Customer's written acceptance of EOF's quotation]

"Specials" means any bespoke products manufactured or otherwise supplied by EOF to the Customer's Specification; and "Specification" means any specification for the Goods agreed between the parties in accordance with clause 9.

- In these Conditions:
 - a person includes a natural person, corporate or unincorporated body (whether or not having separate legal personality);
 - 2.2 a reference to a party includes its personal representatives, successors or permitted assigns;
 - 2.3 a reference to a statute or statutory provision is a reference to such statute or provision as amended or re-enacted. A reference to a statute or statutory provision includes any subordinate legislation made under that statute or statutory provision, as amended or re-enacted;
 - 2.4 any phrase introduced by the terms including, include, in particular or any similar expression shall be construed as illustrative and shall not limit the sense of the words preceding those terms; and
 - 2.5 a reference to writing or written includes faxes and e-mails.

BASIS OF THE CONTRACT

- These Conditions apply to the Contract to the exclusion of any other terms that the Customer seeks to impose or incorporate, or which are implied by trade, custom, practice or course of dealing. The Order constitutes an offer by the Customer to purchase the Goods in accordance with these Conditions.
- 4. The Order shall only be deemed to be accepted when EOF issues a written acceptance of the Order, at which point the Contract shall come into existence. The Customer is responsible for ensuring that the terms of the Order and any applicable Specification are complete and accurate. The Customer must communicate any errors to EOF's Customer Services Team within 12 hours (and confirmed in writing within 24 hours) and accepts that failure to do will render them liable for notential abortive costs.
- The Contract constitutes the entire agreement between the parties. The Customer acknowledges that it has not relied on any statement, promise or representation made or given by or on behalf of EOF which is not set out in the Contract.
- 6. Any samples, drawings, descriptive matter, or advertising produced by EOF and any descriptions or illustrations contained in EOF's catalogues, brochures and website are produced for the sole purpose of giving an approximate idea of the Goods described in them. They shall not form part of the Contract or have any contractual force.
- A quotation for the Goods given by EOF shall not constitute an offer.
 A quotation shall only be valid for a period of 30 Business Days from its date of issue.

PRODUCTS

- The Goods are, subject to clause 6, as described in EOF's catalogue as modified by any applicable Specification.
- 9. Requests for Special product(s) must be submitted on the official 'Elite Specials Request Form' which is available via the Elite web site or on request from EO'rs Customer Services Department. When submitted the document will be processed by the Elite Specials team and a decision will be made either to accept or reject the request based on its validity and feasibility. It is EOF's aim to return completed forms within 2 – 3 Business Days.
- 10. To the extent that the Goods are to be manufactured in accordance with a Specification supplied by the Customer, the Customer shall indemnify EOF against all liabilities, costs, expenses, damages and losses (including any direct, indirect or consequential losses, loss of profit, loss of reputation and all interest, penalties and legal and other professional costs and expenses) suffered or incurred by EOF in connection with any claim made against EOF for actual or alleged infringement of a third party's intellectual property rights arising out of or in connection with EOF's use of the Specification. This clause 10 shall survive termination of the Contract.

- EOF reserves the right to discontinue the manufacture or supply of the Goods or amend the specification of the Goods without notice:
 - 11.1 if required by any applicable statutory or regulatory requirements; or
 - 11.2 in accordance with its policy of continuous product development.

CANCELLATIONS AND VARIATIONS

- It is in EOF's sole discretion, having regard to any agreed delivery dates, when to commence manufacture of the Goods. Cancellations must be communicated to EOF in writing. Cancellations received by FOF:
 - 12.1 prior to manufacture may, in EOF's sole discretion, be subject to a 25% administration cost (such cost being a genuine preestimate of the cost of, amongst other things, the rescheduling of production runs):
 - 12.2 following commencement of manufacture will be charged in
 - 12.3 in respect of outsourced Goods (i.e. not manufactured by EOF) shall be subject to a 25% administration cost (such cost being a genuine pre-estimate of EOF cancelling its order with any third party supplier), please note that whilst EOF may, but shall be under no
 - please note that whilst EOF may, but shall be under no obligation so to do, have regard to the stage of production reached when receiving the Customer's notice of cancellation when determining cancellation costs it reserves the right to charge for cancellations in full. Specials shall always be charged in full.
- 13. If the Customer wishes to change anything in the Contract, the request must be made in writing. EOF will inform the Customer whether it is willing to agree to the change and, if so, what will be the impact on the price and delivery date. The Customer must notify EOF in writing within 2 days of receiving EOF's response whether these changes are accepted and if so, the Contract will be deemed to have been varied accordingly. EOF will not proceed with the change until this notice is received. A request to reduce the quantity of Goods ordered will not result in a price reduction unless otherwise agreed in writing by EOF.

DELIVERY

- 14. EOF shall ensure that:
 - 14.1 each delivery of the Goods is accompanied by a delivery note which shows the date of the Order, all relevant Customer and EOF reference numbers, the type and quantity of the Goods (including the code number of the Goods, where applicable), special storage instructions (if any) and, if the Order is being delivered by instalments, the outstanding balance of Goods remaining to be
 - 14.2 if EOF requires the Customer to return any packaging materials to EOF, that fact is clearly stated on the delivery note. The Customer shall make any such packaging materials available for collection at such times as EOF shall reasonably request. Returns of packaging materials shall be at EOF's expense.
- 15. EOF shall deliver the Goods to the location set out in the Order (one address only) or such other location as the parties may agree ("Delivery Location") at any time after EOF notifies the Customer that the Goods are ready. Delivery requests for alternative addresses will be charged at a minimum of £124.00 and must be approved by EOF's Customer Services Team prior to placing the Order. EOF reserves the right to decline any such request.
- 16. Delivery of the Goods shall be completed on the Goods' arrival at the Delivery Location and in the case of ex-works on EOF notifying the Customer that the Goods are ready for collection. All deliveries must be signed for & appropriately dated. Items cannot be signed unchecked, it is the Customer's responsibility to visually check items delivered and investigate items where the packaging is visibly damaged or torn. Deliveries are inclusive of tallboard only where it is the Customer's responsibility to provide free assistance in unloading the vehicle. Once unloaded to the tailboard of the vehicle and handed to the Customer, it is their responsibility from here on. Notification of shortages and/or damages must be made in writing to EOF within 3 days of delivery.
- 17. Any dates quoted for delivery are approximate only, and the time of delivery is not of the essence. EOF shall not be liable for any delay in delivery of the Goods that is caused by a Force Majeure Event or the Customer's failure to provide EOF with adequate delivery instructions or any other instructions that are relevant to the supply of the Goods. EOF deliver on multi-drop vehicles and no guarantee can be made to set timescales. However, if the volume permits a dedicated delivery can be made (subject to additional costs) and an estimated time of delivery can be requested. In such cases EOF will not be liable for financial penalties resulting in late delivery of products.
- 18. EOF shall have no liability for any failure to deliver the Goods to the extent that such failure is caused by a Force Majeure Event or the Customer's failure to provide EOF with adequate delivery instructions or any other instructions that are relevant to the supply of the Goods.

- 19. If the Customer fails to take delivery of the Goods within 3 Business Days of EOF notifying the Customer that the Goods are ready, then, except where such failure or delay is caused by a Force Majeure Event or EOF's failure to comply with its obligations under the Contract:
 - 19.1 delivery of the Goods shall be deemed to have been completed at 9.00 am on the third Business Day after the day on which EOF notified the Customer that the Goods were ready: and
 - 19.2 EOF shall store the Goods until delivery takes place, and charge the Customer for all related costs and expenses (including insurance, storage and redelivery).
- 20. If 10 Business Days after the day on which EOF notified the Customer that the Goods were ready for delivery the Customer has not taken delivery of them, EOF may resell or otherwise dispose of part or all of the Goods and, after deducting reasonable storage and selling costs, account to the Customer for any excess over the price of the Goods paid by the Customer or charge the Customer for any shortfall below the price of the Goods.
- 21. EOF may deliver the Goods by instalments, which shall be invoiced and paid for separately. Each instalment shall constitute a separate Contract. Any delay in delivery or defect in an instalment shall not entitle the Customer to cancel any other instalment.

QUALITY/RETURNS

- EOF warrants that on delivery, and for a period of 5 years from the date of delivery ("Warranty Period"), the Goods shall:
 - conform in all material respects with their description and any applicable Specification;
 - 22.2 be free from material defects in design, material and workmanship; and
 - 22.3 be of satisfactory quality (within the meaning of the Sale of Goods Act 1979); and
 - 22.4 be fit for any purpose held out by EOF.
- 23. Subject to clause 24 if:
 - 23.1 the Customer gives notice in writing to EOF during the Warranty Period within a reasonable time of discovery that some or all of the Goods do not comply with the warranty set out in clause 22;
 - 23.2 EOF is given a reasonable opportunity of examining such Goods; and
 - 23.3 the Customer (if asked to do so by EOF) returns such Goods to EOF's place of business at EOF's cost, EOF shall, at its option, repair or replace the defective Goods, or refund the price of the defective Goods in full.
- EOF shall not be liable for the Goods' failure to comply with the warranty set out in clause 22 in any of the following events:
 - 24.1 the Customer makes any further use of such Goods after giving notice in accordance with clause 22;
 - 24.2 the defect arises because the Customer failed to follow EOF's oral or written instructions as to the storage, commissioning, installation, use and maintenance of the Goods or (if there are none) good trade practice regarding the same;
 - 24.3 the defect arises as a result of EOF following any drawing, design or Specification supplied by the Customer:
 - 24.4 the Customer alters or repairs such Goods without EOF's prior written consent:
 - 24.5 the defect arises as a result of fair wear and tear, wilful damage, negligence, or abnormal storage or working conditions; or
 - 24.6 the Goods differ from their description or, as the case may be, the Specification as a result of changes made to ensure they comply with applicable statutory or regulatory requirements.
- 25. Wood veneers vary in grain and colour, EOF do not book match veneers and work with pre-veneered boards limiting the matching of veneers on adjoining surfaces. EOF will not be liable whatsoever for any variation and shall be under no obligation to accept return of Goods where a variation occurs. Veneer is a natural material and variations on pre-veneered board are inevitable. If the Customer requires book matching on veneers a specialist supplier should be identified and aboointed.
- Except as provided in clauses 22 to 28 (inclusive), EOF shall have no liability to the Customer in respect of the Goods' failure to comply with the warranty set out in clause 22.
- Except as set out in these Conditions, all warranties, conditions and
 other terms implied by statute or common law are, to the fullest
 extent permitted by law, excluded from the Contract.
- These Conditions shall apply to any repaired or replacement Goods supplied by EOF.

Terms and Conditions

TITLE AND RISK

- The risk in the Goods shall pass to the Customer on completion of delivery.
- Title to the Goods shall not pass to the Customer until EOF has received payment in full (in cash or cleared funds) for:
 - 30.1 the Goods; and
 - 30.2 any other goods or services that EOF has supplied to the Customer.
- 31. Until title to the Goods has passed to the Customer, the Customer
 - 31.1 hold the Goods on a fiduciary basis as EOF's bailee;
 - 31.2 store the Goods separately from all other goods held by the Customer so that they remain readily identifiable as EOF's property:
 - 31.3 not remove, deface or obscure any identifying mark or packaging on or relating to the Goods;
 - 31.4 maintain the Goods in satisfactory condition and keep them insured against all risks for their full price from the date of delivery:
 - 31.5 notify EOF immediately if it becomes subject to any of the events listed in clause 43; and
 - 31.6 give EOF such information relating to the Goods as EOF may require from time to time, but the Customer may resell or use the Goods in the ordinary course of its business.
- 32. If before title to the Goods passes to the Customer the Customer becomes subject to any of the events listed in clause 43, or EOF reasonably believes that any such event is about to happen and notifies the Customer accordingly, then, provided that the Goods have not been resold, or irrevocably incorporated into another product, and without limiting any other right or remedy EOF may have, EOF may at any time require the Customer to deliver up the Goods and, if the Customer fails to do so promptly, enter any premises of the Customer or of any third party where the Goods are stored in order to recover them.

FINANCIAL - PRICES

- The price of the Goods shall be the price set out in the Order, or, if no price is quoted, the price set out in EOF's published price list in force as at the date of delivery.
- 34. EOF may, by giving notice to the Customer at any time before delivery, increase the price of the Goods to reflect any increase in the cost of the Goods that is due to:
 - 34.1 any factor beyond EOF's reasonable control (including foreign exchange fluctuations, increases in taxes and duties, and increases in labour, materials and other manufacturing costs);
 - 34.2 any request by the Customer to change the delivery date(s), quantities or types of Goods ordered, or the Specification; or
 - 34.3 any delay caused by any instructions of the Customer or failure of the Customer to give EOF adequate or accurate information or instructions.
- The price of the Goods is inclusive of the costs and charges of packaging. (Export product will be subject to additional charges, please contact the Elite Customer Services for prices).
- 36. The price of the Goods is exclusive of amounts in respect of value added tax ("VAT"). The Customer shall, on receipt of a valid VAT invoice from EOF, pay to EOF such additional amounts in respect of VAT as are chargeable on the supply of the Goods.

FINANCIAL - PAYMENT

- EOF requires 2 bank references for new account applications and reserves the right to change its financial requirements as and when it deems it appropriate.
- EOF may invoice the Customer for the Goods on or at any time after the completion of delivery.
- The Customer shall pay the invoice in full and in cleared funds by the end of the month following the month the invoice was dated. Time of payment is of the essence.
- 40. If the Customer fails to make any payment due to EOF under the Contract by the due date for payment ("due date"), then the Customer shall pay interest on the overdue amount at the rate of 2.5% per annum above [HSBC]'s base rate from time to time. Such interest shall accrue on a daily basis from the due date until the date of actual payment of the overdue amount, whether before or after judgment. The Customer shall pay the interest together with the overdue amount. EOF reserves the right to charge interest on any overdue payment in accordance with the Late Payment of Commercial Debts (Interest) Act 1998. The Customer shall be liable for all reasonable costs (including legal and court costs) associated with the collection of overdue accounts.

41. The Customer shall pay all amounts due under the Contract in full without any deduction or withholding except as required by law and the Customer shall not be entitled to assert any credit, set-off or counterclaim against EOF in order to justify withholding payment of any such amount in whole or in part. EOF may at any time, without limiting any other rights or remedies it may have, set off any amount owing to it by the Customer against any amount payable by EOF to the Customer.

CUSTOMER'S INSOLVENCY OR INCAPACITY

- 42. If the Customer becomes subject to any of the events listed in clause 43, or EOF reasonably believes that the Customer is about to become subject to any of them and notifies the Customer accordingly, then, without limiting any other right or remedy available to EOF, EOF may cancel or suspend all further deliveries under the Contract or under any other contract between the Customer and EOF without incurring any liability to the Customer, and all outstanding sums in respect of Goods delivered to the Customer shall become immediately due.
- 43. For the purposes of clause 42, the relevant events are:
 - 43.1 the Customer suspends, or threatens to suspend, payment of its debts, or is unable to pay its debts as they fall due or admits inability to pay its debts, or (being a company) is deemed unable to pay its debts within the meaning of section 123 of the Insolvency Act 1986, or (being an individual) is deemed either unable to pay its debts or as having no reasonable prospect of so doing, in either case, within the meaning of section 268 of the Insolvency Act 1986, or (being a partnership) has any partner to whom any of the foregoing apply:
 - 43.2 the Customer commences negotiations with all or any class of its creditors with a view to rescheduling any of its debts, or makes a proposal for or enters into any compromise or arrangement with its creditors other than (where the Customer is a company) where these events take place for the sole purpose of a scheme for a solvent amalgamation of the Customer with one or more other companies or the solvent reconstruction of the Customer:
 - 43.3 (being a company) a petition is filed, a notice is given, a resolution is passed, or an order is made, for or in connection with the winding up of the Customer, other than for the sole purpose of a scheme for a solvent amalgamation of the Customer with one or more other companies or the solvent reconstruction of the Customer:
 - 43.4 (being an individual) the Customer is the subject of a bankruptcy petition or order;
 - 43.5 a creditor or encumbrancer of the Customer attaches or takes possession of, or a distress, execution, sequestration or other such process is levied or enforced on or sued against, the whole or any part of its assets and such attachment or process is not discharged within 14 days;
 - 43.6 (being a company) an application is made to court, or an order is made, for the appointment of an administrator or if a notice of intention to appoint an administrator is given or if an administrator is appointed over the Customer;
 - 43.7 (being a company) a floating charge holder over the Customer's assets has become entitled to appoint or has appointed an administrative receiver;
 - 43.8 a person becomes entitled to appoint a receiver over the Customer's assets or a receiver is appointed over the Customer's assets;
 - 43.9 any event occurs, or proceeding is taken, with respect to the Customer in any jurisdiction to which it is subject that has an effect equivalent or similar to any of the events mentioned in clause 43.1 to clause 43.8 (inclusive);
 - 43.10 the Customer suspends, threatens to suspends, ceases or threatens to cease to carry on all or substantially the whole of its business:
 - 43.11 the Customer's financial position deteriorates to such an extent that in EOF's opinion the Customer's capability to adequately fulfil its obligations under the Contract has been placed in jeopardy; and
 - 43.12 (being an individual) the Customer dies or, by reason of illness or incapacity (whether mental or physical), is incapable of managing his or her own affairs or becomes a patient under any mental health legislation.
 - 43.13 Termination of the Contract, however arising, shall not affect any of the parties' rights and remedies that have accrued as at termination. Clauses which expressly or by implication survive termination of the Contract shall continue in full force and effect.

LIMITATION OF LIABILITY

- 44. Nothing in these Conditions shall limit or exclude EOF's liability for:
 - 44.1 death or personal injury caused by its negligence, or the negligence of its employees, agents or subcontractors (as applicable):
 - 44.2 fraud or fraudulent misrepresentation;

- 44.3 breach of the terms implied by section 12 of the Sale of Goods Act 1979:
- 44.4 defective products under the Consumer Protection Act 1987;
- 44.5 any matter in respect of which it would be unlawful for the EOF to exclude or restrict liability.
- 45. Subject to clause 44:
 - 45.1 EOF shall under no circumstances whatever be liable to the Customer, whether in contract, tort (including negligence), breach of statutory duty, or otherwise, for any loss of profit, or any indirect or consequential loss arising under or in connection with the Contract; and
 - 45.2 EOF's total liability to the Customer in respect of all other losses arising under or in connection with the Contract, whether in contract, tort (including negligence), breach of statutory duty, or otherwise, shall in no circumstances exceed the price of the Goods.

FORCE MAJEURE

46. EOF shall not be liable for any failure or delay in performing its obligations under the Contract to the extent that such failure or delay is caused by a Force Majeure Event. A Force Majeure Event means any event beyond a party's reasonable control, which by its nature could not have been foreseen, or, if it could have been foreseen, was unavoidable, including strikes, lock-outs or other industrial disputes (whether involving its own workforce or a third party's), failure of energy sources or transport network, acts of God, war, terrorism, riot, civil commotion, interference by civil or military authorities, national or international calamity, armed conflict, malicious damage, breakdown of plant or machinery, nuclear, chemical or biological contamination, sonic boom, explosions, collapse of building structures, fires, floods, storms, earthquakes, loss at sea, epidemics or similar events, natural disasters or extreme adverse weather conditions, or default of suppliers or subcontractors. If the event of force majeure continues for a continuous period in excess of 43 months, the Customer shall be entitled to give notice in writing to EOF to terminate the Contract.

GENERAL

- EOF may at any time assign, transfer, charge, subcontract or deal in any other manner with all or any of its rights or obligations under the Contract.
- The Customer may not assign, transfer, charge, subcontract or deal in any other manner with all or any of its rights or obligations under the Contract without EOF's prior written consent.
- 49. Any notice or other communication given to a party under or in connection with the Contract shall be in writing, addressed to that party at its registered office (if it is a company) or its principal place of business (in any other case) or such other address as that party may have specified to the other party in writing in accordance with this clause, and shall be delivered personally, sent by pre-paid first class post, recorded delivery, commercial courier, fax or e-mail.
- 50. A notice or other communication shall be deemed to have been received: if delivered personally, when left at the address referred to in clause 49; if sent by pre-paid first class post or recorded delivery, at 9.00 am on the second Business Day after posting; if delivered by commercial courier, on the date and at the time that the courier's delivery receipt is signed; or, if sent by fax or e-mail, one Business Day after transmission.
- The provisions of clauses 49 and 50 shall not apply to the service of any proceedings or other documents in any legal action.
- 52. If any court or competent authority finds that any provision of the Contract (or part of any provision) is invalid, illegal or unenforceable, that provision or part-provision shall, to the extent required, be deemed to be deleted, and the validity and enforceability of the other provisions of the Contract shall not be affected.
- 53. If any invalid, unenforceable or illegal provision of the Contract would be valid, enforceable and legal if some part of it were deleted, the provision shall apply with the minimum modification necessary to make it legal, valid and enforceable.
- 54. A waiver of any right or remedy under the Contract is only effective if given in writing and shall not be deemed a waiver of any subsequent breach or default. No failure or delay by a party to exercise any right or remedy provided under the Contract or by law shall constitute a waiver of that or any other right or remedy, nor shall it preclude or restrict the further exercise of that or any other right or remedy. No single or partial exercise of such right or remedy shall preclude or restrict the further exercise of that or any other right or remedy.
- A person who is not a party to the Contract shall not have any rights under or in connection with it.
- Except as set out in these Conditions, any variation to the Contract, including the introduction of any additional terms and conditions, shall only be binding when agreed in writing and signed by EOF.
- 57. The Contract, and any dispute or claim arising out of or in connection with it or its subject matter or formation (including non-contractual disputes or claims), shall be governed by, and construed in accordance with, English law, and the parties irrevocably submit to the exclusive jurisdiction of the courts of England and Wales.

Notes

Notes

ELITE OFFICE FURNITURE UK LIMITED

Goole Office, Showroom & Factory

Elite Road Goole East Yorkshire DN14 8BF United Kingdom

Tel. +44 (0)1405 746000

Email. sales@elite-furniture.co.uk www.elite-furniture.co.uk

London Office and Showroom

81-87 St John Street Clerkenwell London EC1M 4NQ United Kingdom

Tel. +44 (0)20 7490 4909

Email. londonshowroom@elite-furniture.co.uk