

Before Assembly Please Read This

Leaflet

Range

Style

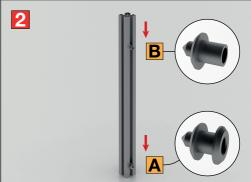
	www.eiite-iurniture.co.uk
L	Help line 01405 746000

Dividing Screens	
Desk High/Floor Standing	
1 Person Assembly	

Tools Required

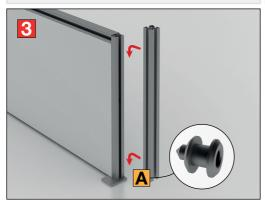


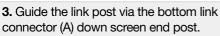


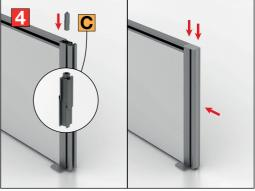


- 1. Remove the top cap & the infill extrusion from the screen & the link post.
- 2. Position the bottom link connector (A) near the base of the link post & secure.

Place the top stop nut (B) 70mm down from the top of the link post & secure.







4. Secure the top link (C) ensuring that the screen or link post are aligned.

Finally replace the top caps & vertical infill extrusions to any exposed ends.